


### **Bedroom.**















New Zealand

CUSTOM Options **QUALITY** Guarantee

# Designed for a relaxing bedroom space.

Coastwood Furniture was established in 1997 by the Hill family in Greymouth, West Coast of New Zealand, solely as a chair manufacturer of only two designs.

Our furniture is carefully crafted with high quality materials and skilled labour. Locally-grown timbers such as Radiata Pine are sustainably sourced from local plantations and crafted into beautiful solid wood furniture in our factory in Greymouth. Being New Zealand made means we can provide colour, handle, and fabric options on all our ranges.

Knots, slight cracking, blemishes, small dents and minor colour variations are inherent characteristics of wood products. These irregularities do not impact the structural integrity of our products, and are not considered defects. Minor variations should be expected, and are part of the natural character and allure of wood products.

Our priority is to provide professional advice by our competent sales team, coupled with premium customer service. Experience and expertise is essential to provide a service that is prompt, efficient and courteous; a service that attracts and retains delighted customers.

#### **Contact** us

www.coastwoodfurniture.co.nz info@coastwoodfurniture.co.nz 0800 369 963

72 Arney Street Greymouth

#### Visit our blog







#### **Customer** Care

Making it easy through superior customer service.



#### **Style & Options**

Our aim is to make what you want. Your choice of style, colour, fabric, and handle.

#### NZ Made

Owned, operated, and made by New Zealanders since 1997.



#### **25 Year Guarantee**

Buy with confidence. We stand behind our NZ made products with a 25 year guarantee.



#### Karamea Bedroom

2 Drawer Bedside Table Queen Bed with Padded Headboard 6 Drawer Lowboy 5 Drawer Tallboy




Light Oak with handle cutouts

# Pine colour options.


Our Radiata Pine timber is sourced from sustainable FSC certified local forests. Consistent rainfall, sufficient sunlight, and the cool climatic conditions of the West Coast region are the reasons why quality Pine flourishes here.



Rosewood




Dark Oak



**Eclipse** 

# Ash colour options.

American White Ash is a porous hardwood that is dense and hard-wearing. It grows across the entire Appalachian area of the United States. American White Ash has a well-defined grain which shows up beautifully with any of our stains.



Warm Brown Ash

We use NZ Pine Plywood and Engineered wood for some components. Find out more on our website here:



Dark Ash

We make every effort to ensure that the colours represented in this brochure closely match the actual finish of our furniture through photographs and rendered images. However, due to variations in lighting, rendering software and computer monitor settings, the colours you see in this brochure may not be an exact match to the true colours of the furniture.

To ensure you are satisfied with your choice, we recommend ordering free timber samples through our website or visiting you local Coastwood stockist to view the furniture in-person.



Scan to order free samples!

# Handle options.





2525PW



CC20



8223BN





3520BL




3076SC



View our full range of handles online. You also have the option to supply your own handles.







M208





1200AB









Wooden Knob 1925PW

1907PW



# **Fabric options.**

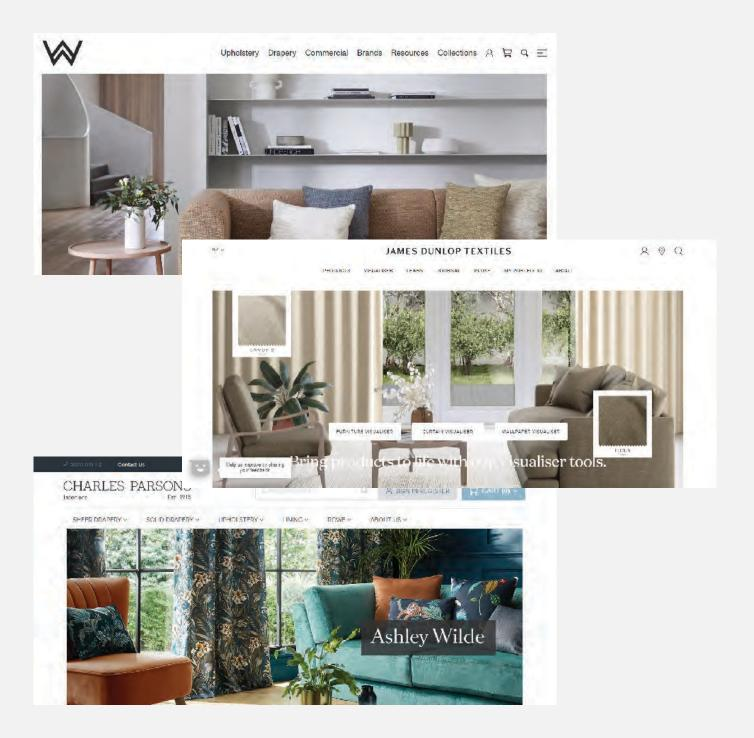
### JAMES DUNLOP WARWICK

Homewares

#### CHARLES PARSONS Est. 1915

TEXTILES

Choose from our selection of popular fabrics, or select your upholstery fabric from an extensive range of options. We source fabric from three of New Zealand's largest fabric providers: Charles Parsons, Warwick, or James Dunlop.



View our fabrics options online. Choose from any of Charles Parsons, Warwick, or James Dunlop fabric!



### Adventure.





Charcoal Paint | 8223BN



Light Rimu | 2525PW



Dark Oak | 3446SC



Mid Grey Paint | 1164SN



Greywash | 1164SN



Aged White Paint | 1200AB



Light Oak | 3446SC



Adventure 470w x 450d x 630h



Explore your options. View the Adventure in our full range of colour finishes and handle options online.



4 Drawer 935w x 45 Also availab Finish: White Handle: 8223



Metal drawer runners as standard.

Adventure Low Footend Bed Headend: 1070h | Footend: 430h

Adventure 1 Drawer Bedside

**Adventure 2 Drawer Desk** 

**Adventure Chair with Back** 

470w x 450d x 630h

850w x 480d x 750h

Seat height 460h



Adventure 4 Drawer Slimboy 714w x 450d x 1005h Finish: White Paint Handle: 8223BN



Adventure 5 Drawer Lingerie Chest 523w x 450d x 1180h Finish: White Paint Handle: 8223BN

View detailed product dimensions online.



Adventure 6 Drawer Lowboy 1312w x 450d x 835h Finish: White Paint Handle: 8223BN



Adventure 5 Drawer Tallboy 935w x 450d x 1005h Finish: White Paint Handle: 8223BN



White Paint with 8223BN handles.








White Paint with 3446SC handles.










Adventure Toy/Blanket Box 850w x 450d x 470h

Finish: White Paint

PA

Adventure Stool 460h Finish: White Paint





Adventure Headboard 1070h Finish: White Paint

#### Adventure Low Footend Bed

Available in sizes Single to Super King Headend 1070h | Low Footend 430h Finish: White Paint






#### Adventure Low Footend Bed with Headend shelf

Available in sizes Single and King Single with low or high footend. Headend: 1105h | Footend: 430h Finish: White Paint

#### Adventure High Footend Bed

Available in sizes Single to Super King Headend 1070h | High Footend 750h Finish: White Paint



### **Underbed Storage Drawer & Trundler.**



Concealed cut out handle

#### Large Size Underbed Drawer 1450w x 620d x 245h Fits on the side or at the foot end of a Queen, King or Super king.



**Small Size Underbed** 840w x 620d x 245h Fits on the side or at the foot end of a single or king single bed.



Trundler Available in sizes Single and King Single Finish: White Paint





### **Ambrose + Hudson.**



Whitewash with 1164SN handles.




View the Ambrose in our full range of colour finishes and handle options online.



Metal drawer runners as standard.



3 Drawer Bedside 525w x 470d x 620h Finish: Whitewash Handle: 1164SN



**5** Drawer Tallboy 935w x 470d x 995h Finish: Whitewash Handle: 1164SN



525w x 470d x 1165h Finish: Whitewash Handle: 1164SN




7 Drawer Tallboy 935w x 470d x 1165h Finish: Whitewash Handle: 1164SN



6 Drawer Lowboy 1315w x 470d x 825h Finish: Whitewash Handle: 1164SN



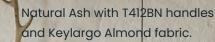
6 Drawer Dresser & Mirror 1315d x 470d x 1865h Finish: Whitewash Handle: 1164SN



Headboard 1130h Available in sizes Single to Super King Finish: Whitewash



High Footend Bed Headend: 1130h | Footend: 760h Available in sizes Single to Super King Finish: Whitewash





Andes.

Available in Radiata Pine or American Ash timber.



Double extension drawer runners as standard.



View the full Andes collection online.

Andes 5 Drawer Tallboy 950w x 450d x 1150h Finish: Natural Ash Handle: T412BN

Andes 2 Drawer Bedside 570w x 450d x 639h Finish: Natural Ash Handle: T412BN







Andes 6 Drawer Dresser & MIrror 1300w x 450d x 1767h Finish: Natural Ash Handle: T412BN





Andes 6 Drawer Wide Lowboy 1832w x 450d x 832h Finish: Dark Ash Handle: BR\$4042



Andes 6 Drawer Lowboy 1300w x 450d x 832h Finish: Dark Ash Handle: BRS4042





Andes Padded Headboard Height: 1160mm Available in sizes Single to Super King Finish: Dark Ash Fabric: Oslo Bone



#### Explore your options.



View the Andorra collection in our full range of colour finishes and handle options online.

www.coastwoodfurniture.co.nz



Aged White | 3007SC



Dark Oak | 1907PW



Greywash | 3076SC



Light Oak | 2525AB



Light Rimu | 1164SN



Maple | 3446BL

Mid Grey Paint | 1925PW

111





Charcoal Paint with 1925PW handles.

#### Andorra 3 Drawer Bedside

471w x 420d x 600h

-





View detailed product dimensions online.





Andorra 4 Drawer Tallboy 880w x 420d x 900h Finish: Charcoal Paint Handle: 1925PW



Andorra 8 Drawer Dresser & Mirror 1260w x 420d x 1760h Finish: Charcoal Paint Handle: 1925PW



Andorra Low Footend Bed Headend: 1070h | Footend: 430h Available in sizes Single to Super King Finish: Charcoal Paint





Andorra 8 Drawer Lowboy 1260w x 420d x 850h Finish: Charcoal Paint Handle: 1925PW



Andorra Headboard Height: 1070h Available in sizes Single to Super King Finish: Charcoal Paint



Andorra 5 Drawer Lingerie Chest 471w x 420d x 1090h Finish: Charcoal Paint Handle: 1925PW

## **Bedroom Chairs.**

Camille Chair - choose your colour and fabric.





Korver Chair - 830W x 740D x 1070H



Chinoiserie



Hampton Stripe





#### WIngback Chair - 820W x 880D x 1070H



Grey Velvet



Charcoal



Calico



Navy Velvet





Different options available. Scan to view more.






**Coaster Low Footend Bed** Headend: 800h | Foot End 390h Available in sizes Single to Super King Finish: Light Oak





**Coaster Headboard** Height: 800mm Available in sizes Single to Super King Finish: Light Oak



Delta Panelled High Footend Bed Headend 1000h | Footend: 700h Available in sizes Single to Super King Finish: Dark Oak Delta Slatted High Footend Bed Headend 1000h | Footend: 700h Available in sizes Single to Super King Finish: Maple

NUMBER OF STREET





as standard.



View detailed product dimensions and our full range of colour finishes and handle options online.



Hilton 3 Drawer Bedside 470w x 450d x 630h Finish: Maple Handle: 3446SC



Light Oak with 3190SC

handles.

Hilton 6 Drawer Lowboy 1312w x 450d x 834h Finish: Maple Handle: 3446SC



Hilton 5 Drawer Lingerie Chest 523w x 450d x 1180h Finish: Maple Handle: 3446SC



Hilton 6 Drawer Dresser & Mirror 1312w x 450d x 1760h Finish: Maple Handle: 3446SC



**Hilton 1 Drawer Bedside** 

470w x 450d x 630h

Finish: Maple

Handle: 3446SC

Hilton 7 Drawer Tallboy 930w x 450d x 1180h Finish: Maple Handle: 3446SC





Hilton Panelled Headboard Headboard 1070h Available in sizes Single to Super King Finish: Maple

#### Hilton Low Foot Bed Headboard 1070h | Footend 430h Available in sizes Single to Super King Finish: Maple



Hugo Panelled High Footend bed Headend 1000h | Footend: 700h Available in sizes Single to Super King Finish: Maple



Hugo Slatted High Footend bed Headend 1000h | Footend: 700h Available in sizes Single to Super King Finish: Dark Oak











Available in Radiata Pine or American Ash timber.



Double extension drawer runners as standard.



Ivydale Wide I Drawer Bedside 530w x 365d x 600h Finish: Natural Ash Handle: 1164SN



Ivydale Wide 2 Drawer Bedside 530w x 365d x 600h Finish: Natural Ash Handle: 1164SN



Ivydale Wide 3 Drawer Bedside 530w x 365d x 600h Finish: Natural Ash Handle: 1164SN



Ivydale Small 1 Drawer Bedside 400w x 365d x 600h Finish: Natural Ash Handle: 1164SN



-

-

Ivydale Small 2 Drawer Bedside 400w x 365d x 600h Finish: Natural Ash Handle: 1164SN





Ivydale 6 Drawer Lowboy 1313w x 450d x 835h Finish: Natural Ash Handle: 1164SN



Ivydale 5 Drawer Lingerie Chest 523w x 450d x 1175h Finish: Natural Ash Handle: 1164SN



Ivydale 4 Drawer Slimboy 710w x 450d x 1005h Finish: Natural Ash Handle: 1164SN



Ivydale 5 Drawer Tallboy 932w x 450d x 1005h Finish: Natural Ash Handle: 1164SN



Ivydale 6 Drawer Dresser & Mirror 1313w x 450d x 1759h Finish: Coffee Ash Handle: CC20



Ivydale 7 Drawer Tallboy 932w x 450d x 1175h Finish: Natural Ash Handle: 1164SN



Ivydale Slatted Headboard 1120h Available in sizes Single to Super King Finish: Natural Ash



Ivydale Panelled Headboard 1120h Available in sizes Single to Super King Finish: Natural Ash



Ivydale Low Foot End Bed Headend: 1120h | Footend: 390h Available with slatted or panelled headboard Available in sizes Single to Super King Finish: Natural Ash



View the Ivydale in our full range of colour finishes and handle options online.

### Uniquely Yours. Made to suit your home.

### Select your colour & handle.



Cinder with 2522AB



Coffee with 1164SC



Dark Ash with 3190SC



Greywash Ash with CC20



Honey with 1200AB



Aged White Paint with CC20



Light Oak with 3007SC





**Charcoal Paint** with 3190SC



Light Rimu with 2522AB



Whitewash with CC20



Dark Oak with 3007SC



Maple with 3446BL



White Paint with 3007SC



Greywash with , 3446SC



Mid Grey Paint with 3190SC



Natural with CC20





#### **Explore your options.**

### Karamea. New Zealand Pine.

View the Karamea collection in our full range of colour finishes online.





- Metal drawer runners as standard - Available with or without handle cutout

#### Available in Radiata Pine or American Ash timber.





Karamea 6 Drawer Lowboy 1142w x 417d x 734h Finish: Light Oak Handle: Cutout



Karamea 5 Drawer Lingerie Chest 570w x 417d x 1119h Finish: Light Oak Handle: Cutout






Karamea Wall Mirror 1000w x 20d x 800h Finish: Light Oak



Karamea 6 Drawer Large Lowboy 1444w x 417d x 734h Finish: Light Oak Handle: Cutout

Karamea Headboard Available in sizes Single to Super King Available as solid (1100h) or padded (1250h)

Finish: Light Oak





#### Explore your fabric options.

View the Karamea collection in our full range of colours and fabrics online.





Karamea Base Frame 290h Available in sizes Single to Super King Finish: Light Oak

Karamea Slat Bed Headend: 1100h | Base: 290h Available in sizes Single to Super King Finish: Light Oak





Karamea 5 Drawer Lingerie Chest 570w x 417d x 1119h Finish: Honey Handle: Cutout



Karamea 2 Drawer Bedside 570w x 417d x 540h Finish: Honey Handle: Cutout







Karamea 5 Drawer Tallboy 872w x 417d x 1119h Finish: Honey Handle: Cutout



Easy Glide Double Extension Drawers Runners



Karamea Base Frame 290h Available in sizes Single to Super King Finish: Honey



Karamea Wall Mirror 1000w x 20d x 800h Finish: Honey



Finish: Honey



Available in sizes Single to Super King Fabric: Oslo Navy

> Karamea Slat Bed Headend: 1100h | Base: 290h Available in sizes Single to Super King Available as solid or padded Finish: Dark Ash





Double extension drawer runners as standard.

Crate with 1907PW handles.





**Larry Headboard** 1150h Finish: Crate





Larry 1 Drawer Bedside 570w x 450d x 600h Finish: Crate Handle: 3520BL



Larry 2 Drawer Bedside 570w x 450d x 600h Finish: Crate Handle: 3520BL

Larry 6 Drawer Dresser & Mirror 1300w x 450d x 1795h Finish: Crate Handle: 3520BL

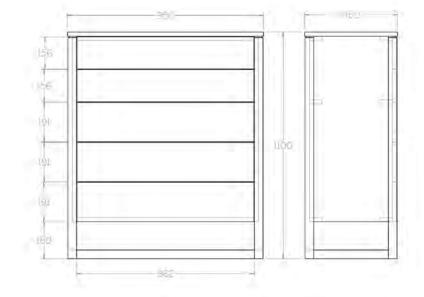
### Larry 6 Drawer Lowboy 1300w x 450d x 850h

Finish: Crate Handle: 3520BL











Finish: Dark Oak Handle: 2525PW



Finish: Greywash Handle: 1907PW



Handle: 4817BL

Larry 5 Drawer Tallboy



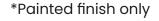
Update your bedroom in slick style with the Mabel collection. Made from a combination of sturdy NZ pine and MDF, this range offers a selection of neutral paint finishes with contrasting stained tops available. Featuring simple design, tapered legs and abundant storage, any piece will complete your modern bedroom aesthetic.



Metal drawer runners as standard.



Mabel 2 Drawer Bedside Table 535w x 430d x 600h Finish: Charcoal Paint Handle: 3446SC





Mabel 6 Drawer Lowboy 1325w x 430d x 805h Finish: Charcoal Paint Handle: 3446SC



Mabel 5 Drawer Tallboy 945w x 430d x 1110h Finish: Charcoal Paint Handle: 3446SC



Mabel 6 Drawer Dresser & Mirror 1325w x 430d x 1696h Finish: Charcoal Paint Handle: 3446SC



Mabel Headboard 1118h Finish: Charcoal Paint





Mabel 5 Drawer Lingerie Chest 535w x 430d x 1110h Finish: Charcoal Paint Handle: 3446SC

Mabel Low Foot Bed Frame Headend: 1118h | Footend: 390h Available in sizes Single to Super King Finish: Charcoal Paint









Northville 4 Drawer Tallboy 850w x 420d x 900h Finish: Greywash Handle: 3076SC



Northville Wardrobe 850w x 580d x 1820h Finish: Greywash Handle: 3076SC



Northville 4 Drawer Bed End Chest 1230w x 420d x 507h Finish: Greywash Handle: 3076SC



Northville 1 Drawer Bedside 440w x 420d x 600h Finish: Greywash Handle: 3076SC







Northville 8 Drawer Lowboy 1230w x 420d x 895h Finish: Greywash Handle: 3076SC




All beds and headboards available in sizes Single to Super King

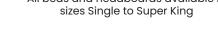
Northville 6 Drawer

440w x 420d x 1180h Finish: Greywash Handle: 3076SC

**Lingerie Chest** 



Northville Headboard Available as Slatted or Panelled 1070h Finish: Greywash





#### Northville Low or High Foot Bed

Headend: 1070h | Low Footend: 430h | High Footend: 750h Available with panelled or slatted headboard Finish: Greywash



View detailed product dimensions and our full range of colour finishes and handle options online.





Smoke Ash with 3007SC handles Picutured with Ivydale Small 2 Drawer Bedside







Omoto Base Frame Bed 390h Available in sizes Single to Super King Finish: Light Oak



Omoto Low Foot End Bed Headend: 970h | Footend: 390h Available in sizes Single to Super King Finish: Light Oak



Omoto Headboard 970h Available in sizes Single to Super King Finish: Light Oak

#### Explore your options.



View detailed product dimensions and our full range of colour finishes and handle options online.





# Keep it Coastal with Orinda.



With an easy, breezy, no-fuss feel, the Orinda collection is well-suited to the New Zealand home.

Grooved detailing adds interest to an otherwise plain design giving an impression of pier boardwalks. Slim legs and top create a light, airy feel that can make your room feel more open and works well in Scandinavian styles.

#### **Explore your options.**



View detailed product dimensions and our full range of colour finishes and handle options online.





Orinda 2 Drawer Bedside 555w x 450d x 610h Finish: White Paint Handle: 2525PW



Orinda 6 Drawer Tallboy 970w x 450d x 1190h Finish: White Paint Handle: 2525PW



**Orinda 6 Drawer Lowboy** 

1350w x 450d x 850h

Finish: White Paint

Handle: 2525PW

Orinda 5 Drawer Lingerie Chest 555w x 450d x 1190h Finish: White Paint



Orinda 6 Drawer Dresser with Mirror 1350w x 450d x 1765h Finish: White Paint Handle: 2525PW



Orinda Headboard 1060h Available in sizes Single to Super King Finish: White Paint



Orinda Low Foot Bed Headend: 1060h | Footend: 420h Available in sizes Single to Super King Finish: White Paint



White Paint

The Peri Bunk and Loft are available in single and king single sizes and many different colours, to suit all kid's ages, stages and styles.







Peri Loft 1700h | Availabe in Single and King Single size Finish: Maple



Peri Bunk 1700h | Availabe in Single and King Single size Finish: Maple





Maple with 3446SC handles.



Metal drawer runners as standard.



Portland 2 Drawer Bedside 520w x 450d x 580h Finish: Sand Handle: 3190SC



Portland 6 Drawer Lowboy 1314w x 450d x 815h Finish: Sand Handle: 3190SC



Portland 5 Dra

520w



Portland Slatted Headboard 1100h Available in sizes Single to Super King





Portland Low Footend Bed - Slatted Headend Headboard: 1100h | Footend: 390h Available in sizes Single to Super King Finish: Sand



Portland Panelled Headboard 1100h Available in sizes Single to Super King Finish: Dark Oak



Portland Low Footend Bed - Panelled Headend Headend: 1100h | Footend: 390h Available in sizes Single to Super King Finish: Sand



Portland 6 Drawer Dresser & Mirror 1314w x 450d x 1755h Finish: Sand Handle: 3190SC




Portland 5 Drawer Tallboy 930w x 450d x 1155h Finish: Sand Handle: 3190SC







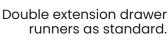
wer Lingerie Chest x 450d x 1155h Finish: Sand Handle: 3190SC





#### Sleepneat Bed Frame - No Drawers 390h Comes in two seperate halves

Comes in two seperate halves Available in sizes Single to Super King Finish: Light Oak





#### **Explore your options.**



View detailed product dimensions and our full range of colour finishes online.



Sleepneat Bed Frame - Four Drawers 390h Comes in two seperate halves



#### Sleepneat Bed Frame - Two Drawers 390h Available in sizes Single & King Single - choose either LH or RH side drawers.

Finish: Light Oak



The simple design of the Villager collection is refined with small details, including metal pins and badges and decorative edging. Products are crafted for a long life with solid pine timber and there's a colour available to fit seamlessly into any home.



Wood-on-wood drawer runners as standard.











Villager 3 Drawer Bedside 516w x 435d x 675h Finish: Light Rimu Handle: 2522AB



Villager 1 Drawer Bedside 516w x 435d x 675h Finish: Light Rimu Handle: 2522AB



Villager Cheval Mirror 570w x 1430h Finish: Light Rimu



Villager 4 Drawer Window Chest 1370w x 485d x 644h Finish: Light Rimu Handle: 2522AB



Villager 5 Drawer Lowboy 942w x 485d x 1018h Finish: Light Rimu Handle: 2522AB



Villager 7 Drawer Lowboy 1370w x 485d x 856h Finish: Light Rimu Handle: 2522AB



Villager 9 Drawer Dresser & Mirror 1370w x 485d x 1760h Finish: Light Rimu



Villager 7 Drawer Scotch Chest 1030w x 485d x 1270h Finish: Light Rimu





Villager Panelled High Foot Bed Headend: 1130h | Footend: 930h Finish: Light Rimu

Bed Headend 1130h | Footend: 430h


Villager Panelled Low Foot




Villager Panelled Headboard 1130h Finish: Light Rimu




# **Bed Dimensions**





sile

Adventure/ Andorra/ Hilton/ Northville/ Villager	SNG	1030	2030	283	Andes	SNG	1021	1990	120
	KNG SNG	1190	2130	283		KNG SNG	1176	2140	120
	DBL	1500	2030	283		DBL	1486	1990	120
	QUN	1655	2130	283		QUN	1636	2140	120
	KNG	1808	2130	283		KNG	1776	2140	120
	SPR KNG	1960	2130	283		SPR KNG	1936	2140	120
Adventure with Shelf	SNG	1074	2195	283	Coaster Daybed	SNG	1040	1980	260
	KNG SNG	1234	2340	283		KNG SNG	1200	2130	260
Ambrose/ Hudson	SNG	1090	1980	260	Delta/ Coaster/ Hugo/ Portland	SNG	1040	1980	260
	KNG SNG	1250	2130	260		KNG SNG	1200	2130	260
	DBL	1560	1980	260		DBL	1510	1980	260
	QUN	1705	2130	260		QUN	1655	2130	260
	KNG	1870	2130	260		KNG	1820	2130	260
	SPR KNG	2020	2130	260		SPR KNG	1970	2130	260







Delta/	SNG	1040	1980	260
Coaster/ Hugo/	KNG SNG	1200	2130	260
Portland	DBL	1510	1980	260
	QUN	1655	2130	260
	KNG	1820	2130	260
	SPR KNG	1970	2130	260
Coaster	SNG	1040	1980	260
Daybed	KNG SNG	1200	2130	260
lvydale/	SNG	1075	1980	260
Mabel	KNG SNG	1235	2130	260
	DBL	1545	1980	260
	QUN	1700	2130	260
	KNG	1855	2130	260
	SPR KNG	2005	2130	260
Karamea	SNG	945	2020	100
	KNG SNG	1100	2070	100
	DBL	1410	2020	100
	QUN	1560	2070	100
	KNG	1700	2070	100
	SPR KNG	1860	2070	100
Larry	SNG	955	2010	210
	KNG SNG	1110	2160	210
	DBL	1420	2010	210
	QUN	1570	2160	210
	KNG	1710	2160	210
	SPR KNG	1876	2160	210

Ronge

Nording Barser FrameSNG9902030283RASE FrameSNG11502130283DBL14602030283DBL14602030283QUN16152130283DR17002130283SNG17002130283DBL16152130283SNG17002130283DR17002130283DR18551990283QUN17102135283DBL15551990283QUN17102135283DR18632135283SNG18632135283SNG1915188055DBL1380188055QUN1530203055TasmanSNG1070203055NG16301965260DBL15301965260QUN16352115260DBL18402115260QUN16852115260QUN16852115260SPR KNG19002115260QUN16852090255KNG SNG11052090255QUN16552090255QUN16552090255QUN16552090255QUN16552090255QUN <t< th=""><th></th><th></th><th></th><th></th><th></th><th></th></t<>						
Base FrameSNG9902030283KNG SNG11502130283DBL14602030283QUN16152130283KNG17702130283SPR KNG19202130283OrindaSNG12452135283DBL15551990283QUN17102135283QUN17102135283DBL15551990283QUN17102135283SNG20152135283SNG20152135283SNG19632135283SleepnettSNG20152135QUN1530188055QUN1530203055QUN1530203055DBL1830203055TasmanSNG12022115260QUN15302115260QUN16852115260QUN16842115260QUN16852115260QUN16842115260SPR KNG1900255QUN16852090255QUN16952090255QUN16952090255QUN15652090255QUN15652090255QUN15652090255QUN15652090<	100 <sup>1</sup>					100 <sup>r t0</sup>
Base FrameSNG9902030283KNG SNG11502130283DBL14602030283QUN16152130283KNG17702130283SPR KNG19202130283OrindaSNG12452130283DBL15551990283QUN17102135283DBL15551990283QUN17102135283DBL18632135283SNG9152135283SNG9152135283DBL18632135283SNG156203055QUN1530203055DBL1380186055QUN1530203055SNG10601965260QUN1530215260SNG12022115260DBL13402115260QUN16852115260DBL18402115260QUN16852115260SNG1900255SNG9601990255SNG9601990255SNG10552090255SNG10552090255SNG10552090255SNG10552090255SNG10552090255SN	,9e		otoir	it igno	in strong	nti rom
Base FrameSNG9902030283KNG SNG11502130283DBL14602030283QUN16152130283KNG17702130283SPR KNG19202130283OrindaSNG12452130283DBL15551990283QUN17102135283DBL15551990283QUN17102135283DBL18632135283SNG9152135283SNG9152135283DBL18632135283SNG156203055QUN1530203055DBL1380186055QUN1530203055SNG10601965260QUN1530215260SNG12022115260DBL13402115260QUN16852115260DBL18402115260QUN16852115260SNG1900255SNG9601990255SNG9601990255SNG10552090255SNG10552090255SNG10552090255SNG10552090255SNG10552090255SN	Ronge	site n	Nidest P	overoll 12	Distonce of	5
FrameKNG SNG11502130283DBL14602030283QUN16152130283KNG17702130283SPR KNG19202130283OrindaSNG12452130283DBL12551900283DBL15551900283QUN17102135283QUN17102135283SNG20152135283SNG20152135283SNG17002135283SNG17002135283SNG1700203055SNG1670203055SNG1671203055SNG18301965260QUN1835203055SNG16202155260SNG18402155260SNG18402155260SNG19002155260SNG19002155260SNG10552090255SNG16052090255SNG16151900255SNG16152090255SNG16152090255SNG16152090255SNG16152090255SNG16152090255SNG16152090255SNG16152090255 <td>Base</td> <td>1</td> <td>1</td> <td>1</td> <td></td> <td></td>	Base	1	1	1		
QUN16152130283KNG17702130283SPR KNG19202130283SNG10851990283DBL12552135283QUN17102135283QUN17102135283QUN17102135283SPR KNG20152135283SNG2135283283SleepneatSNG215283QUN17002135283SNG1070203055QUN1530203055QUN1530203055QUN1615203055QUN1635203055NG10601965260QUN16852115260QUN18402115260QUN18402115260QUN18402115260QUN18402115260QUN18402115260QUN18402115260QUN18402115260QUN18402100255QUN19652090255QUN16552090255QUN16552090255QUN16552090255QUN16552090255QUN16552090255QUN16552090255QUN1655 <td>Frame</td> <td>KNG SNG</td> <td>1150</td> <td>2130</td> <td>283</td> <td></td>	Frame	KNG SNG	1150	2130	283	
KNG17702130283SPR KNG19202130283OrindaSNG10851990283KNG SNG12452135283DBL15551990283QUN17102135283QUN17102135283SNG20152135283KNG SNG20152135283SleepneatSNG20152135283DBL138018805555DBL1380188055QUN1530203055DBL1835203055SPR KNG1835203055DBL16601965260KNG SNG12202115260QUN16852115260QUN16852115260QUN16852115260QUN16852115260QUN16852115260QUN16852115260QUN16852090255NG9601900255QUN11552090255QUN15652090255QUN15652090255QUN15652090255QUN15652090255QUN15652090255QUN15652090255QUN15652090255QUN15652		DBL	1460	2030	283	
KNG17702130283SPR KNG19202130283OrindaSNG10851990283KNG SNG12452135283DBL15551990283QUN17102135283QUN17102135283SNG20152135283KNG SNG20152135283SleepneatSNG20152135283DBL138018805555DBL1380188055QUN1530203055DBL1835203055SPR KNG1835203055DBL16601965260KNG SNG12202115260QUN16852115260QUN16852115260QUN16852115260QUN16852115260QUN16852115260QUN16852115260QUN16852090255NG9601900255QUN11552090255QUN15652090255QUN15652090255QUN15652090255QUN15652090255QUN15652090255QUN15652090255QUN15652090255QUN15652		QUN	1615	1	283	
OrindaSNG10851990283KNG SNG12452135283DBL15551990283QUN17102135283KNG18632135283SPR KNG20152135283SleepneatSNG915188055QUN1530203055QUN1530203055QUN1530203055QUN1530203055QUN1671203055QUN1685203055TasmanSNG10601965260DBL15301965260QUN16852115260DBL15302115260QUN16852115260SPR KNG19902115260SPR KNG19902115260QUN15652090255QUN15652090255QUN15652090255QUN15652090255QUN15652090255QUN15652090255QUN15652090255QUN15652090255QUN15652090255QUN15652090255QUN15652090255QUN15652090255QUN15652090255QUN156520			1770	2130	283	
KNG SNG12452135283DBL15551990283QUN17102135283KNG8632135283SPR KNG20152135283SPR KNG20152135283SMG915188055QUN1330203055QUN1530203055QUN1631203055QUN1631203055KNG SNG1070203055QUN1635203055KNG SNG10202115260MGS18402115260QUN16852115260QUN16852115260QUN16852115260QUN16852115260MGG19402115260QUN16852190255QUN16552090255QUN15652090255QUN15652090255QUN15652090255QUN15652090255QUN15652090255QUN15652090255QUN15652090255QUN15652090255QUN15652090255QUN15652090255QUN15652090255QUN15652090255QUN1		SPR KNG	1920	2130	283	
DBL15551990283QUN17102135283KNG18632135283SPR KNG20152135283SleepneatSNG915188055DBL1370203055DBL1380188055QUN1530203055QUN1530203055SPR KNG1671203055KNG SNG1671203055TasmanSNG10601965260DBL15302115260QUN16852115260DBL18402115260QUN16852115260SPR KNG1990215260SPR KNG1990215260QUN16852105260QUN16852105260SPR KNG1990215260QUN16852090255DBL14151990255QUN15652090255QUN15652090255QUN15652090255QUN15652090255QUN15652090255QUN15652090255QUN15652090255QUN15652090255QUN15652090255QUN15652090255QUN15652090 <td< td=""><td>Orinda</td><td>SNG</td><td>1085</td><td>1990</td><td>283</td><td></td></td<>	Orinda	SNG	1085	1990	283	
QUN17102135283KNG18632135283SPR KNG20152135283SNG915188055KNG SNG1070203055DBL1380188055QUN1530203055KNG MG1671203055QUN1631203055SPR KNG1835203055TasmanSNG12202115260DBL15301965260QUN16852115260QUN16852115260SPR KNG18402115260KNG MG19902155260SPR KNG1990215260SPR KNG100200255DBL14151990255DBL16652090255KNG SNG17052090255KNG17052090255KNG17052090255KNG17052090255KNG17052090255KNG17052090255KNG17052090255KNG17052090255KNG17052090255KNG17052090255KNG17052090255KNG17052090255KNG17052090255KNG17052090255 <td>I</td> <td>KNG SNG</td> <td>1245</td> <td>2135</td> <td>283</td> <td></td>	I	KNG SNG	1245	2135	283	
KNG         1863         2135         283           SPR KNG         2015         2135         283           Sleepneat         SNG         915         1880         55           KNG SNG         1070         2030         55           DBL         1380         1880         55           QUN         1530         2030         55           QUN         1530         2030         55           QUN         1530         2030         55           QUN         1530         2030         55           QUN         1631         2030         55           RNG         1671         2030         55           SPR KNG         1835         2030         55           SPR KNG         1835         2030         55           Tasman         SNG         1060         1965         260           QUN         1685         2115         260           QUN         1685         2115         260           SPR KNG         1990         2155         260           SNG         960         1990         255           DBL         1415         1990         255	I	DBL	1555	1990	283	
SPR KNG20152135283SleepneatSNG915188055KNG SNG1070203055DBL1380188055QUN1530203055KNG M1671203055KNG1855203055SPR KNG1835203055TasmanSNG10601965260QUN16352115260QUN16852115260QUN18402115260QUN18402115260SPR KNG19902115260QUN16852090255DBL11052090255DBL14151990255QUN15652090255QUN15652090255MG17052090255KNG17052090255		QUN	1710	2135	283	
Sleepneat         SNG         915         1880         55           KNG SNG         1070         2030         55           DBL         1380         1880         55           QUN         1530         2030         55           KNG         1671         2030         55           KNG         1671         2030         55           KNG         1671         2030         55           SPR KNG         1835         2030         55           Tasman         SNG         1060         1965         260           KNG SNG         1220         2115         260           DBL         1530         1965         260           QUN         1685         2115         260           QUN         1685         2115         260           QUN         1685         2115         260           SPR KNG         1990         2115         260           Low Foot & KNG SNG         105         2090         255           DBL         1415         1990         255           QUN         1565         2090         255           QUN         1565         2090		KNG	1863	2135	283	
KNG SNG         1070         2030         55           DBL         1380         1880         55           QUN         1530         2030         55           QUN         1530         2030         55           KNG         1671         2030         55           KNG         1671         2030         55           SPR KNG         1835         2030         55           SPR KNG         1835         2030         55           Tasman         SNG         1060         1965         260           DBL         1530         1965         260           QUN         1685         2115         260           QUN         1685         2115         260           QUN         1685         2115         260           QUN         1685         2115         260           KNG SNG         1990         2155         200           SNG         960         1990         255           KNG SNG         105         2090         255           DBL         1415         1990         255           QUN         1565         2090         255		SPR KNG	2015	2135	283	
DBL         1380         1880         55           QUN         1530         2030         55           KNG         1671         2030         55           SPR KNG         1835         2030         55           Tasman         SNG         1060         1965         260           KNG SNG         1220         2115         260           DBL         1530         1965         260           QUN         1685         2115         260           SPR KNG         1990         2115         260           SPR KNG         1990         2115         260           SPR KNG         1900         255         200           SNG         105         2090         255           DBL         1415         1990         255           QUN         1565         2090         255           QUN         1565         2090         255 <td>Sleepneat</td> <td>SNG</td> <td>915</td> <td>1880</td> <td>55</td> <td></td>	Sleepneat	SNG	915	1880	55	
QUN         1530         2030         55           KNG         1671         2030         55           SPR KNG         1835         2030         55           Tasman         SNG         1060         1965         260           KNG SNG         1220         2115         260           DBL         1530         1965         260           QUN         1685         2115         260           QUN         1685         2115         260           QUN         1685         2115         260           QUN         16855         2115         260           QUN         1685         2115         260           KNG         1840         2115         260           KNG         1840         2115         260           KNG         1990         2155         260           SPR KNG         1990         2155         260           Low Foot & Base Frame         SNG         1105         2090         255           QUN         1565         2090         255         255           QUN         1565         2090         255           QUN         1565		KNG SNG	1070	2030	55	
KNG         1671         2030         55           KNG         1835         2030         55           SPR KNG         1835         2030         55           Tasman         SNG         1060         1965         260           KNG SNG         1220         2115         260           DBL         1530         1965         260           QUN         1685         2115         260           QUN         1685         2115         260           KNG         1840         2115         260           QUN         16855         2115         260           SPR KNG         1990         2155         200           Low Foot & Base Frame         SNG         960         1990         255           DBL         1415         1990         255           QUN         1565         2090         255           QUN         1565         2090         255           KNG         1705         2090 </td <td></td> <td>DBL</td> <td>1380</td> <td>1880</td> <td>55</td> <td></td>		DBL	1380	1880	55	
SPR KNG         1835         2030         55           Tasman         SNG         1060         1965         260           KNG SNG         1220         2115         260           DBL         1530         1965         260           QUN         1685         2115         260           KNG         1840         2115         260           KNG         1840         2115         260           KNG         1990         2115         260           SPR KNG         1990         2115         260           SNG         1990         2115         260           SNG         1990         2115         260           SNG         1990         215         260           SNG         1990         215         260           SNG         105         2090         255           DBL         1415         1990         255           QUN         1565         2090         255           KNG         1705         2090         255		QUN	1530	2030	55	
Tasman         SNG         1060         1965         260           KNG SNG         1220         2115         260           DBL         1530         1965         260           QUN         1685         2115         260           KNG         1840         2115         260           KNG         1840         2115         260           KNG         1990         2115         260           SPR KNG         1990         2115         260           SNG         960         1990         255           KNG SNG         1105         2090         255           DBL         1415         1990         255           QUN         1565         2090         255           KNG         1705         2090         255		KNG	1671	2030	55	
KNG SNG         1220         2115         260           DBL         1530         1965         260           QUN         1685         2115         260           KNG         1840         2115         260           KNG         1840         2115         260           SPR KNG         1990         2115         260           SPR KNG         1990         2115         260           Omoto Low Foot & Base Frame         SNG         960         1990         255           DBL         1105         2090         255         255           QUN         1565         2090         255           QUN         1565         2090         255           KNG         1705         2090         255		SPR KNG	1835	2030	55	
DBL         1530         1965         260           QUN         1685         2115         260           KNG         1840         2115         260           KNG         1990         2115         260           SPR KNG         1990         2115         260           Omoto Low Foot & Base Frame         SNG         960         1990         255           DBL         1415         1990         255           QUN         1565         2090         255           QUN         1565         2090         255           KNG         1705         2090         255	Tasman	SNG	1060	1965	260	
QUN         1685         2115         260           KNG         1840         2115         260           SPR KNG         1990         2115         260           Omoto Low Foot & Base Frame         SNG         960         1990         255           DBL         1415         1990         255           QUN         1565         2090         255           KNG         1705         2090         255		KNG SNG	1220	2115	260	
KNG         1840         2115         260           SPR KNG         1990         2115         260           Omoto Low Foot & Base Frame         SNG         960         1990         255           KNG SNG         1105         2090         255           DBL         1415         1990         255           QUN         1565         2090         255           KNG         1705         2090         255		DBL	1530	1965	260	
KNG         1840         2115         260           SPR KNG         1990         2115         260           Omoto Low Foot & Base Frame         SNG         960         1990         255           KNG SNG         1105         2090         255           DBL         1415         1990         255           QUN         1565         2090         255           KNG         1705         2090         255		QUN	1685	2115	260	
SPR KNG         1990         2115         260           Omoto Low Foot & Base Frame         SNG         960         1990         255           DBL         1105         2090         255           QUN         1565         2090         255           KNG         1705         2090         255		KNG	1840	2115	260	
Omoto         SNG         960         1990         255           KNG SNG         1105         2090         255           DBL         1415         1990         255           QUN         1565         2090         255           KNG         1705         2090         255		SPR KNG	1	1	260	
Low Foot & Base Frame         KNG SNG         1105         2090         255           DBL         1415         1990         255           QUN         1565         2090         255           KNG         1705         2090         255	Omoto	SNG	1	1	255	
A Base         DBL         1415         1990         255           QUN         1565         2090         255           KNG         1705         2090         255	Low Foot		i – – –			
QUN         1565         2090         255           KNG         1705         2090         255			1			
KNG 1705 2090 255			1			
			1			
			†	1	<del>     </del>	



## Create a beautiful Dining space.



Curate a seamless home with complementary designed New Zealand made dining furniture.

Scan to view our ranges online now.









# Customer Care

Making it easy through superior customer service.



## **Style & Options**

Our aim is to make what you want. Your choice of style, colour, fabric, and handle.



# NZ Made

Owned, operated, and made by New Zealanders since 1997.



### **25 Year Guarantee**

Buy with confidence. We stand behind our NZ made products with a 25 year guarantee.