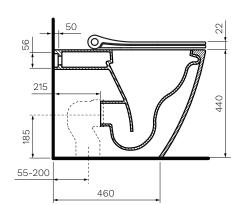
Ellisse MKII Ambulant Wall Faced Pan with Pressalit Seat

Product Code: PN83P

The Ellisse MKII Ambulant Wall Faced Pan is designed to meet the compliance requirements of AS1428.1-2009. The elevated height of the pan assists persons whose mobility is impaired. PARISI have combined the superbly designed Pressalit seat with this accommodating pan. The Pressalit seat brings Scandinavian luxury into the bathroom, with a highly functional, elegantly designed and visually appealing toilet seat ideal for virtually any setting.





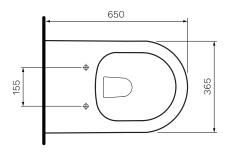
White

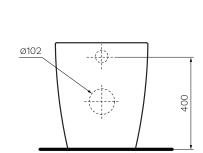


reddot design award winner 2016

*PN5620







260

White Gloss Colour & Finish

Material Ceramic

365 x 650 x 440mm $W \times D \times H$

Rim Type PARISI Rimless

Soft Close, Slim profile, Easy Lift-off hinges, **Seat Type**

Antibacterial Polygiene (PN5620)

Easyclean Antibacterial protection Surface Hygiene —

P Trap 185mm height FFL

55 - 200mm using PN0030 connector (included) S Trap

Back Inlet 400mm height FFL Water Inlet

Cistern Options Compatible with concealed cisterns (PA110, PA111, PA130,

PA135, PA136, PA137)

Compatible with push button panels and remote **Button Options**

button sets (PA221 - PA265)

WELS 4 STAR 4.5/3.0L 3.1L Average Flush

10 Years (Conditions Apply) Warranty











