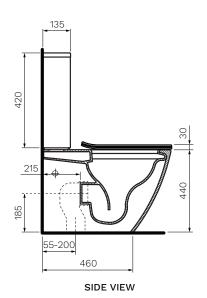


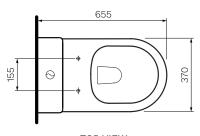


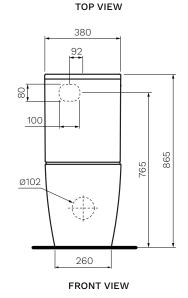
Ellisse MKII Ambulant Wall Faced Suite

Product Code: PN820

The Ellisse MKII Ambulant Toilet Suite is designed to meet the compliance requirements of AS1428.1-2009. The elevated height of the pan assists persons whose mobility is impaired. The PARISI Easy Clean ceramic glaze and RIMLESS technology ensure maximum cleaning of the bowl is achieved.









White



Colour & Finish

White Gloss

Material

Ceramic

Dimensions

380 x 655 x 865mm

Rim Type

PARISI Rimless

Seat Type

Soft Close, Slim Heavy Grade, Easy Lift-off Hinges, UV

Resistant, Antibacterial (PN5745)

Surface Hygiene —

Easyclean Antibacterial Protection

P Trap

185mm height FFL

S Trap

55 - 200mm using PN0030 connector (included)

Water Inlet

Back Inlet 765mm height FFL, Bottom Inlet L&R

WELS

4 STAR 4.5/3L 3.2L Average Flush

Warranty

10 Years (Conditions Apply)











