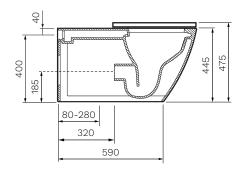
## PARISI

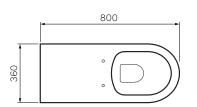
## Ellisse Accessible Wall Faced Pan

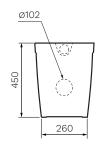
## **Product Code: PN810**

The Ellisse Accessible Wall Faced Pan is designed to meet the compliance requirements of AS1428.1-2009. The extended projection and elevated height of the pan assist persons with disabilities including those using wheelchairs. The PARISI Easy Clean ceramic glaze and RIMLESS technology ensure maximum cleaning of the bowl.









Colour & Finish	_	White Gloss
Material	_	Ceramic
Dimensions	_	360 x 800 x 475mm
Rim Type	—	PARISI Rimless
Seat Type	—	Single Flap, Heavy Grade, Contrasting Grey Seat with
		Lateral Stabilisers
Surface Hygiene	—	Easyclean Antibacterial protection
P Trap	_	185mm height FFL
S Trap	—	88 - 280mm using PN0030 Collar Adaptor (included)
Water Inlet	—	Back Inlet 400mm height FFL
<b>Cistern Options</b>	_	Compatible with concealed cisterns (PA111)
<b>Button Options</b>	_	Compatible with push button panels and remote
		button sets (PA260 - PA265)
WELS	—	4 STAR 4.5/3L 3.4L Average Flush
Warranty	—	10 Years (Conditions Apply)



Note: Dimensions are in millimetres and nominal. They can vary according to material and manufacturing tolerances. Exact dimensions should be determined by measuring actual product. PARISI reserves the right to vary specifications without notice. February 2020