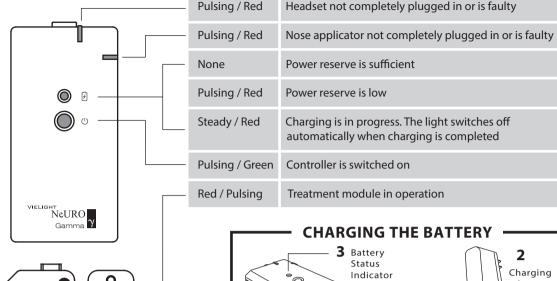
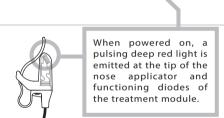
VIELIGHT NeURO Y Gamma USER'S GUIDE **OPERATING INSTRUCTIONS** Nose Applicator Front Treatment Module (x1) Rear Treatment Module (x3) Stainless Steel Band Cable Retainer / Slider **Extender Assembly** Pad Assembly Adjustable features Start Button **Battery Status** TREATMENT Indicator Each session lasts 20 minutes. It is recommended that the Neuro be Controller used not more than once every two days Nose Applicator Plug Headset Plug Place the headset as shown in the diagram. Ensure that the treatment modules [B, C] are in contact with the skin, and that the pad assembly [G] is sitting comfortably around the ears. When priority is given to the correct placements of the treatment modules, the extender assembly will settle between the ear and cheek. Insert the nose applicator [A] into either the right or the left nostril with the clip on the outside and the lens in the nostril. Insert the headset plug [L] and the nose applicator plug [K] into the controller as shown in the diagram. Press the start button [H] to begin treatment. It switches off automatically after 20 minutes.

Indicator Status

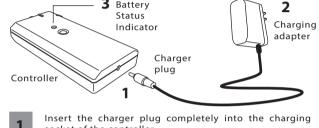




Note: Most people do not experience any physical discomfort while using the Neuro. If you do, please contact support@vielight.com.

- Care & Cleaning

- 1. To clean the Nose Applicator, wipe gently with alcohol or antiseptic wipe. Use a UV sanitizer after cleaning with wipe.
- 2. Use a soft, dry cloth to clean the other surfaces. Do not use abrasive cleaners. Do not submerge any component in water.
- 3. Store the equipment in a dry location, free from dust, away from direct sunlight. The storage temperature should be within 10°C to 40°C.



socket of the controller.

Connect the charging adapter to a power source. The Neuro is dual voltage (110V and 220V) and is fitted 2 with a North American plug. Outside of this region, use a travel adaptor for charging.

When the Neuro is charging, there is a red indicator light. This light switches off automatically when charging is 3 complete. The unit will automatically stop charging after a maximum time of four hours.

A fully charged Neuro Gamma is sufficient for 5 treatments.

The Neuro Gamma can be used while it is being charged.

Specification

Light Source: Solid-state 810 nm LED Power: Regulated, pulsed at 40 Hz

Auto Off Timer: 20 minutes Battery Type:

Power Adapter: AC Input: 100-240 V, 0.3 A, 50/60 Hz

DC Output: 7.5 V, 1.0 A

Limited one-Year warranty

Your Vielight Neuro is warranted to be free of defect in material and workmanship under normal use.

This warranty is limited to a period of one year from the purchase date. Within this period, repairs or exchange of parts that are deemed necessary by the company will be made free of charge.

This warranty does not cover damage by the following;

a. Misuse, abuse or alteration to the product b. Damage caused by accident or neglect

c. Service or repairs made by unauthorized persons

WE SHALL NOT BE RESPONSIBLE FOR ANY INCIDENTAL, SPECIAL, OR CONSEQUENTIAL DAMAGES RESULTING FROM THE USE OF THIS PRODUCT.