



NOR615 Fitting Instructions

Tools












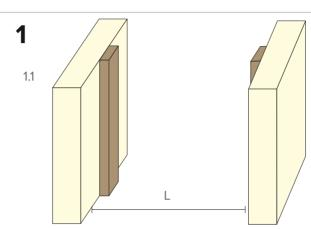
1 x NOR 615 Screws and plugs

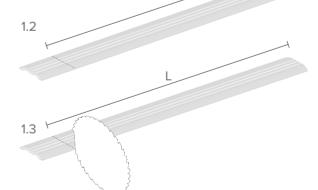
All dimensions in mm



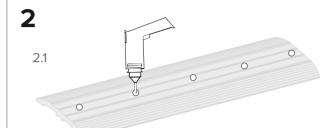


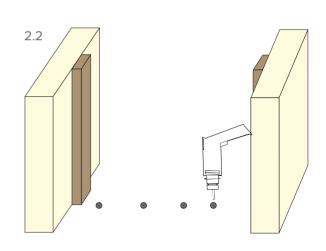
Length	Order Code
1000mm	NOR615-1000
2100mm	NOR615-2100





- 1.1 Measure the between door jambs (L)
- 1.2 Measure the threshold plate and accurately mark for cutting,
- **1.3** Machine cut the threshold plate to required length.





- 2.1 To screw fix. Firstly using a 4mm drill bit, drill holes 200mm apart along the threshold plate ensuring to countersink each hole.
- **2.2** If fixing to a concrete floor, place threshold in position and mark floor through holes in threshold plate, remove threshold and drill floor using 6mm masonry drill bit.





NOR615 Fitting Instructions

