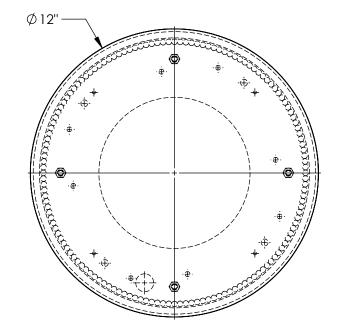
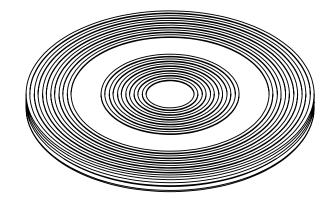

**HEAVY DUTY MANUAL TURNTABLE- TT-12-7/8** APPROX WEIGHT: 12.30 lbs. *DOES NOT INCLUDE WEIGHT OF POWER OR PACKAGING!!!* \*\*\*ANY ADDITIONS, DELETIONS, OR OMISSIONS MUST BE CORRECTED ON THIS DRAWING AS THIS DRAWING WILL BE CONSIDERED ALL INCLUSIVE\*\*\*





11.37



					JECT SIGN OFF	
				SALE	S	
ALL GRAPHICS PROVIDED ARE FOR REFERENCE ONLY. IF CERTAIN DIMENSIONS ARE CRITICAL PLEASE VERIFY THOSE DIMENSIONS WITH YOUR SALESPERSON			ENG			
			FAB.			
	D	IMENSION TOLERANCE ± 1/	4''	POWE	R	
STANDARD FEATURES	AP	I, THE UNDERSIGNED REPRESENTED SATIS REQUIREMENTS. I ALS CONFIRM PRO	FIES DESI	IGN AND D IOWLEDGE	IMENSION MY DUTY TO	
MODEL NUMBER: TT-12-7/8 UNIFORM CAPACITY: 500 LBS. TURNTABLE DIAMETER: Ø12" OVERALL HEIGHT: 13/16" 5/16" TOP PLATE RUBBER COVER ON TOP PLATE	P R O V	COMPLIANCE WITH ALL APPLICABLE FEDERAL, STATE AND LOCAL REGULATIONS AND STANDARDS. ANY MODIFIED UNITS ARE NON-RETURNABLE [] As drawn [] As marked				
	AL	Signed:		[	Date:	
		Printed Name:				
	-	IBUTOR'S NAME:			. <sup>#</sup> X	
SPECIAL FEATURES	V	'ESTIL MANUFACTI	JRING	5 🕅	<sup>/.O.#</sup> X	-
NONE	DRAV	WN BY: ADL		1700	ALES: X	
None	REFEF	RENCE: X	08/01	CALE: 1:4		_