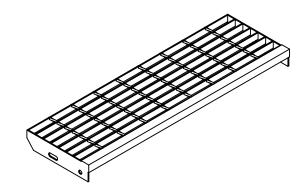
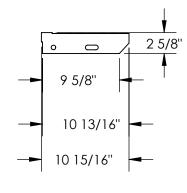
GALVANIZED STEEL STEP - STS-36-HDG

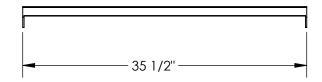
APPROX WEIGHT: 19LBS lbs. DOES NOT INCLUDE WEIGHT OF POWER OR PACKAGING!!!

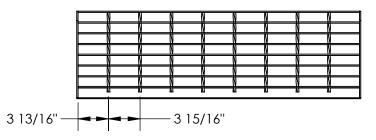
DIMENSION TO FRANCE + 1/4"

*** ANY ADDITIONS, DELETIONS, OR OMISSIONS MUST BE CORRECTED ON THIS DRAWING AS THIS DRAWING WILL BE CONSIDERED ALL INCLUSIVE *** ALL GRAPHICS PROVIDED ARE FOR REFERENCE ONLY. IF CERTAIN DIMENSIONS ARE CRITICAL PLEASE VERIFY THOSE DIMENSIONS WITH YOUR SALESPERSON









STANDARD FEATURES

MODEL NUMBER IS STS-36-HDG OVERALL WIDTH IS 35 1/2" USABLE WIDTH IS 35 1/2" OVERALL DEPTH IS 10 15/16" USABLE DEPTH IS 10 15/16" **OVERALL HEIGHT IS 2 5/8"** MAX CAPACITY IS 880 LBS

SPECIAL FEATURES

NONE

			DIVIENSIO	JN TULERANCE ± 1/4
	A P P R	REQUIREMENTS. 1 A CONFIRM PF COMPLIANCE WIT	TISFIES DESIGN A ALSO ACKNOWLE RODUCT AND INS H ALL APPLICABL GULATIONS ANE	ND DIMENSION EDGE MY DUTY TO STALLATION E FEDERAL, STATE O STANDARDS.
	0 V			s marked
	Ă	Signed:		Date:
		Printed Name:		
	LEAD TIME WILL START UPON RECEIPT OF SIGNED APPROVAL DRAW			
FOR INTERNAL USE ONLY	DISTR	IBUTOR'S NAME:		Р.О.# Х
PROJECT SIGN OFF	V	ESTIL MANUFAC	TURING	W.O.# X
SALES ENG.	DRAV	^{WN BY:} T.WATKINS	DATE: 06/18/19	SALES: X
	REFER	RENCE: X	SCALE:	
			QUOTE #	
POWER	QUO	TED LEAD TIME: X	X	44-007-680