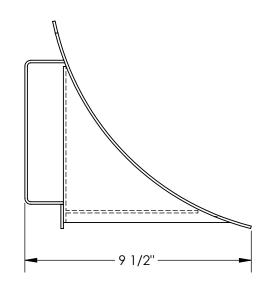
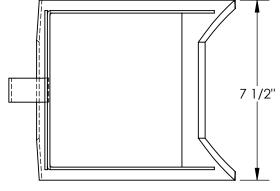
## STEEL WHEEL CHOCK - FAB-8-FYL

APPROX WEIGHT: 6 lbs.

\*\*\* ANY ADDITIONS, DELETIONS, OR OMISSIONS MUST BE CORRECTED ON THIS DRAWING AS THIS DRAWING WILL BE CONSIDERED ALL INCLUSIVE \*\*\* ALL GRAPHICS PROVIDED ARE FOR REFERENCE ONLY. IF CERTAIN DIMENSIONS ARE CRITICAL PLEASE VERIFY THOSE DIMENSIONS WITH YOUR SALESPERSON



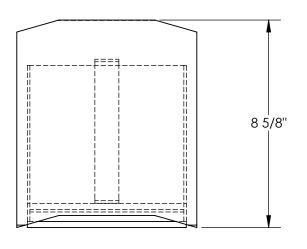


## STANDARD FEATURES

MODEL NUMBER IS FAB-8-FYL OVERALL WIDTH IS 7 1/2" OVERALL LENGTH IS 9 1/2" **OVERALL HEIGHT IS 85/8"** WELDED STEEL WITH TEXTURED TREADPLATE HANDLE WELDED TO BACK FOR EASY MOVING TOUGH BAKED IN POWDER COATED FLUORESCENT YELLOW FINISH

## SPECIAL FEATURES

NONE



23-007-163-001

DIMENSION TOLERANCE ± 1/2"			
APPROV	REPRESENTED SAT REQUIREMENTS. I AI CONFIRM PR COMPLIANCE WITH AND LOCAL REC UNITS REQUIRIN MODIFIED	D, AGREE THAT THE F TISFIES DESIGN AND E LSO ACKNOWLEDGE ODUCT AND INSTALL I ALL APPLICABLE FEI GULATIONS AND STA IG APPROVAL DI ARE NON-RETUI Irawn [ ] As n	DIMENSION E MY DUTY TO LATION DERAL, STATE NDARDS. RAWINGS OR RNABLE
Ă	[ ] \rac{1}{2}	ilawii [ ] As ii	laritoa
	Signed:	arawii [ ] A3 ii	Date:
	Signed:		Date:
	Signed:		Date:
A L	Signed:		Date:
A L DISTRIE	Signed: Printed Name: LEAD TIME WILL START UP BUTOR'S NAME: ESTIL MANUFAC	PON RECEIPT OF SIGNE	Date: DAPPROVAL DRAWING
A L DISTRIE	Signed: Printed Name: LEAD TIME WILL START UP BUTOR'S NAME: ESTIL MANUFAC	PON RECEIPT OF SIGNE	Date: DAPPROVAL DRAWING P.O.# X W O #

QUOTE# Χ

QUOTED LEAD TIME: X