

## Select a favorite holiday and explain why people celebrate it.

Informative Writing Checklist

The purpose of an informative piece is to share accurate information with your audience.

#### Introduction

- Introduce the topic or issue.
- · Give a brief overview.

#### Body

- Develop the topic with facts, definitions, and relevant details.
- Put your information in a logical order.
- Use linking words to connect ideas. (Try words like: also, and, another, more, but)
- Include illustrations (when useful) to aid comprehension.

#### Conclusion

 Write a concluding sentence or section that makes the writing sound complete.

# Explain what kids your age do for fun where you

<del>yı. m yı. m yı. m</del>

### Informative Writing Checklist ELA.W.3.

The purpose of an informative piece is to share accurate information with your audience.

#### Introduction

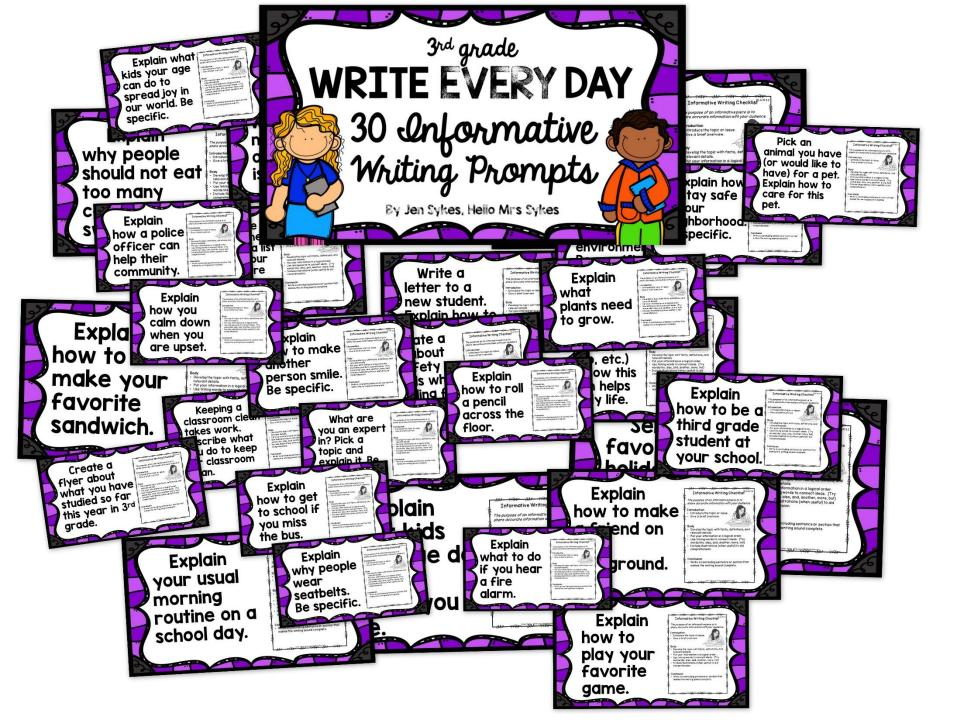
- Introduce the topic or issue.
- · Give a brief overview.

#### Body

- Develop the topic with facts, definitions, and relevant details.
- Put your information in a logical order.
- Use linking words to connect ideas. (Try words like: also, and, another, more, but)
- Include illustrations (when useful) to aid comprehension.

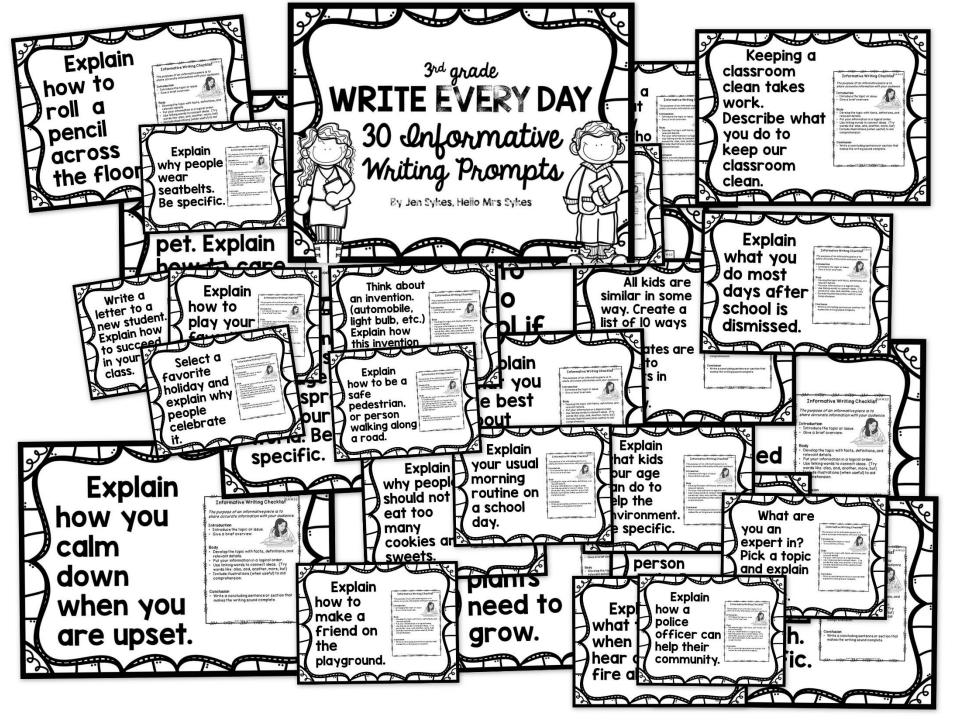
#### Conclusion

 Write a concluding sentence or section that makes the writing sound complete.




Each prompt includes a 3rd grade appropriate rubric on the slide! (widescreen slides)





Includes a black/white version. Use if you want to print the prompts! (letter sized paper)



## Questions, comments, or suggestions? Email Jen Sykes: hellomrssykes@gmail.com.

## **Graphics/Fonts:**













## Visit Jen online:







#### Terms of Use:

Please read carefully. By downloading this electronic document, you agree to the terms stated below.

Copyright © 2017 Jennifer Sykes - All rights reserved This purchase is for personal individual use. For single school and grade-level use only. No part of this document may be distributed, posted on the internet, copied, sold, or edited without direct permission from the author. Violations are subject to the penalties of the Digital Millennium Copyright Act. To purchase additional sharing licenses for multiple grade levels, please visit my store at <a href="www.ShopMrsSykes.com">www.ShopMrsSykes.com</a>.

All contents of the document are under copyright including all text, content, graphics, and fonts. All graphics and fonts are also protected by copyright their original author/artist. For special use permission, please contact Jen Sykes at <a href="https://example.com/hellows/benefits/">hellows/benefits/</a>. All graphics and fonts are also protected by copyright their original author/artist. For special use permission, please contact Jen Sykes at <a href="https://example.com/hellows/hellows/hellows/">hellows/hel