# GN 851.2 Latch Type Toggle Clamps Steel, Vertical Mounting Base, Horizontal Clamping Arm

Product description

### Information

The stroke of GN 851.2 latch type toggle clamps can be adjusted within its range.

In the clamped position the U-bolt latch and the clamping arm are horizontal to the vertical mounting plane

In addition to the standard lengths of the U-bolt latches shown in the table, a variety of other lengths are also available under the GN 951.1 series.

Toogle clamp Case-hardened steel C10 Zinc plated, blue passivated finish

## U-bolt latch

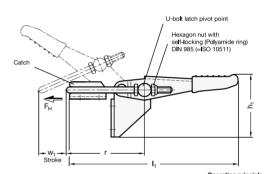
Steel St. 37
Zinc plated, blue passivated finish

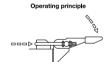
All moving parts lubricated with special grease

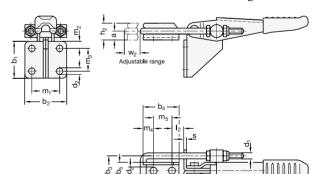




# Technical drawing







# Part Options / Table

## Туре

T4	With U-bolt latch, with catch
Т	Without U-boil tatch, with catch

# Metric

Size	FH Holding capacity	а	b <sub>1</sub>	b <sub>2</sub>	b <sub>3</sub>	b <sub>4</sub>	b <sub>5</sub>	d <sub>1</sub> Thread	d <sub>2</sub>	h <sub>1</sub> ≈	h <sub>2</sub>
160	360 lbf (1600 N)	.20	1.02	1.38	.83	1.00	.55	M 4	.17	1.57	.39
320	719 lbf (3200 N)	.31	1.42	1.73	1.26	1.46	.87	M 6	.26	2.26	.59
700	1686 lbf (7500 N)	.51	2.05	2.13	1.50	1.91	1.02	M 8	.33	3.23	.91

Size	I <sub>1</sub> ≈	I <sub>2</sub> min.	m <sub>1</sub>	m <sub>2</sub>	m <sub>3</sub>	m <sub>4</sub>	m <sub>5</sub>	r ≈ at w <sub>2</sub> = 0	s	w <sub>1</sub> Stroke	w <sub>2</sub> Adjustable range
160	4.09	.18	.87	.26	.51	.26	.56	1.97	.08	1.26	.47
320	6.26	.24	1.00	.33	.75	.41	.81	3.07	.12	2.09	.83
700	8.86	.31	1.44	.39	1.26	.53	1.06	3.86	.14	2.52	1.18