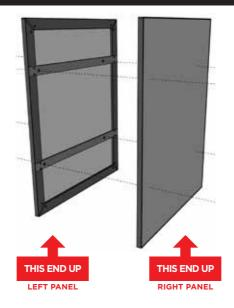


# **END PANELS**

## CONNECTION INSTRUCTIONS

Attaching the End Panels to Fridge, Storage or BBQ Modules



**Please note:** there is a **LEFT HAND SIDE** and a **RIGHT HAND SIDE** End Panel included in this set. Observe the sticker labels on the panels.

#### WHAT'S NEEDED?

#### Tools:

- Philips head screwdriver or drill (not included)
- Allen keys (included in blister pack)

# THE END PANELS ARE PACKED IN ONE BOX: BOX 1 OF 1

- END PANELS LEFT & RIGHT
- FIXINGS

**Essential Tip:** Please take the time a look at our instruction videos to familiarise yourself with the product before starting.

Scan the QR code on the front cover or go to: www.alfrescoplus.com.au/assembly/videos

## **ASSEMBLING & ATTACHING** THE END PANELS

### End Panel aligning with 30mm Offset Stone Top.

Take note that the Stone Top and End Panel creates a 30mm overhang to accommodate the door panels.

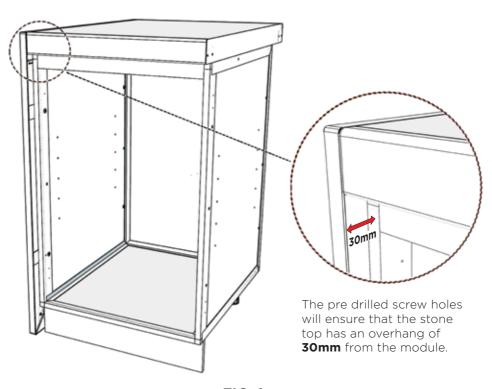
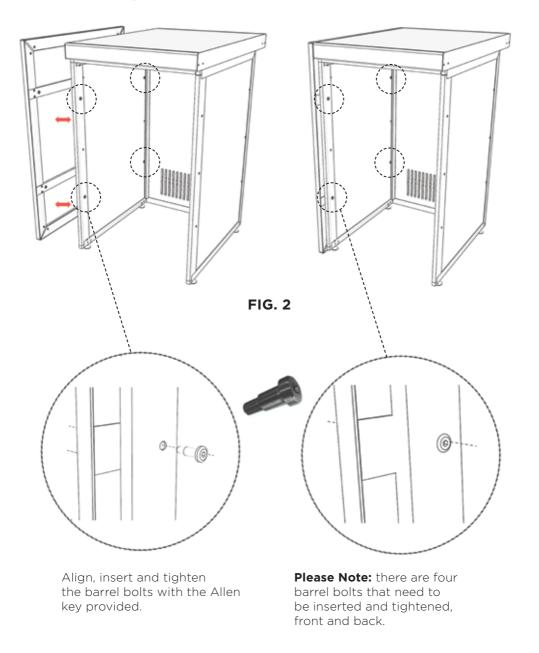
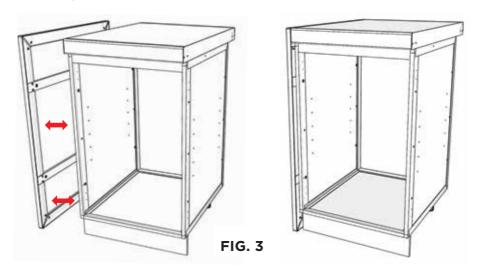


FIG. 1

### Attaching the End Panel to the FRIDGE MODULE.

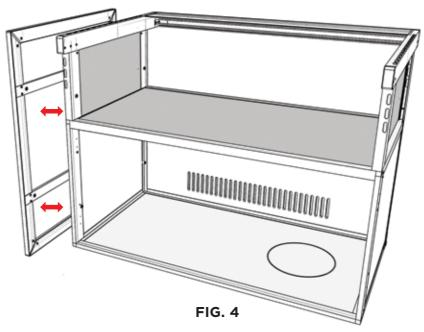


### Attaching the End Panel to the SINGLE or DOUBLE MODULE.



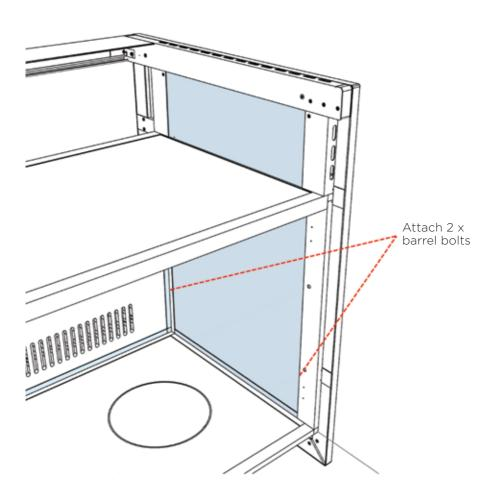
## If attaching the End Panel to a BBQ MODULE (except for BBM915 module please refer to next page).

**Note:** These barrel bolts are 15mm longer than standard.



#### If attaching the End Panel to BBM915 BBQ Module

**Step 1:** Connect the 2 x bottom barrel bolts to secure bottom part of the End Panel directly to the BBQ module. Clamp top of the end panel and Air Frame together to prepare the frame before drilling.

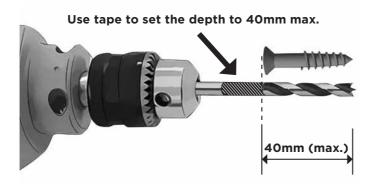


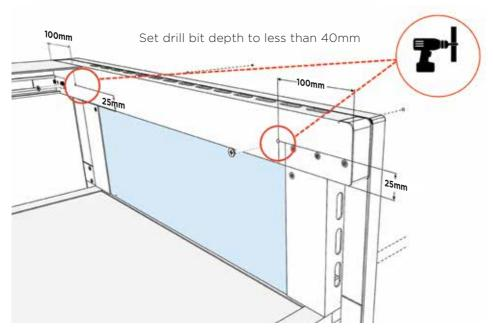
Step 2: Drill holes as per diagram below.

#### **IMPORTANT**

- Use a 3.2mm drill but with depth stop (not supplied)
- 2 x 6g-40mm screws (not supplied)

Please ensure you use a stop or tape on the drill bit so not to drill deeper than 40mm max. Damage to the end panel from incorrect drilling will not be covered under warranty.





Step 3: Insert 2 x screws: 6g-40mm (max).

**Note:** Screws not supplied.



For any queries or assistance call:

Customer Service Australia Only

1300 174 876 service.group@sitro.com.au

Hours of operation: Monday to Friday 8am - 5pm

Do not return to place of purchase Keep your purchase receipt, this will be required to make any claims under the warranty.