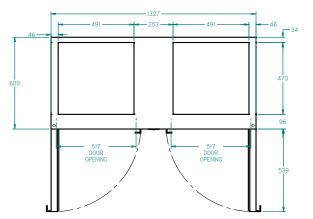
## GC2RGD

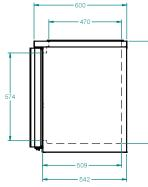
(will	iams 🔍

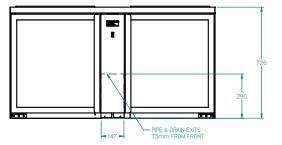
CATEGORYGENERAL COUNTERS<br/>& BACK BARSRANGEGlass chillerUNITREFRIGERATORTYPEREMOTE











## **SPECIFICATIONS**

SI ECHICATIONS		
CAPACITY - BASKETS/DOOR (NOT INCLUDED) (BASED ON 150MM H GLASSES)	3 Baskets	
TEMPERATURE	1°C / 4°C	
SHELF LOAD	YES	
DIMENSIONS - W X D X H (ON 150MM H LEGS) MM	1327 W x 600 D x 875 H	
WEIGHT UNPACKED (KG)	100	
STANDARD INCLUSIONS ***		
DOOR TYPE	Standard: GD (Glass Door)	
FINISH (INTERIOR AND EXTERIOR EXCLUDING REAR AND UNDER)	SS (Stainless Steel)	
SHELVES/DOOR - SHELF LOAD MODEL ONLY	2	
ELECTRICAL		
POWER SUPPLY	10 amp	
POWER CABLE LENGTH (METRES)	2	
RUNNING AMPS	0.5	
GAS TYPE		
REFRIGERANT	R404a	
REFRIGERATION WATTAGES FOR REMOTE UNITS		
REMOTE WATTAGES	750 @ -5° C SST	

\*\*\* For **OPTIONS** refer to the current Williams Price Guide