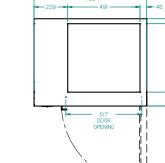
GC1RGD





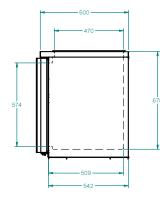


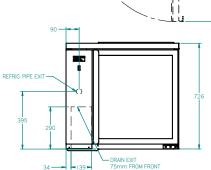


-95

66







| SPECIFICATIONS | |
|---|---------------------------|
| CAPACITY - BASKETS/DOOR (NOT INCLUDED) (BASED ON 150MM H GLASSES) | 3 Baskets |
| TEMPERATURE | 1°C / 4°C |
| SHELF LOAD | YES |
| DIMENSIONS - W X D X H (ON 150MM H LEGS) MM | 766 W x 600 D x 875 H |
| WEIGHT UNPACKED (KG) | 60 |
| STANDARD INCLUSIONS *** | |
| DOOR TYPE | Standard: GD (Glass Door) |
| FINISH (INTERIOR AND EXTERIOR EXCLUDING REAR AND UNDER) | SS (Stainless Steel) |
| SHELVES/DOOR - SHELF LOAD MODEL ONLY | 2 |
| ELECTRICAL | |
| POWER SUPPLY | 10 amp |
| POWER CABLE LENGTH (METRES) | 2 |
| RUNNING AMPS | 0.4 |
| GAS TYPE | |
| REFRIGERANT | R404a |
| REFRIGERATION WATTAGES FOR REMOTE UNITS | |
| REMOTE WATTAGES | 570 @ -5° C SST |
| | |

*** For **OPTIONS** refer to the current Williams Price Guide

williams-refrigeration.com.au