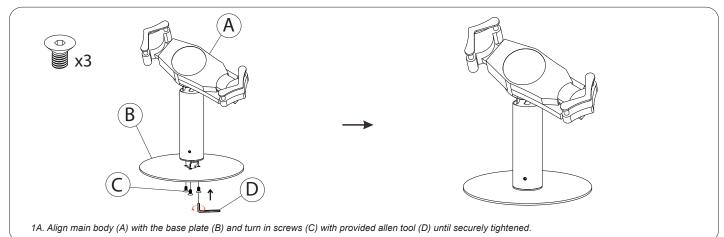
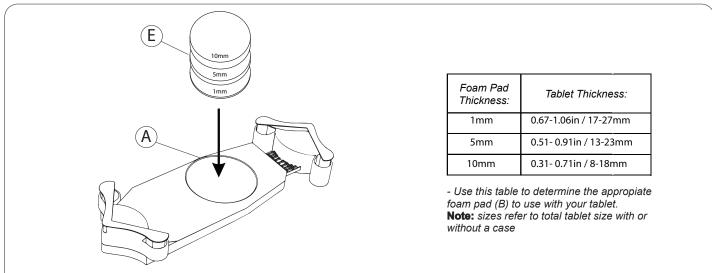


# **INSTALLATION:**

## 1. Connecting base to main body :

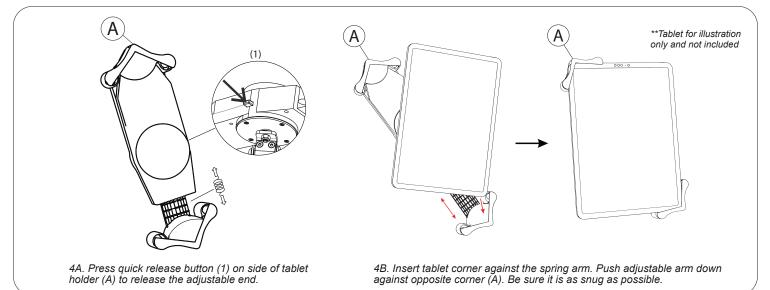


# 2. Attaching Foam Pad to Tablet Holder

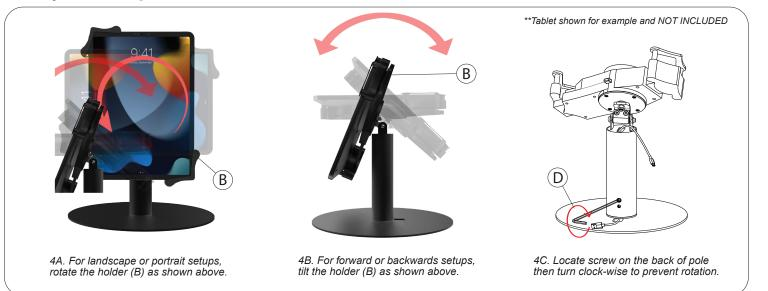


2A. Select the appropriate foam pad (E) according to the thickness of your tablet (or tablet in its case), then press adhesive side into center of the tablet holder. As shown above.

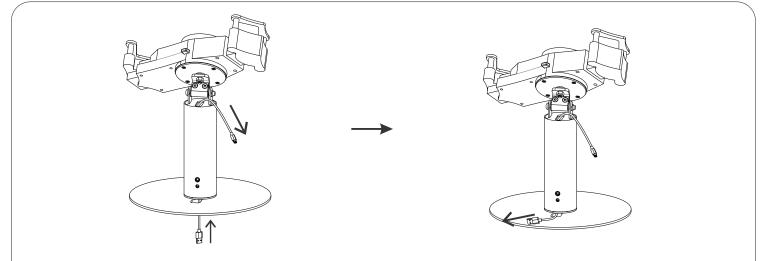
### 3. Inserting Tablet to Holder



#### 4. Adjustable angles :



#### 5. Cable management :



5A. Identify the hole at the bottom to where cable routing should go and then fish the cord through the base out the top to properly tuck away cord as shown above.

💡 36 Taaffe Place Brooklyn, NY 11205 👘

