

Protective Case with Built-in 360° Rotatable Grip Kickstand For Lenovo K10 2021

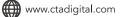
PAD-PCGKK10

INSTRUCTION - MANUAL

CONTENTS A B X1 X1 X1 X1

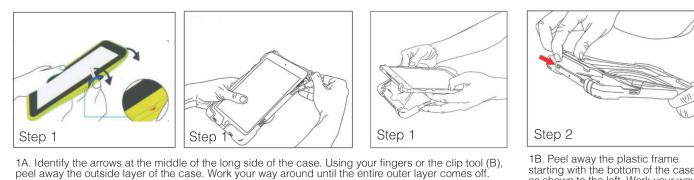
TABLET CASE FEATURES

**Tablet Not Included
Impact case to protect your tablet
360° rotation
Foldable kickstand designed to provide maximum safety
Carry strap hooks



INSTRUCTIONS

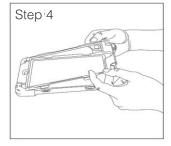
1. How to insert tablet into case



starting with the bottom of the case as shown to the left. Work your way around the perimeter, unclipping the frame until they can be easily separated.

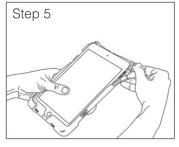


portion of the hard case



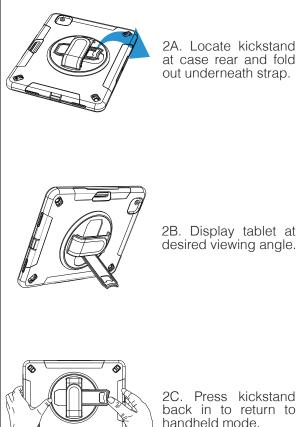
1D. Re-insert the front frame. Make sure you go around the perimeter of the case and click in all the clips securely.

2. How to flip out kickstand



1E. Place the outer layer back on. Start at the corner, re-apply the silicone jacket around the back portion of the hard case and you're all set.

3. Attaching carry strap









**Strap Not Included

3A. If you have the corresponding shoulder strap (sold seperately), insert the ends into the strap holes. Then tie them up and clasp the front as shown to the left.



2C. Press kickstand back in to return to handheld mode.



