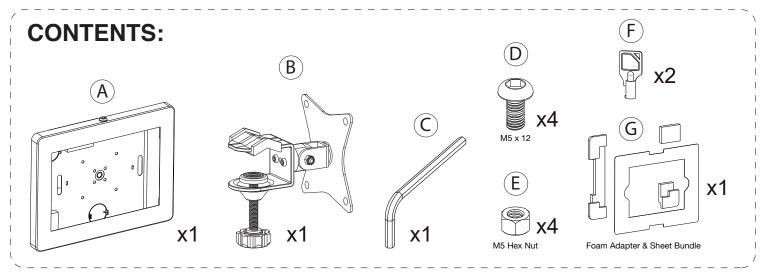


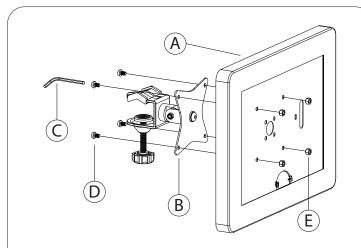
## **Premium Locking Shelf Mount**

## PAD-PARAS INSTALLATION - MANUAL



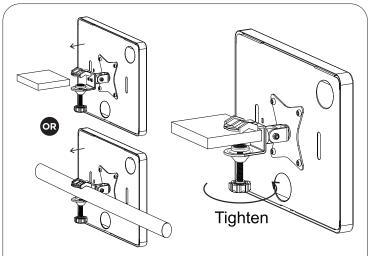
## **INSTALLATION:**

## 1. Attaching Enclosure to VESA Plate



1A. Align enclosure (A) holes to VESA plate (B) holes. Rotate in screws (D) from behind using the provided allen key tool (C) while holding the hex nuts (D) from behind as shown above.

2. Installing Clamp Mount to Surface or Pole



2A. Insert the surface between the clamp piece (B). Then, tighten the clamp by rotating the knob clockwise.

