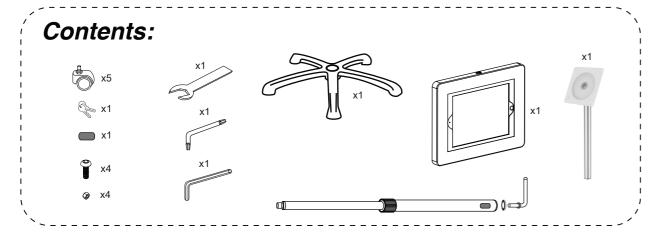


Mobile Floor Stand with Heavy Duty Base & Universal Security Enclosure (White)

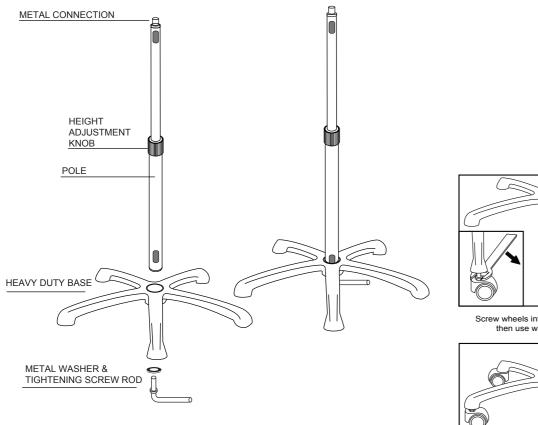
USER MANUAL

PAD-PARAHFS

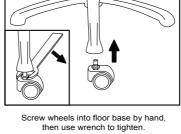


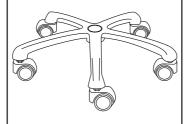
Instructions:

1. Base, Wheel Assembly and Connecting the Metal Cover:



- 1. Insert the pole into the center of the heavy duty base.
- 2. Place metal washer over tightening screw rod, then screw into the bottom side of the stand base center, turning clockwise to tighten.





2. VESA Pole Assembly to Base:

3. Mounting Item to VESA plate:



Screw in ADD-VPOLE to the main body component.



Combine nuts and bolts through VESA plate from the front & back as shown with provided tools.

4. Cable Routing/Cable Management:



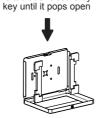


Route the cable through the hole at the top of the body and out the bottom.

Setting up Enclosure and Tablet

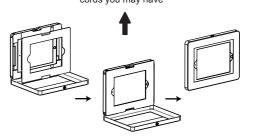


1 - Unlock the tablet enclosure by rotating the





3- Lay your device in and connect any cables or cords you may have



4 - If needed, make sure to lay-in the correct masking cover. Then close and lock the enclosure and you're ready to go.



36 Taaffe Place Brooklyn NY 11205 support@ctadigital.com \$888-733-4448





www ctadigital com