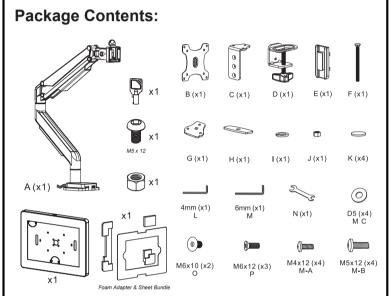
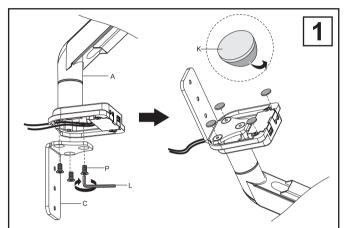


Security Clamp Mount with Universal Security Enclosure & Full Cable Management PAD-LTMUH2E

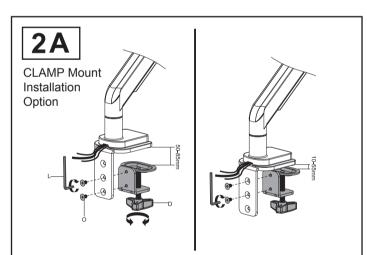
INSTRUCTION MANUAL Thank you for choosing CTA Digital's product. We hope that you will enjoy using it. Please follow the guidelines and instructions as laid out in this instruction manual.



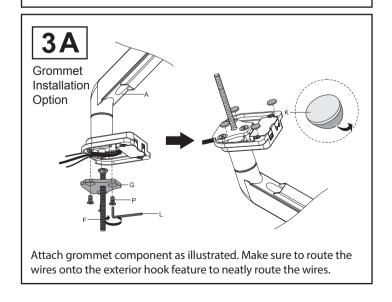
Instructions:

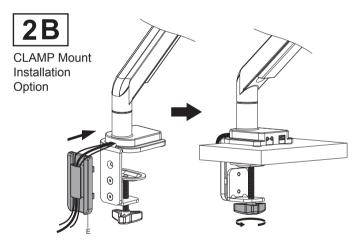


Setup mounting base as illustrated. Be sure to have all the wires pulled out before screwing on the mounting base.

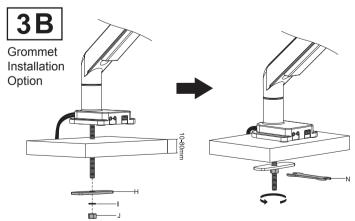


Attach component and clamp down on the table as illustrated. Make sure to route the wires onto the exterior hook feature to neatly route the wires as illustrated.





Attach component and clamp down on table as illustrated.



Attach grommet mounting to table/surface as illustrated.

