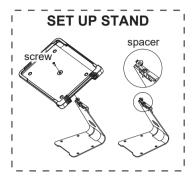


CTA Digital- Innovative Accessories

Product Name: Anti-Theft Case with Stand for iPad 10.2"

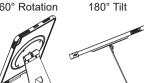
Product Model: PAD-ASCS10

NSTALLATION INSTRUCTIONS

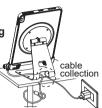


STAND INSTRUCTIONS

360° Rotation

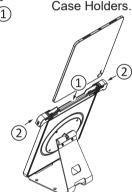


WARNING While rotating the tablet, be careful of entwined cables.



LOCK

- 1 Pull out the Case Holders.
- 2 1. Slide in your iPad Pro.
 - 2. Push back the Case Holders.



- 3 Anchor the cable loop of your security lock around an immovable object.
- Available with various locking solutions in the security slots.



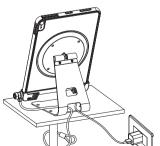
UNLOCK

Remove the lock.









- 2 1. Turn the Case Holders to the top.
 - 2. Pull out the Case Holders.
 - 3. Remove your iPad Pro.



support@ctadigital.com

(718) 963-9845

