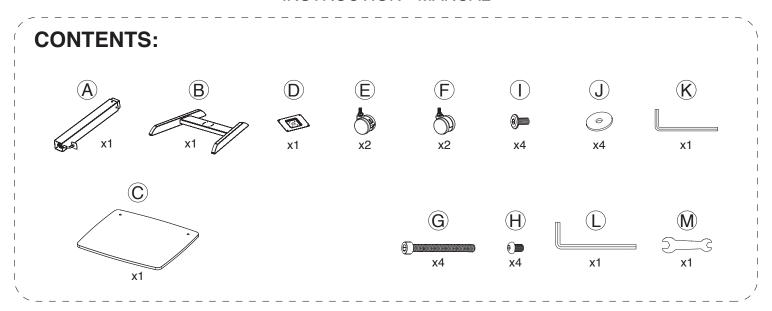


Height-Adjustable Rolling Desk with 2 Grommet VESA Mounts

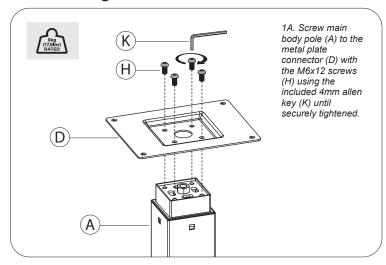
PAD-ARLTD2

INSTRUCTION - MANUAL

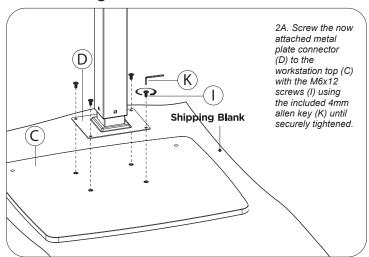


INSTALLATION:

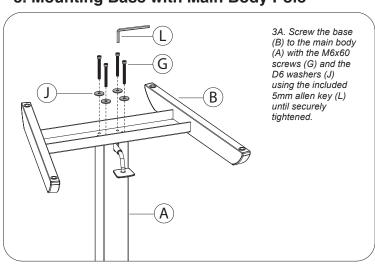
1. Mounting Plate to Workstation Main Pole



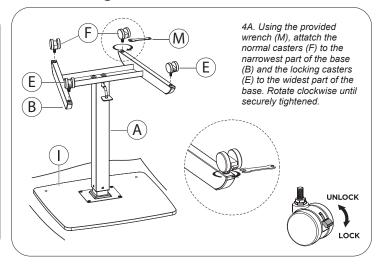
2. Mounting Plate to Underside of Table



3. Mounting Base with Main Body Pole



4. Attaching Wheels to Base



5. Adjusting Workstation Height

5A. Press down on pedal (A) and (C) manually pull or push workstation top (C), either up or down, to adjust desired height. min752~max1122mm/min29.6~max44.2"

6. Attaching Counterbalance Monitor **Arm Component**



7. Attaching Articulating Monitor Arm





Please be sure to fasten all the screws securely before using. Failure to do so may compromise integrity.