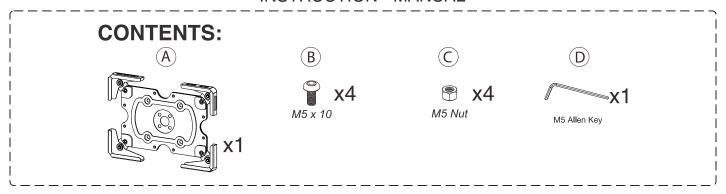


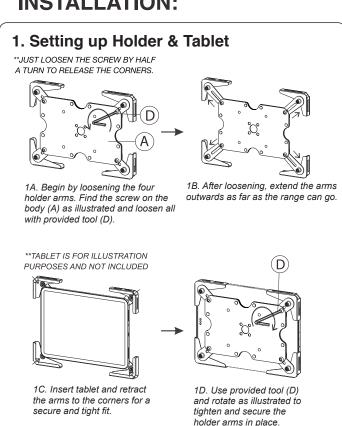
Sleek Universal Holder (Black/White) For 9.7"-12.9" Tablets

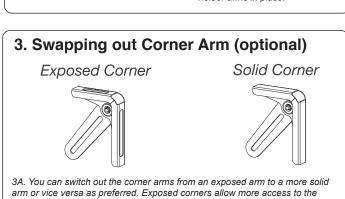
ADD-SUHW / ADD-SUHB

INSTRUCTION - MANUAL

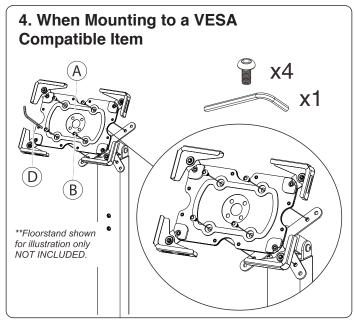


INSTALLATION:





2. Adjusting the Depth 2A. After properly inserting tablet into the holder, use the provided tool to securely fit the tablet with regrards to the depth. Rotate clockwise until securely fastened. Repeat this for all four holder arms at the extruded screw spot as illustrated to the right.



4A. Align VESA holes of tablet holder to that of the VESA compatible item. Rotate from above as illustrated using provided tool (D) and screws (B) until securely fastened. Make sure to do this step BEFORE tablet is inserted.



buttons, ports and openings. Simply unscrew and replace.