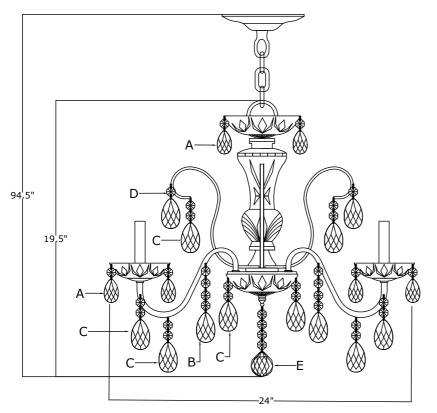
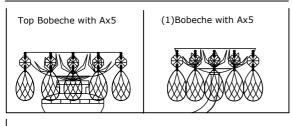
CRYST RAMA



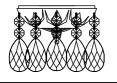
ASSEMBLY INSTRUCTION MODEL # 3025-EB-CL-MWP

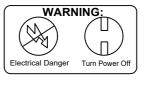


DETAILED ILLUSTRATION



Bottom Bobeche with Cx5





All electrical components must be

installed by a licensed electrician

in accordance with the National

Electric Code and the appropriate

local electrical codes,



You will need 5- Candelabra Base Bulb 40 Watts recommended 60 Watts Max. USE LED BULBS FOR EXTENDED USE

The fixture is Dry rated.

HOW TO INSTALL:

Place the fixture parts on a soft cloth-covered platform before installation of fixture.

- 1. Feed the wire through the scroll and glass column kit. Turn the fixture loop to tighten the scroll onto the frame.
- 2. Place the bottom bobeche and dish over the bottom cover and secure with finial.
- 3. Attach the mounting bar onto the outlet box.
- 4. Decide the desired hanging height and adjust the chain to the correct length.
- 5. Raise the fixture up and do the wire connection. Attach the canopy over the mounting bar and secure with collar ring.
- 6. Slide the bobeche and candle sleeve over the socket.
- 7. Dress the crystal as illustrated.

Crystal Sets

A. 30 Sets.	(1)14mm + AS9-1.5"
B. 5 Sets.	(1)14mm + AS9-2"
C. 20 Sets.	(2)14mm + AS9-2"
D. 5 Sets.	(1)14mm + AS9-2"
E. 1 Piece.	(4)14mm + AS8-40mm Ball

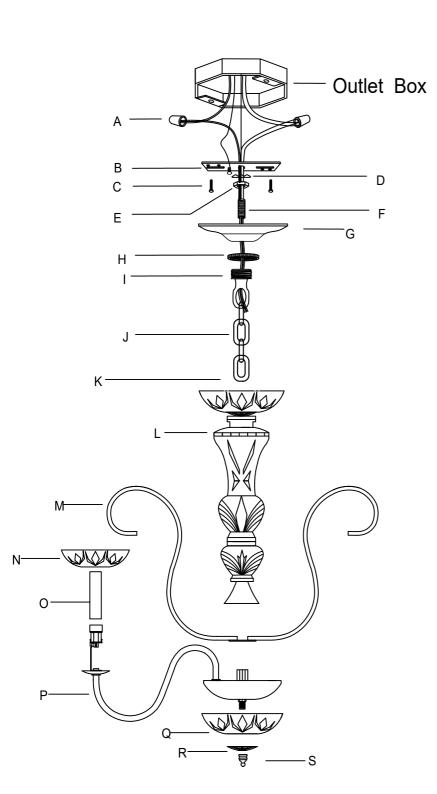
ARNING: This product can expose you to Lead, which is known to the State of California to cause cancer and/or birth defects or reproductive harm. For more information go to www.p65warnings.ca.gov

CRYST RAMA



LIGHTING THE WAY FOR SIXTY YEARS

PART NUMBER MODEL# 3025-EB-CL-MWP



Part Number

Part Numbers

- A. (2)-Wire Connector
- B. (1)-Mounting Bar
- C. (2)-Mounting screw
- D. (1)-Lock washer
- E. (1)-Hex nut
- F. (1)-Nipple
- G. (1)-Canopy (W5"xH1")-XSN3025EBCAN5IN
- H. (1)-Collar ring
- I. (1)-Collar loop
- J. (1)-Chain (4mmx72")
- K. (1)-Fixture loop
- L. (1)-Glass Column Kit Top bobeche;Ø4",5pin,28mm hole -XSN3022EBBOB5PN Glass vase;H6 3/4",Ø3 1/4".
- M. (5)-Scroll-XSN3025EBSCROLL
- N. (5)-Bobeche ; Ø4",5pin,28mm hole -XSN3022EBBOB5PN
- O. (5)-Candle sleeve ; H4"-XSN3025CDL4IN
- P. (5)-Arms
- Q. (1)-Bottom bobeche ; Ø5",5pin,13mm hole -XSN3025EBBOB5PN
- R. (1)-Bottom dish
- S. (1)-Finial-XSN3025EBFIN