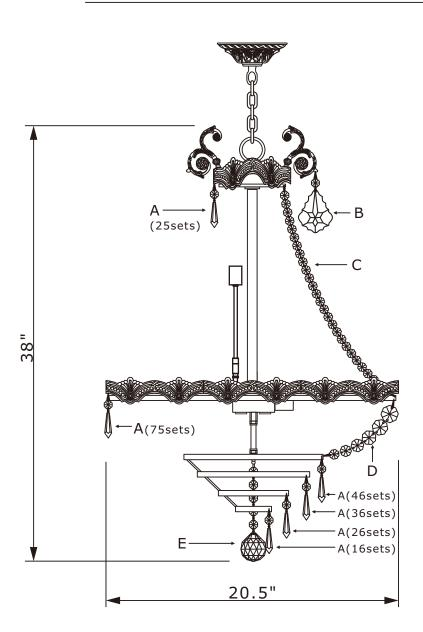




## **ASSEMBLY INSTRUCTION MODEL #1487-HB-CL-MWP**

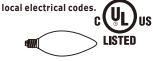


# **DETAILED ILLUSTRATION**

46 Pin holes for A



All electrical components must be installed by a licensed electrician in accordance with the National Electric Code and the appropriate



You will need 8 -Candelabra Base Bulb 40 Watts recommended 60 Watts Max. **USE LED BULBS FOR EXTENDED USE** 

The fixture is dry rated.

#### How to Install

- 1. Do a complete inventory of all parts and components before you start installing.
- 2. After safely attaching fixture into outlet box, install bobeches, bulbs and proceed to connecting the power.
- 3. When you begin to dress the fixture, start with pocket labeled(A)
- 4. IMPORTANT: Apply crystal sets in alphabetical order.

# **Crystal Sets**

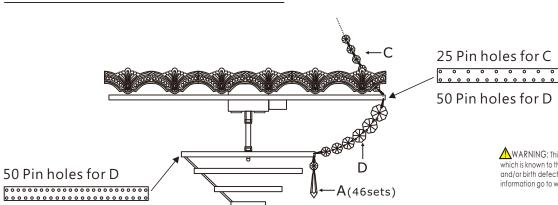
A. 224 Sets. (1)14mm + AS2-1.5" B. 5 Sets. (1)14mm + AS20-3"

C. 25 Sets. (27)14mm

D. 50 Sets. (1)28mm + (1)26mm +

(1)24mm + (1)20mm + (1)18mm + (1)16mm

E. 1 Piece. (5)14mm + AS8-40mm Ball



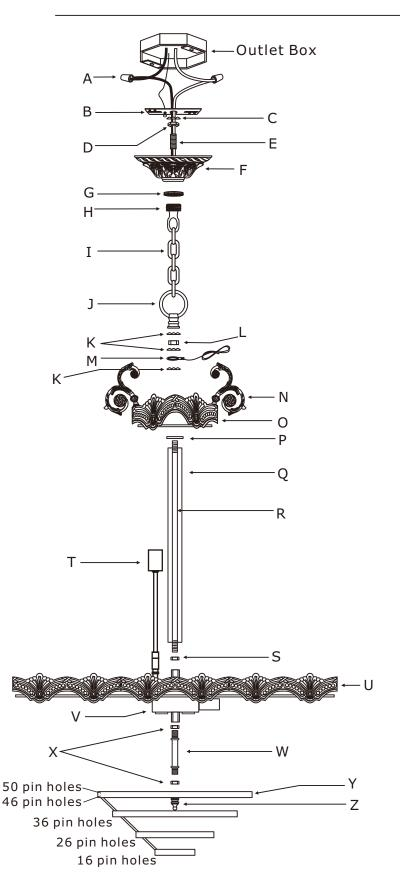
▲WARNING: This product can expose you to Lead, which is known to the State of California to cause cancer and/or birth defects or reproductive harm. For more information go to www.P65warnings.ca.gov





LIGHTING THE WAY FOR SIXTY YEARS

### PART NUMBER MODEL #1487-HB-CL-MWP



# Part Number

### Part Numbers

- A. (2)-Wire Connector
- B. (1)-Mounting Bar
- C. (1)-Lock Washer
- D. (1)-Hex Nut
- E. (1)-Thread
- F. (1)-Canopy (W5"xH1.75") -XSN1483CAN5IN
- G. (1)-Collar Ring
- H. (1)-Collar Loop
- I. (1)-Chain (4mmx72") -XSN1486HBCHA4MM
- J. (1)-Loop
- K. (3)-Washer
- L. (1)-Nut
- M. (1)-Ground Wire
- N. (5)-Scroll
- O. (1)-Top Banding Kit

  Decorative banding;25 pin holes

  Inside metal ring;25 pin holes
- P. (1)-Check Ring
- Q. (1)-ROD;H19 3/4" -XSN1486HBROD19.75IN
- R. (1)-Thread; H20 1/4"
- S. (1)-Nut
- T. (1)-Movable Socket kit; H1 3/4"Thread with socket, H3.5"Thread with socket, H7.5"Thread with socket.
- U. (1)-Main Banding Kit

  Decorative banding,75pin holes
  Inside metal ring,25+50 pin holes
- V. (1)-Center Junction Kit 4"Junction box,3 side sockets; 2 inside sockets.
- W. (1)-Thread; H3"
- X. (2)-Nut
- Y. (1)-4-Tier basket;Ø10.5",H4.5" (50+46)+36+26+16 pin holes
- Z. (1)-Finial-XSN1483HBFIN