

\* Differences according to regions. Display design and accessories may differ from those illustrated above.

Wire Clamper X 3 PCS





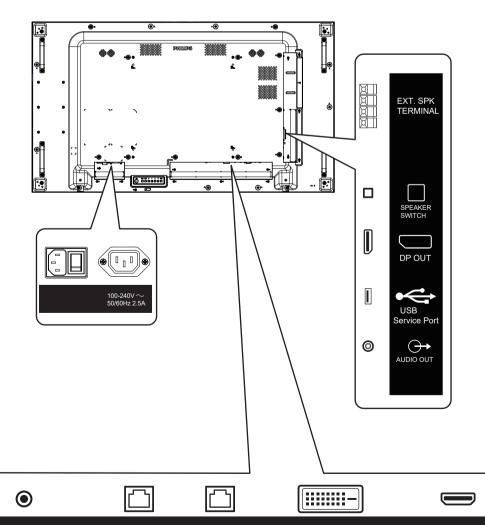
IR IN

AC Switch Cover



Gap Mylar X 3 PCS





Control OUT

DVI IN

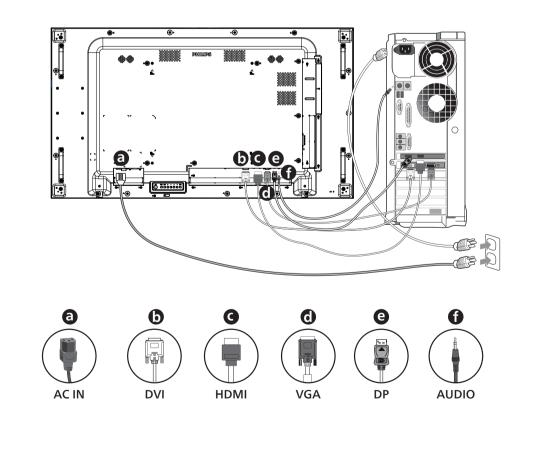


(:::::)

VGA IN

HDMI 2 IN

HDMI 1 IN

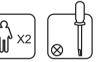


0

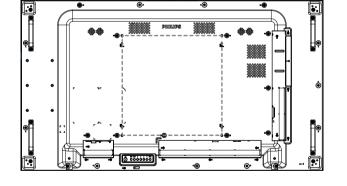
**⊕** 

DP IN PC LINE IN RJ45 IN RJ45 OUT



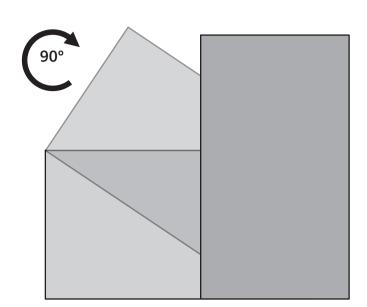




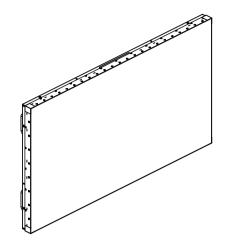


M6 \* (10+X) mm (X=Thickness of Wall mount BKT) 55BDL4107X/55BDL4105X: 400mm x 400mm

## (6) Mounting in Portrait Orientation







## Quick start



For more information, please visit: https://www.philips.com/ppds



Version: V1.02 2023-01-03

TPV USA Corp 6525 Carnegie Blvd #200 Charlotte, NC 28211

2023 © TOP Victory Investments Ltd. All rights reserved.

This product has been manufactured by and is sold under the responsibility of Top Victory Investments Ltd., and Top Victory Investments Ltd. is the warrantor in relation to this product. Philips and the Philips Shield Emblem are registered trademarks of Koninklijke Philips N.V. and are used under license.

Specifications are subject to change without notice.

