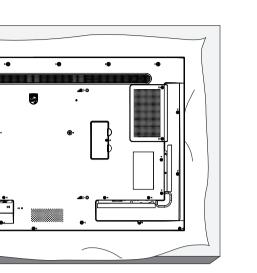
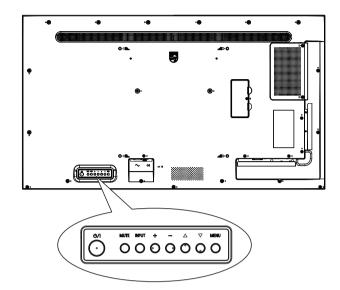


1 Unboxing





2 Control Panel



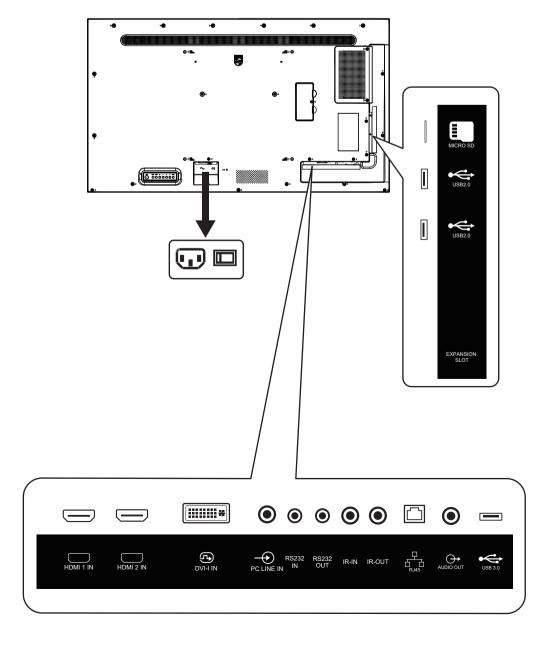
* Differences according to regions. Display design and accessories may differ from those illustrated above.



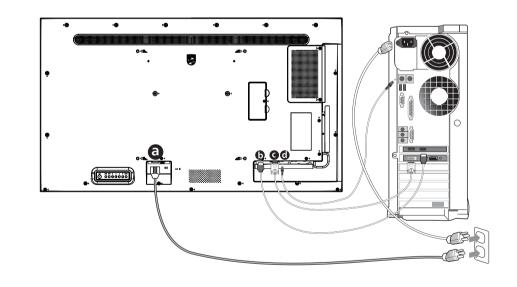


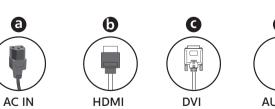






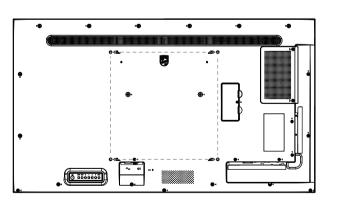
4 Connection





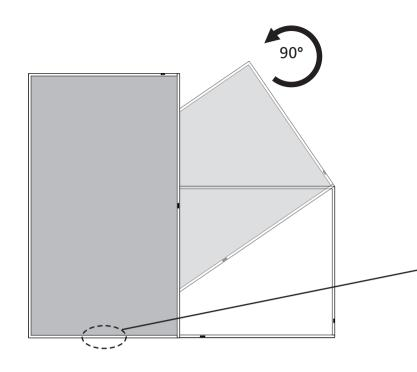
5 Installation

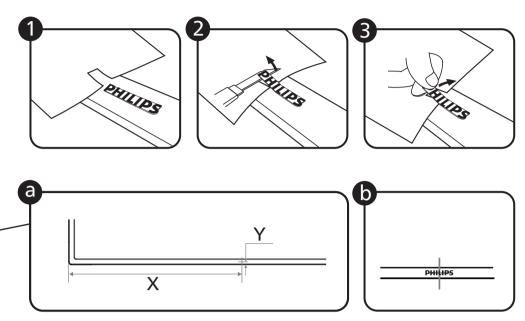




M6 * (10+X) mm (X=Thickness of Wall mount BKT) 43BDL3650Q: 200mm x 200mm 50BDL3650Q: 400mm x 400mm 55BDL3650Q: 400mm x 400mm

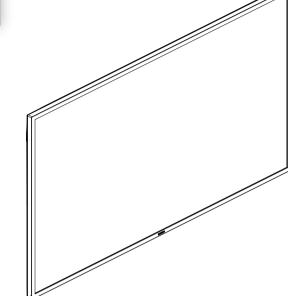
6 Mounting in Portrait Orientation





43BDL3650Q: X=280.6 mm Y=7.4 mm 50BDL3650Q: X=324.5 mm Y=7.9 mm 55BDL3650Q: X=356.3 mm Y=7.4 mm





Quick start



For more information, please visit: https://www.philips.com/ppds



Version: V1.00 2023-01-06

TPV USA Corp 6525 Carnegie Blvd #200 Charlotte, NC 28211 USA

2023 © TOP Victory Investments Ltd. All rights reserved.

This product has been manufactured by and is sold under the responsibility of Top Victory Investments Ltd., and Top Victory Investments Ltd. is the warrantor in relation to this product. Philips and the Philips Shield Emblem are registered trademarks of Koninklijke Philips N.V. and are used under license.

Specifications are subject to change without notice.

