

Ω

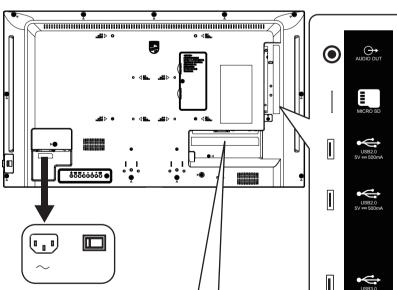
Ψ_hx5

* Differences according to regions. Display design and accessories may differ from those illustrated above.

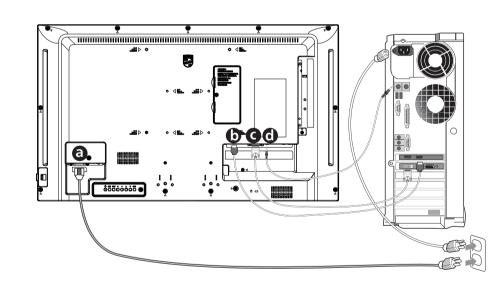


2

) Input/Output Terminals



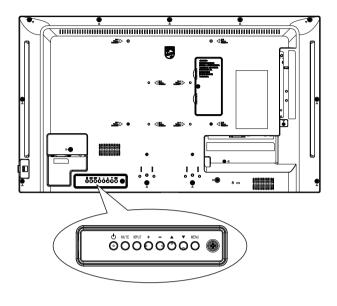
3 Connection



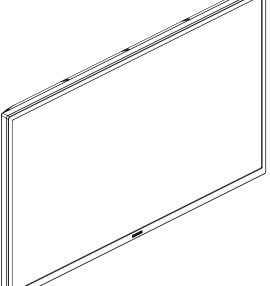
USB30 SV #900mA II IVS V #900mA IV #900mA IV #900mA IV #900mA IV #900mA	Image: Ac in Image: Ac in <td< th=""></td<>
	I
HDMI 1 IN HDMI 2 IN DVI-I IN PC LINE IN IN OUT IR-IN IR-OUT	

I

4) Control Panel





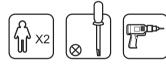


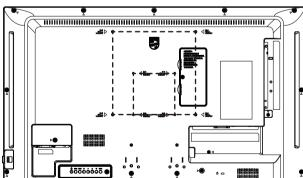
Quick start



For more information, please visit: https://www.philips.com/ppds











 M4 * (10+X) mm (X=Thickness of Wall mount BKT)
32BDL3650Q: 100mm x 100mm 200mm x 200mm

Version: V1.00 2023-01-11

TPV USA Corp 6525 Carnegie Blvd #200 Charlotte, NC 28211 USA

2023 © TOP Victory Investments Ltd. All rights reserved.

This product has been manufactured by and is sold under the responsibility of Top Victory Investments Ltd., and Top Victory Investments Ltd. is the warrantor in relation to this product. Philips and the Philips Shield Emblem are registered trademarks of Koninklijke Philips N.V. and are used under license.

Specifications are subject to change without notice.

