

umbrellas with distinction

## Shadowspec Serenity & Unity 4.0m / 13'2" Octagon



## Clearance Guidelines

The following document gives indications of clearances of the Shadowhub and Rib Tips of the Shadowspec Serenity and Shadowspec Unity umbrellas.

This document refers to the Octagon canopy frame which is available on the Shadowspec Serenity and the Shadowspec Unity Duo

Note: measurements are different depending on what angle you install the umbrella at and the way you look at it - take care when measuring to note the angle of view on the right hand side of the following pages.

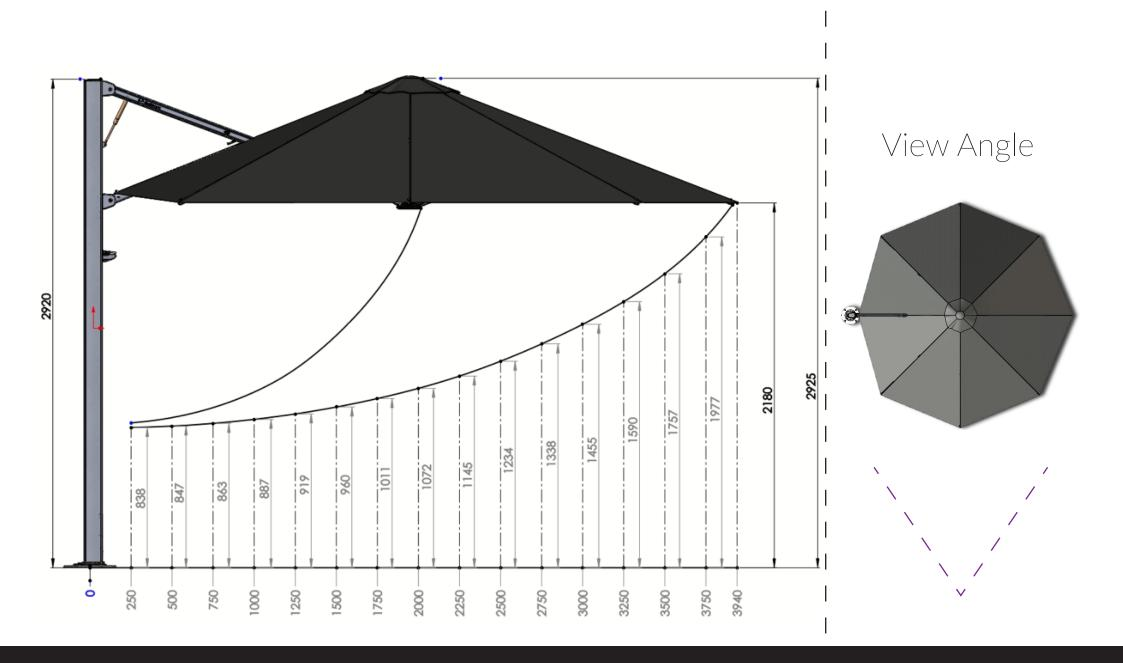
All dimensions are from the centre of the Spigot. Drawings are shown with the Surface Plate mount.

Height references are from the bottom of the Surface Plate as standard.

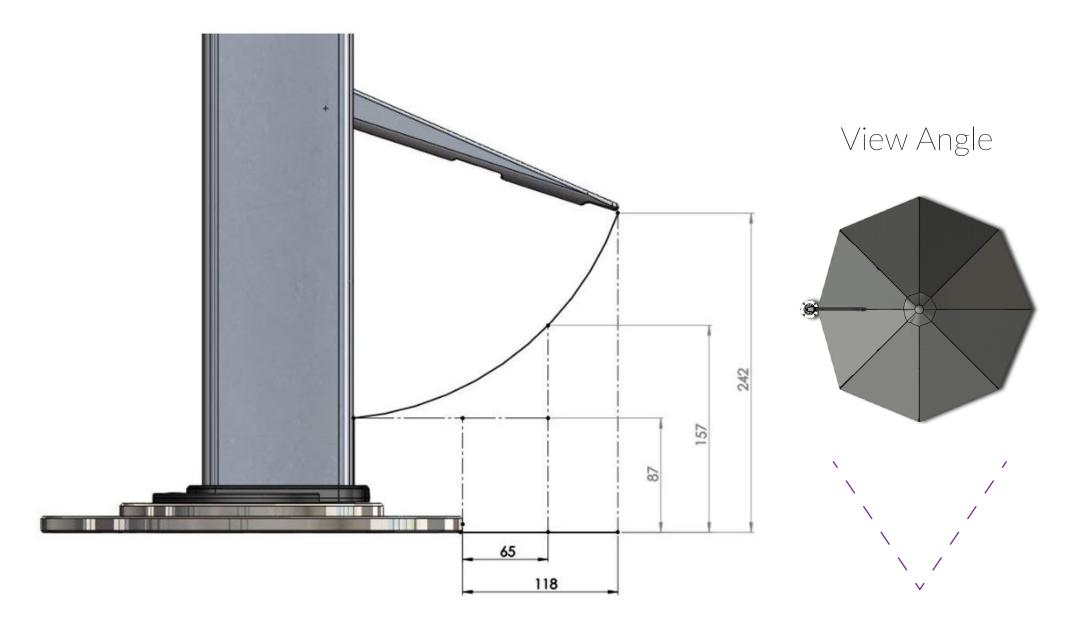
Add additional height for Free-Standing Base: 180mm for Free-Standing Base with feet. 230mm Free-Standing Base with Wheels.

All dimensions are approximate. Please allow 50mm additional clearance when doing height calculations.

For Full Installation Instructions Contact Your Shade Consultant www.shadowspec.com



Shadowspec Serenity & Unity 4.0m / 13'2'' Octagon





Shadowspec Serenity & Unity Lock Lever Clearance

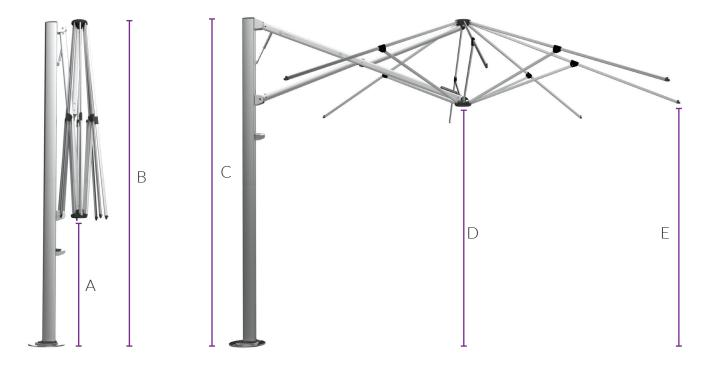


Diagram Legend		4.0m	13'2"	F
Α	Ground to central frame hub when closed*	866mm	2'10''	
В	Total height to top of canopy*	2899mm	9'6''	
С	Height of umbrella to top of mast cap*	2908mm	9'6''	
D	Ground to central frame hub when open*	2128mm	7'0''	$\overline{\mathbf{x}}$
Е	Ground to lower outer edge of canopy*	2172mm	7'2''	
F	Centre of Spigot to outside edge of canopy	3923mm	12'10''	4.0m   13
G	Diagonal from centre of mast to corner	N/A	N/A	4.0111   13

\*Free-Standing Base installations will add 165mm | 6" to the height and surface plates will add 12mm | 1/2" to the height. Adding Free-Standing Base Wheels also will add a further 45-80mm | 2-3". All sizings are +/- 2.5mm | 3/32" and subject to change without notice.