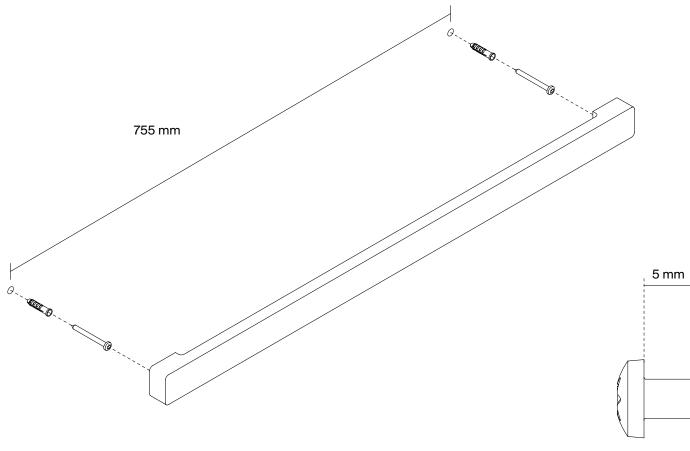
Wall Bar

Assembly Guide

pedestal

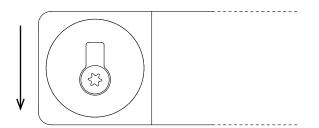
Wall Bar

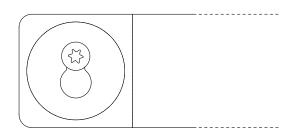


Mark two points, using a ruler and a spirit level. Distance 755 mm.

Drill two holes $\emptyset 6\ mm$, and insert the included wall plugs, then the screws.

The screws should be placed with a distance of approximately 5mm, from the head to the wall.





Place the large hole over the screw and gently push down the Wall Bar until it locks in place. Adjust the screw accordingly to make sure the bar seats securely in the slot.

Parts

- 2 x 5 x 60mm screw
- 2 x 35mm Universal plugs



WARNING!

