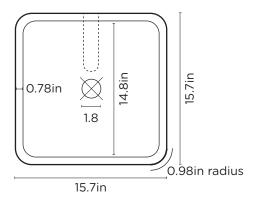




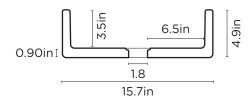
## **Vesl Square**

The Vesl Square is the perfect contemporary solution for your bathroom. Smooth, curved corners and ultra fine concrete elevate your space in pure style.

#### **PLAN VIEW**



#### **SECTION VIEW**



#### **SPECIFICATIONS**

**MATERIAL UHP** Concrete **FINISH** Matte / Low Sheen

WEIGHT 10kg (22lbs)

**DIMENSIONS** L400mm x W400mm x H125mm

(L15in x W15in x H4in)

**BOWL CAPACITY** 13.7L (3.6gal)

**TAP HOLE** N/A **OVERFLOW** N/A **AVAILABLE** 

**WASTE RQD** 32mm (11/4in) or 40mm (11/2in)

Standard (not provided by Nood)

WARRANTY 24 months **WASTE HOLE SIZE** 46mm (1.8in) WALL THICKNESS 12mm (0.47in)

**OPTIONS** Surface Mount / Wall Hung /

Stand

WALL HANG RQD Mount before tiling - to timber

frame or masonry wall.

All dimensions are estimate. We suggest waiting until receiving Nood basins before cutting holes in cabinetry items. Colours of concrete may vary slightly.

#### WALL HUNG BRACKET



8mm aluminium powdercoated. Bracket, fixings, adhesive provided with each wall hung basin purchased.

## L350mm x W300mm x H100mm

(L13.7in x W11.8in x H3.9in)

## **THICKNESS**

Wall Hang Bracket: 8mm (0.3in) L Bracket: 3mm (0.1in)


Wall Hang Bracket: 2.5kg (5.51lbs) L Bracket: <250g (0.5lbs)

#### INSTALLATION

Timber Wall: tiny.cc/udkhlz Masonry Wall: tiny.cc/0gkhlz

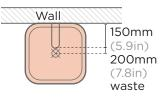
Basin to be mounted after tiling

## **AVAILABLE COLOURS**

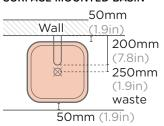


### SUGGESTED TAP / FAUCET **POSITION & LENGTH**

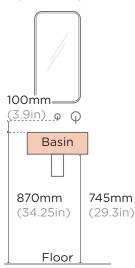
#### WALL HUNG BASIN



#### SURFACE MOUNTED BASIN



## **INSTALL HEIGHT**



# Vesl Square VANITY LAYOUTS



