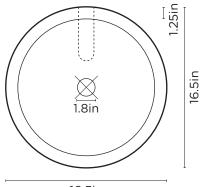


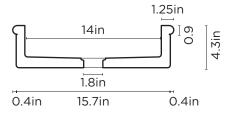


PLAN VIEW



16.5in

SECTION VIEW



# Tubb

Cute and podgy, the curvy Tubb Basin features a bathtub style rim and and the modernistic charm of the 1950s. A design for the true creatives.

## SPECIFICATIONS

MATERIAL	UHP Concrete
FINISH	Matte / Low Sheen
WEIGHT	10kg (22lbs)
DIMENSIONS	<b>D420mm</b> (0.8in) <b>x H110mm</b> (16.54in x H4.53in)
BOWL CAPACITY	8.9L (2.35gal)
TAP HOLE	N/A
OVERFLOW AVAILABLE	N/A
WASTE RQD	32mm (1¼in) or 40mm (1½in) Standard (not provided by Nood)
WARRANTY	24 months
WASTE HOLE SIZE	46mm (1.8in)
WALL THICKNESS	20mm (0.8in)
OPTIONS	Surface Mount / Wall Hung / Stand / Cylinder
WALL HANG RQD	Mount before tiling - to timber frame or masonry wall.

All dimensions are estimate. We suggest waiting until receiving Nood basins before cutting holes in cabinetry items. Colours of concrete may vary slightly.

# WALL HUNG BRACKET



8mm aluminium powdercoated. Bracket, fixings, adhesive provided with each wall hung basin purchased.

#### AVAILABLE COLOURS



L365mm x W300mm x H90mm (L14.3in x W11.8in x H3.5in)

THICKNESS Wall Hang Bracket: 8mm (0.3in) L Bracket: 3mm (0.1in)

WEIGHT Wall Hang Bracket: 1.76kg (3.88lbs) L Bracket: <250g (0.5lbs)

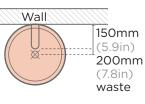
INSTALLATION Timber Wall: tiny.cc/udkhlz Masonry Wall: tiny.cc/0gkhlz

Basin to be mounted after tiling.

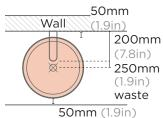


## SUGGESTED TAP / FAUCET **POSITION & LENGTH**

## WALL HUNG BASIN



# SURFACE MOUNTED BASIN





**INSTALL HEIGHT** 

(34.25in)

Floor



