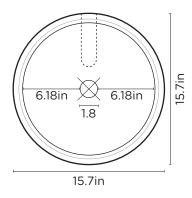
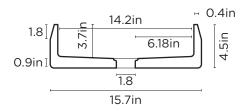




PLAN VIEW



## SECTION VIEW



# **Prism Circle**

A Nood favourite, the alluring Prism Basin features an elegant chamfered edge and breathtaking high strength concrete finish.

# SPECIFICATIONS

MATERIAL	UHP Concrete
FINISH	Matte / Low Sheen
WEIGHT	10kg (22lbs)
DIMENSIONS	<b>D400mm x H115mm</b> (D15.75in x H4.53in)
BOWL CAPACITY	<b>8.9L</b> (2.35gal)
TAP HOLE	N/A
OVERFLOW AVAILABLE	N/A
WASTE RQD	32mm (1¼in) or 40mm (1½in) Standard (not provided by Nood)
WARRANTY	24 months
WASTE HOLE SIZE	46mm (1.8in)
WALL THICKNESS	10mm (0.4in) top edge / 20mm (0.8in) wall
OPTIONS	Surface Mount / Wall Hung / Stand / Cylinder
WALL HANG RQD	Mount before tiling - to timber frame or masonry wall.

All dimensions are estimate. We suggest waiting until receiving Nood basins before cutting holes in cabinetry items. Colours of concrete may vary slightly.

#### WALL HUNG BRACKET



8mm aluminium powdercoated. Bracket, fixings, adhesive provided with each wall hung basin purchased.

#### AVAILABLE COLOURS



# L365mm x W300mm x H90mm (L14.3in x W11.8in x H3.5in)

THICKNESS Wall Hang Bracket: 8mm (0.3in) L Bracket: 3mm (0.1in)

WEIGHT

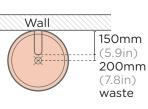
Wall Hang Bracket: 1.76kg (3.88lbs) L Bracket: <250g (0.5lbs)

INSTALLATION Timber Wall: tiny.cc/udkhlz Masonry Wall: tiny.cc/0gkhlz

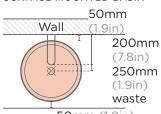
Basin to be mounted after tiling

### SUGGESTED TAP / FAUCET **POSITION & LENGTH**

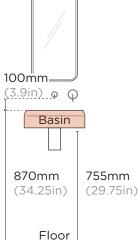
#### WALL HUNG BASIN



#### SURFACE MOUNTED BASIN



# **INSTALL HEIGHT**



50mm (1.9in)



