CLICK TO PREVIEW COLORS FRONT OPEN

PRODUCT DIMENSIONS

Width	$32^{11/16}$ in.	83cm
Height	76 ^{12/16} in.	195cm
Depth	28 ^{15/16} in.	73.5cm
Height Excluding Hinge	76 in.	193cm
Depth Excluding Doors	26 in.	66cm
Depth With Doors Open 90°	60 ^{3/16} in.	152.8cm
Weight	198.4 lbs.	90kg
Total Capacity	21 cu. ft.	382L

ADDITIONAL SPECS

No. of Shelves 3 Glass Shelves

Freestanding Yes

Rated Voltage 115 Volts/60 Hz

Hinge Right
Warranty Terms 1 Year
Energy Star No
Certification CSA
ADA Compliant No

FEATURES:



NO FROS

Prevents frost build-up on the inner walls eliminating the need for periodic manual defrosting.



ADJUSTABLE LEGS

Adjusts to the height of your choosing making it easy to fit your existing cutout.



GARAGE READY

Capable of withstanding extreme weather changes, this freezer is perfect for sheds and garages.



CONVERTIBLE

Conveniently swap between refrigeration and freezing with the press of a button.

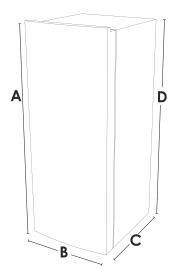
DETAIL

TEMP

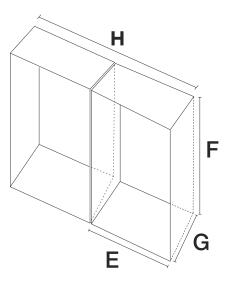
S SEC - IREZ / REF. Light of for REF Mode

INSTALLATION GUIDE

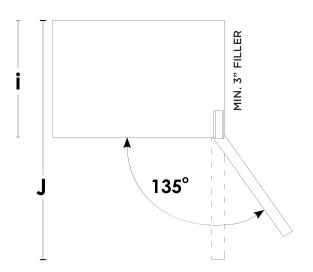
PRODUCT DIMENSIONS



CUT-OUT DIMENSIONS



PLANNED **DIMENSIONS**



POINT	DESCRIPTION	INCHES	СМ
Α	Actual Height	76 12/16	195
В	Actual Width	32 11/16	83
С	Actual Depth	28 ₁ 5/16	73.5
D	Height Excluding Hinge	76	193
E	Cut-Out Width	33 3/16	84.2
F	Cut-Out Height	77	195.5
G	Cut-Out Depth	29 3/16	74.1
Н	Dual Cut-Out Width	66 6/16	168.5
i	Depth Excluding Doors	26	66
J	Depth with Doors Open 90°	60 3/16	152.8

Spec sheets are subject to change without notice. For further questions and more detailed information, please visit www.forteappliances.com