450 SERIES

FRONT





DETAIL



PRODUCT DIMENSIONS

Width	23 ^{3/8} in.	59.4cm
Height	73 in.	185.4cm
Depth	27 in.	68.58cm
Height Excluding Hinge	73 in.	185.4cm
Depth Excluding Doors	24 in.	61.1cm
Depth With Doors Open 90°	49 ^{3/8} in.	125.48cm
Weight	295 lbs.	133.81 Kg
Capacity	11.65 cu. ft.	329.8L
Available Colors	Stainless Steel	

ADDITIONAL SPECS

Refrigeration Capacity	8.26 cu. ft.
Freezer Capacity	3.39 cu. ft.
No. of Shelves	3 Glass Shelves
-reestanding	Yes
Rated Voltage	115V~60Hz
Reversible Hinge	Yes
Warranty Terms	1 Year
Energy Star	Yes
Certfication	E-Star/ETL

FEATURES:



OPEN DOOR ALARM

Alerts you promptly to conserve energy and prevent risk of spoiled food items.



LED LIGHTING

White LED provides a more aesthetic look inside your fridge and limited energy consumption.



REVERSIBLE HINGE

Allows the door to open from the left or right depending on your needs.

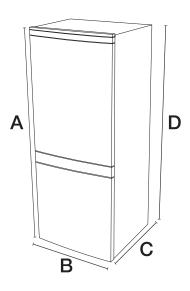


NO FROST

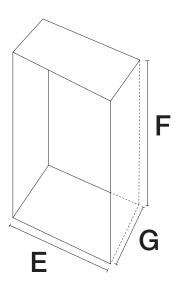
Prevents frost build-up on the inner walls eliminating the need for periodic manual defrosting.

INSTALLATION GUIDE

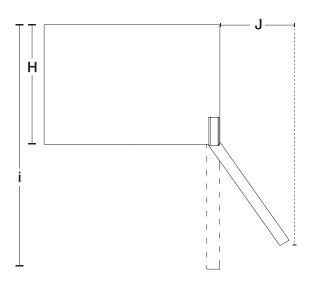
PRODUCT DIMENSIONS



CUT-OUT DIMENSIONS



PLANNED DIMENSIONS



POINT	DESCRIPTION	INCHES	СМ
Α	Actual Height	73	185.4
В	Actual Width	23 3/8	59.4
С	Actual Depth	27	68.5
D	Height Excluding Hinge	73	185.4
E	Cut-Out Width	24 5/8	62.5
F	Cut-Out Height	74 2/8	188.5
G	Cut-Out Depth	25 2/8	64.1
Н	Depth Excluding Doors	24	61.1
I	Depth with Doors Open 90°	49 3/8	125.4

Spec sheets are subject to change without notice. For further questions and more detailed information,