CLICK TO PREVIEW COLORS FRONT OPEN

### PRODUCT DIMENSIONS

32 <sup>11/16</sup> in.	83cm
76 <sup>12/16</sup> in.	195cm
28 <sup>15/16</sup> in.	73.5cm
76 in.	193cm
26 in.	66cm
60 <sup>3/16</sup> in.	152.8cm
198.4 lbs.	90kg
21 cu. ft.	382L
	76 <sup>12/16</sup> in. 28 <sup>15/16</sup> in. 76 in. 26 in. 60 <sup>3/16</sup> in. 198.4 lbs.

# **ADDITIONAL SPECS**

No. of Shelves 3 Glass Shelves

Freestanding Yes

Rated Voltage 115 Volts/60 Hz

Hinge Right
Warranty Terms 1 Year
Energy Star No
Certification CSA
ADA Compliant No

## **FEATURES:**



#### NO FROS

Prevents frost build-up on the inner walls eliminating the need for periodic manual defrosting.



#### ADJUSTABLE LEGS

Adjusts to the height of your choosing making it easy to fit your existing cutout.



#### **GARAGE READY**

Capable of withstanding extreme weather changes, this refrigerator is perfect for sheds and garages.



#### CONVERTIBLE

Conveniently swap between refrigeration and freezing with the press of a button.



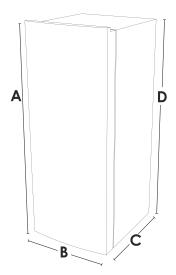
**DETAIL** 

**TEMP** 

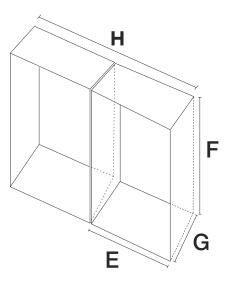
S SEC - INC. DOX -3 SEC - FRZ / REF. Light off for RSF Mode

# INSTALLATION GUIDE

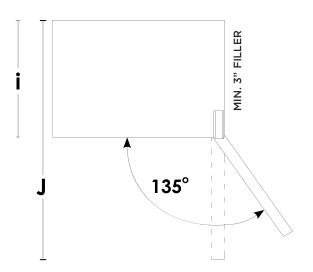
**PRODUCT DIMENSIONS** 



**CUT-OUT DIMENSIONS** 



PLANNED **DIMENSIONS** 



POINT	DESCRIPTION	INCHES	СМ
Α	Actual Height	<b>76</b> 12/16	195
В	Actual Width	<b>32</b> 11/16	83
С	Actual Depth	<b>28</b> <sub>1</sub> 5/16	73.5
D	Height Excluding Hinge	76	193
E	Cut-Out Width	<b>33</b> 3/16	84.2
F	Cut-Out Height	77	195.5
G	Cut-Out Depth	29 3/16	74.1
Н	Dual Cut-Out Width	66 6/16	168.5
i	Depth Excluding Doors	26	66
J	Depth with Doors Open 90°	60 3/16	152.8

Spec sheets are subject to change without notice. For further questions and more detailed information, please visit www.forteappliances.com