

 Prüfbericht-Nr.:
 CN21C87T 001
 Auftrags-Nr.:
 168306493
 Seite 1 von 18

 Test Report No.:
 Order No.:
 Page 1 of 18

Kunden-Referenz-Nr.: N/A Auftragsdatum: 2021-01-26

Client Reference No.: Order date:

Auftraggeber: Shenzhen AtomStack Technologies Co., Ltd.

Client: AB301, New Chabridge Industrial Park, No.3, Baolong 6th Rd., Longgang Dist,

Shenzhen, 518116 Guangdong, P.R. China

Prüfgegenstand: Laser Engraver Module

Test item:

Bezeichnung / Typ-Nr.: A5 10W, A5 20W, A5 30W, A5 40W, A5 50W, A5 Pro 40W, A7 30W, A7 40W

Identification / Type No.:

Auftrags-Inhalt: TÜV Rheinland test report only

Order content:

Prüfgrundlage: IEC 60825-1:2014 (Third Edition)

Test specification:

Wareneingangsdatum: 2021-01-26

Date of receipt:

Prüfmuster-Nr.: A002986105-001, A002986105-002, A002990348-001, A002999980-001 to

Test sample No.: A002990348-001, A002999980-005

Prüfzeitraum: 2021-01-26

Testing period:

Ort der Prüfung: See page 4

Place of testing:

Prüflaboratorium: TÜV Rheinland (Shenzhen) Co.,

Testing laboratory: Ltd.

Prüfergebnis*:

tested by: Jammy Zhang

Test result*:

genehmigt von:

authorized by: Jet Luo
Ausstellungsdatum:

(see photo documentation for details)

Issue date: 2021-03-02

Stellung / Position: Projekthandler/Project Stellung / Position: Sac

handler

Jany Zhong

Sachverständige(r)/Expert

Sonstiges / Other.

Date: 2021-03-02

See page 2

geprüft von:

Datum:

Zustand des Prüfgegenstandes bei Anlieferung: Prüfmuster vollständig und unbeschädigt Condition of the test item at delivery: Test item complete and undamaged

5 = mangelhaft Legende: 1 = sehr gut 3 = befriedigend 4 = ausreichend 2 = qutP(ass) = entspricht o.g. Prüfgrundlage(n) F(ail) = entspricht nicht o.g. Prüfgrundlage(n) N/A = nicht anwendbar N/T = nicht getestet Legend: 1 = very good 2 = good3 = satisfactory4 = sufficient5 = poorN/A = not appliedN/T = not tesP(ass) = passed a.m. test specification(s)F(ail) = failed a.m. test specification(s)

Dieser Prüfbericht bezieht sich nur auf das o.g. Prüfmuster und darf ohne Genehmigung der Prüfstelle nicht auszugsweise vervielfältigt werden. Dieser Bericht berechtigt nicht zur Verwendung eines Prüfzeichens.

This test report only relates to the a. m. test sample. Without permission of the test center this test report is not permitted to be duplicated in extracts. This test report does not entitle to carry any test mark.

Prüfbericht - Produkte Test Report - Products



 Prüfbericht-Nr.:
 CN21C87T 001
 Auftrags-Nr.:
 168306493
 Seite 2 von 18

 Test Report No.:
 Order No.:
 Page 2 of 18

Sonstiges / Other:

This report contains 18 pages including this cover page, 3 pages of national differences (attachment 1), 27 pages of photo documentation (attachment 2).

Page 3 of 18 Report No.: CN21C87T 001

TEST REPORT IEC 60825-1

Safety of laser products - Part 1: Equipment classification and requirements

 Report Number.
 See cover page

 Date of issue.
 See cover page

 Total number of pages.
 See cover page

 Name of Testing Laboratory
 See cover page

preparing the Report.....

See cover page

Applicant's name: See cover page

Address: See cover page

Test specification:

Standard....: See cover page

Test procedure: Type test report

Non-standard test method: N/A

Test Report Form No.: IEC60825_1F

Test Report Form(s) Originator: OVE

Master TRF...... Dated 2019-10-14

Copyright © 2019 IEC System of Conformity Assessment Schemes for Electrotechnical Equipment and Components (IECEE System). All rights reserved.

This publication may be reproduced in whole or in part for non-commercial purposes as long as the IECEE is acknowledged as copyright owner and source of the material. IECEE takes no responsibility for and will not assume liability for damages resulting from the reader's interpretation of the reproduced material due to its placement and context.

If this Test Report Form is used by non-IECEE members, the IECEE/IEC logo and the reference to the CB Scheme procedure shall be removed.

This report is not valid as a CB Test Report unless signed by an approved CB Testing Laboratory and appended to a CB Test Certificate issued by an NCB in accordance with IECEE 02.

General disclaimer:

The test results presented in this report relate only to the object tested.

This report shall not be reproduced, except in full, without the written approval of the Issuing CB Testing Laboratory. The authenticity of this Test Report and its contents can be verified by contacting the NCB, responsible for this Test Report.



Page 4 of 18 Report No.: CN21C87T 001

Test item description::	Laser I	r Engraver Module		
Trade Mark:	ATOM	TOMSTACK, NASUM, ATOMBLEND, DERSECO		
Original Product/Equipment Manufacturer:	Same	as applicant		
Branding Manufacturer(s):				
Model/Type reference:		V, A5 20W, A5 30W, A5 4 A7 40W	40W, A5 50W, A5 Pro 40W, A7	
Ratings::	12Vdc	, 5A; built-in equipment,	Class 4 laser product.	
Responsible Testing Laboratory (as a	pplicat	ole), testing procedure	and testing location(s):	
		TÜV Rheinland (Shenzh	en) Co., Ltd.	
Testing location/ address:		1601 R&D Room, 1602-1604, 17-18F, Building 7 Site C, Vanke Cloud City Phase I, XingKe First Street, Xili Street, Xili Community, Nanshan District, Shenzhen 518052, China		
Tested by (name, function, signature)	:	See cover page		
Approved by (name, function, signatu	ıre):	See cover page		
Testing procedure: CTF Stage 1:				
Testing location/ address				
Tested by (name, function, signature)				
Approved by (name, function, signature)				
Approved by (name, runction, signate				
☐ Testing procedure: CTF Stage 2	:			
Testing location/ address	:			
Tested by (name + signature)	:			
Witnessed by (name, function, signat	ure) .:			
Approved by (name, function, signatu	ıre):			
Testing procedure: CTF Stage 3				
Testing procedure: CTF Stage 4:				
Testing location/ address:				
Tested by (name, function, signature)				
Witnessed by (name, function, signat				
Approved by (name, function, signatu				
Supervised by (name, function, signa	ture) :			

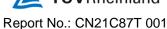
Page 5 of 18

Summary of testing: The equipment was tested to compliance with IEC 60825-1:2014 / EN 60825-1:2014 and it was classified as Class 4 Laser Product. Note: The equipment is a built-in equipment, adequate laser safeguard shall be provided in end product. **Tests performed Testing location:** (name of test and test clause): See cover page Note: Since this is a built-in equipment, the construction shall be evaluated in final system by service person. This is a Class 4 laser product according to TUV R report no.: CN21KLGR 001. **Summary of compliance with National Differences:** List of countries addressed Explanation of used codes: CA=Canada For national differences, see attachment 1 for details. **☐** The product fulfils the requirements of EN 60825-1: 2014. Statement concerning the uncertainty of the measurement systems used for the tests ☐ Internal procedure used for type testing through which traceability of the measuring uncertainty has been established: Procedure number, issue date and title: Calculations leading to the reported values are on file with the NCB and testing laboratory that conducted the testing. Statement not required by the standard used for type testing When determining for test conclusion, measurement uncertainty of tests has been considered.

The determination of the test conclusion is based on IEC Guide 115 in consideration of measurement

uncertainty.

Page 6 of 18



Copy of marking plate:

The artwork below may be only a draft. The use of certification marks on a product must be authorized by the respective NCBs that own these marks.

*A*TOMSTACK

Product Name: Laser Engraver Module

Model: A5 10W

Laser focus mode: Fixed-focus

Power input: 12V 5A

Machine size: 570*600*270mm Weight: 4kg Engraving size: 410*400mm

Wavelength: 405±5nm

Pulse Working: Duration=1ms Frequency=1KHz

Maximum Laser Power: 400mW Compiles with IEC 60825-1:2014

www.atomstack3d.com MADE IN CHINA

Manufactured by: Shenzhen AtomStack Technologies Co., Ltd. AB301, New Chabridge Industrial Park, No.3, Baolong 6th Rd., Longgang Dist., Shenzhen 518116, China 0086-755-89667680

E-mail address: support@atomstack3d.com







*A*TOMSTACK

Product Name: Laser Engraver Module

Model: A5 20W

Laser focus mode: Fixed-focus

Power input: 12V 5A

Machine size: 570*600*270mm Weight: 4kg

Engraving size: 410*400mm

Wavelength: 455±5nm

Pulse Working: Duration=1ms Frequency=1KHz

Maximum Laser Power: 4.5W Compiles with IEC 60825-1:2014

www.atomstack3d.com MADE IN CHINA

Manufactured by: Shenzhen AtomStack Technologies Co., Ltd. AB301, New Chabridge Industrial Park, No.3, Baolong 6th Rd., Longgang Dist., Shenzhen 518116, China

0086-755-89667680

E-mail address: support@atomstack3d.com









Page 7 of 18 Report No.: CN21C87T 001



Product Name: Laser Engraver Module

Model: A5 30W

Laser focus mode: Fixed-focus

Power input: 12V 5A

Machine size: 570*600*270mm Weight: 4kg

Engraving size: 410*400mm

Wavelength: 455±5nm

Pulse Working: Duration=1ms Frequency=1KHz

Maximum Laser Power: 5W Compiles with IEC 60825-1:2014

www.atomstack3d.com MADE IN CHINA

Manufactured by: Shenzhen AtomStack Technologies Co., Ltd. AB301, New Chabridge Industrial Park, No.3, Baolong 6th Rd., Longgang Dist., Shenzhen 518116, China 0086-755-89667680

E-mail address: support@atomstack3d.com









Product Name: Laser Engraver Module

Model: A5 40W

Laser focus mode: Fixed-focus

Power input: 12V 5A

Machine size: 570*600*270mm Weight: 4kg Engraving size: 410*400mm

Wavelength: 455±5nm

Pulse Working: Duration=1ms Frequency=1KHz

Maximum Laser Power: 5W Compiles with IEC 60825-1:2014

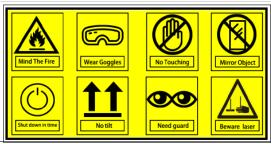
www.atomstack3d.com **MADE IN CHINA**

Manufactured by: Shenzhen AtomStack Technologies Co., Ltd. AB301, New Chabridge Industrial Park, No.3, Baolong 6th Rd., Longgang Dist., Shenzhen 518116, China

E-mail address: support@atomstack3d.com









Product Name: Laser Engraver Module

Model: A5 50W

Laser focus mode: Fixed-focus

Power input: 12V 5A

Machine size: 570*600*270mm Weight: 4kg

Engraving size: 410*400mm

Wavelength: 455±5nm

Pulse Working: Duration=1ms Frequency=1KHz

Maximum Laser Power: 9W

Compiles with IEC 60825-1:2014

www.atomstack3d.com **MADE IN CHINA**

Manufactured by: Shenzhen AtomStack Technologies Co., Ltd. AB301, New Chabridge Industrial Park, No.3, Baolong 6th Rd., Longgang Dist., Shenzhen 518116, China

0086-755-89667680

E-mail address: support@atomstack3d.com







Page 8 of 18 Report No.: CN21C87T 001



Product Name: Laser Engraver Module

Model: A5 Pro 40W

Laser focus mode: Fixed-focus

Power input: 12V 5A

Machine size: 570*600*270mm Weight: 4kg

Engraving size: 410*400mm

Wavelength: 455±5nm

Pulse Working: Duration=1ms Frequency=1KHz

Maximum Laser Power: 5W Compiles with IEC 60825-1:2014

www.atomstack3d.com MADE IN CHINA

Manufactured by: Shenzhen AtomStack Technologies Co., Ltd. AB301, New Chabridge Industrial Park, No.3, Baolong 6th Rd., Longgang Dist., Shenzhen 518116, China 0086-755-89667680

E-mail address: support@atomstack3d.com







ATOMSTACK

Product Name: Laser Engraver Module

Model: A7 30W

Laser focus mode: Fixed-focus

Power input: 12V 5A

Machine size: 570*600*270mm Weight: 4kg

Engraving size: 410*400mm

Wavelength: 455±5nm

Pulse Working: Duration=1ms Frequency=1KHz

Maximum Laser Power: 5W

Compiles with IEC 60825-1:2014

www.atomstack3d.com MADE IN CHINA


Manufactured by: Shenzhen AtomStack Technologies Co., Ltd. AB301, New Chabridge Industrial Park, No.3, Baolong 6th Rd., Longgang Dist., Shenzhen 518116, China

0086-755-89667680

E-mail address: support@atomstack3d.com









Product Name: Laser Engraver Module

Model: A7 40W

Laser focus mode: Fixed-focus

Power input: 12V 5A

Machine size: 570*600*270mm Weight: 4kg

Engraving size: 410*400mm

Wavelength: 455±5nm

Pulse Working: Duration=1ms Frequency=1KHz

Maximum Laser Power: 5W Compiles with IEC 60825-1:2014

www.atomstack3d.com MADE IN CHINA

Manufactured by: Shenzhen AtomStack Technologies Co., Ltd. AB301, New Chabridge Industrial Park, No.3, Baolong 6th Rd., Longgang Dist., Shenzhen 518116, China

0086-755-89667680

E-mail address: support@atomstack3d.com







Note: since similar rating label used, only above models with trademark ATOMSTACK listed to represents all similar ones.

Page 9 of 18

Test item particulars:	
Classification of installation and use:	Class III
Supply Connection:	Supplied by AC/DC adapter
:	
Possible test case verdicts:	
- test case does not apply to the test object:	N/A
- test object does meet the requirement:	P (Pass)
- test object does not meet the requirement:	F (Fail)
Testing:	
Date of receipt of test item:	See cover page
Date (s) of performance of tests:	See cover page
General remarks:	
"(See Enclosure #)" refers to additional information ap "(See appended table)" refers to a table appended to the	
Throughout this report a \square comma / \boxtimes point is u	sed as the decimal separator.
Manufacturer's Declaration per sub-clause 4.2.5 of	IECEE 02:
The application for obtaining a CB Test Certificate includes more than one factory location and a declaration from the Manufacturer stating that the sample(s) submitted for evaluation is (are) representative of the products from each factory has been provided	☐ Yes ☐ Not applicable
When differences exist; they shall be identified in the	ne General product information section.
Name and address of factory (ies):	Shenzhen AtomStack Technologies Co., Ltd.
	AB301, New Chabridge Industrial Park, No.3,Baolong 6th Rd., Longgang Dist, Shenzhen, 518116 Guangdong, P.R. China

General product information:

The device is a built-in Laser Engraver Module, it can used for carving and slicing, also emitted either continuous wavelength laser or pulse wavelength laser during normal use.

The equipment contains a 455nm wavelength laser diode, it is a Class 4 laser product, adequate laser safeguard shall be provided in end product according to the user manual.

This product contains power supply unit, control box, DC motors, sliding track, cables and laser module.

The laser module was approved and classified as Class 4 laser product, see TUV R report no.: CN21KLGR 001 for detail.

All models are identical except for sliding track (see attachment 1 for details) and laser module (see table A for details).

	Page 10 of 18 Report No.: CN21C87			1C87T 001
	IEC 60825-1			
Clause	Requirement + Test		Result - Remark	Verdict

4	CLASSIFICATION PRINCIPLES		
4.3	Classification rules		
4.3 a	Radiation of a single wavelength		Р
4.3 b	Radiation of multiple wavelengths		N/A
	Laser product emits at two or more wavelengths shown as additive in Table 1		N/A
	Laser product emits at two or more wavelengths not shown as additive in Table 1		N/A
4.3 c	Radiation from extended sources (see 5.4.3)		N/A
4.3 d	Non-uniform, non-circular or multiple apparent source		N/A
4.3 e	Time bases		
	1) 0,25 s		N/A
	2) 100 s		Р
	3) 30000 s		N/A
4.3 f	Repetitively pulsed or modulated lasers	Continuous radiation considered only since the product is a Class 4 laser product.	N/A
	1) Any single pulse		N/A
	2) Average power for pulse trains		N/A
	3) Pulse duration t ≤ T _i : Number of pulses N and C ₅ :		N/A
	3) Pulse duration t > T _i		N/A
4.4	Laser products designed to function as conventional lamps.	Not such laser products.	N/A
	α measured at 200 mm distance from closest point of human access (α > 5 mrad).		N/A
	Un-weighted radiance L measured at 200 mm distance (comparison with $L_T = 1 \text{ MWm}^{-2}\text{sr}^{-1}/\alpha$) under reasonably foreseeable single fault conditions.		N/A

	Page 11 of 18	Report No.: CN2	1C87T (
	IEC 60825-1		
Clause	Requirement + Test	Result - Remark	Verdict
	Evaluation of emission according to IEC 62471 series (optional):		N/A
	Standard applied (IEC 62471 series):		
	Risk Group:		
	Labelling:		
	Classification of product based on accessible laser radiation (if no laser radiation accessible: Class 1).		
5	DETERMINATION OF THE ACCESSIBLE EMISSIC PRODUCT CLASSIFICATION	ON LEVEL and	
5.1	Tests	Details see appended table.	
	Compliance under reasonably foreseeable single fault conditions.	The product is classified as Class 4 laser product, then there is no necessary to consider the foreseeable single fault conditions.	N/A
5.3	Determination of the class of the laser product:	Not applicable.	
	For Class 1C: vertical safety standard applied with requirements for Class 1C.		
5.4	Measurement geometry		
5.4.1	General		
5.4.2	Default (simplified) evaluation	Default method is applied	Р
	Conditions applied:	100mm	Р
	Aperture diameter:	7mm	Р
	Reference point ::	Laser aperture.	Р
	Measurement distance: (for each condition)	See details in measurement section.	Р
5.4.3	Evaluation condition for extended sources		N/A
	Conditions applied:		N/A
	Most restrictive position: (distance from reference point)		N/A
	Angular subtense of the apparent source α and $C_6\colon$ (for each condition)	_	N/A
5.4.3 a	Aperture diameters (for each condition):		N/A
5.4.3 b	Angle of acceptance (for each condition)		N/A

Measured accessible laser radiation and comparison with AEL:

Evaluated in TUV R report no.: CN21KLGR 001 and Classified as Class 4 laser product.

Page 12 of 18 Report No.: CN21C8			1C87T 001	
IEC 60825-1				
Clause	Requirement + Test		Result - Remark	Verdict

6	ENGINEERING SPECIFICATIONS		N/A
6.2	Protective housing		
6.2.1	General		
	Protective housing prevents access to energy levels in excess of the AEL for Class 1.	Built-in equipment, shall be evaluated in end product.	N/A
	Protective housing prevents access to energy levels equivalent to Class 4 and withstands exposures under reasonably foreseeable single fault conditions.	Built-in equipment, shall be evaluated in end product.	N/A
	Maintenance of Class 1, 1C, 1M, 2, 2M, or 3R (access to emissions of Class 3B or 4 is prevented).		N/A
	Maintenance of Class 3B product (access to emission of Class 4 is prevented).		N/A
6.2.2	Service	Built-in equipment, shall be evaluated in end product.	N/A
6.2.3	Removable laser system (laser system complies with requirements of Clauses 6 and 7).	Built-in equipment, shall be evaluated in end product.	N/A
6.3	Access panels and safety interlocks	,	
6.3.1	Panel is intended to be removed during operation (or maintenance) and would give access to higher energy levels (see Table 13).	Built-in equipment, shall be evaluated in end product.	N/A
	Accessible emission (after removal of the panel) corresponds to product Class (designated by "X" in Table 13)	Built-in equipment, shall be evaluated in end product.	N/A
	Emission through the opening if interlocked panel of Class 1, 1C, 1M, 2, or 2M is removed (Emission < AEL of Class 1M or 2M).		N/A
	Emission through the opening if interlocked panel of Class 3R, 3B, or 4 is removed (Emission < AEL of Class 3R).	Built-in equipment, shall be evaluated in end product.	N/A
	Requirements regarding reasonably foreseeable single fault condition.	Built-in equipment, shall be evaluated in end product.	N/A
6.3.2	Override mechanism	No such devices provided.	N/A
	Behaviour of override in operation when the panel is replaced.		N/A
	Visible or audible warning for override mode.		N/A
6.4	Remote interlock connector	Built-in equipment, shall be evaluated in end product.	N/A
6.5	Manual reset	Built-in equipment, shall be evaluated in end product.	N/A

	Page 13 of 18	Report No.: CN	
	IEC 60825-1		
Clause	Requirement + Test	Result - Remark	Verdict
6.6	Key control	Built-in equipment, shall be evaluated in end product.	N/A
6.7	Laser radiation emission warning		
6.7.1	Laser product is a 3R (λ <400 nm; λ >700 nm), 1C, 3B or 4 laser systems.	Built-in equipment, shall be evaluated in end product.	N/A
6.7.2	Audible or visible warning.	Built-in equipment, shall be evaluated in end product.	N/A
	Warning is failsafe or redundant.		N/A
	Viewing of the visible warning does not require exposure to emissions > AEL for Class 1M and 2M.		N/A
6.7.3	Operational control and laser aperture are provided with a warning device when they are separated more than 2 m from warning device.	Built-in equipment, shall be evaluated in end product.	N/A
6.7.4	Visible indication of output aperture if laser emission may be distributed through more than one output.	Built-in equipment, shall be evaluated in end product.	N/A
6.7.5	Switch for handheld Class 3R device must be depressed for emission (in lieu of emission indicator).		N/A
6.8	Beam stop or attenuator	Built-in equipment, shall be evaluated in end product.	N/A
6.9	Controls	Built-in equipment, shall be evaluated in end product.	N/A
6.10	Viewing optics		N/A
	a) Human access to laser radiation in excess of Class 1M prevented when the shutter is opened or attenuation varied.		N/A
	b) Opening of the shutter or variation of the attenuation prevented when exposure to laser radiation in excess of Class 1M is possible.		N/A
6.11	Scanning safeguard	No scanning safeguard.	N/A
6.12	Safeguard for Class 1C products		N/A
	 a) Human access to laser radiation in excess of AEL for Class 1 measured under Condition 3 is prevented. 		N/A
	b) Human access to laser radiation in excess of AEL for Class 3B measured through 3,5 mm aperture at 5 mm distance from applicator is prevented.		N/A
6.13	Walk-in access	1	N/A
	a) Means provided so that any person inside the housing can prevent activation of Class 3B or 4 laser hazards.		N/A

Page 14 of 18

	IEC 60825-1				
Clause	Requirement + Test	Result - Remark	Verdict		
	b) A warning device provides adequate warning of emission to any person within the housing.		N/A		
	c) Where "walk-in" access during operation is intended or reasonably foreseeable, emission of laser radiation that is equivalent to Class 3B or 4 while someone is present inside the enclosure of Class 1, Class 2 or Class 3R product is prevented by engineering means.		N/A		
6.14	Environmental conditions				
	- climatic conditions	The climatic conditions are considered for laser safety evaluation and there is no influence to the laser safety result.	N/A		
	- vibration and shock		N/A		
6.15	Protection against other hazards				
6.15.1	Non-optical hazards (product safety standard)	Not evaluated in this report	N/A		
	- electrical hazards;		N/A		
	- excessive temperature;		N/A		
	- spread of fire from the equipment;		N/A		
	- sound and ultrasonics;		N/A		
	- harmful substances;		N/A		
	- explosion;		N/A		
6.15.2	Collateral radiation	No collateral radiation.	N/A		
6.16	Power limiting circuit	No power limiting circuit.	N/A		

7	LABELLING		
7.1	General		
	Labels durable, permanently affixed		Р
	Labels clearly visible	See copying of marking.	Р
	Reading of labels is possible without exposure to laser radiation in excess of AEL for Class 1.		Р
	Colour combination	See copying of marking.	Р
	Labelling impractical due to the size or design of the product.		N/A
	Warning label – Hazard symbol (Figure 3)	See copying of marking.	Р
7.2 - 7.7	Text on explanatory label or pictogram (laser class, warning text)	See copying of marking.	Р

	Page 15 of 18	Report No.: CN	N21C87T 0		
	IEC 60825-1				
Clause	Requirement + Test	Result - Remark	Verdict		
7.8	Aperture label	See copying of marking.	Р		
7.9	Radiation output and standards information				
	Max output of laser radiation:	See copying of marking.	Р		
	Pulse duration:	See copying of marking.	Р		
	Emitted wavelength(s):	See copying of marking.	Р		
	Name and publication date of the standard:	See copying of marking.	Р		
7.10	Labels for access panels	•			
7.10.1 a) – f)	Labels for panels - warning wording used:	Built-in equipment, shall be evaluated in end product.	N/A		
7.10.2	Labels for safety interlocked panels - Warning wording used:	Built-in equipment, shall be evaluated in end product.	N/A		
7.11	Warning for invisible laser radiation:		N/A		
7.12	Warning for visible laser radiation:	Built-in equipment, shall be evaluated in end product.	N/A		
7.13	Warning for potential hazard to the skin or anterior parts of the eye - warning wording used:	Built-in equipment, shall be evaluated in end product.	N/A		

8	OTHER INFORMATIONAL REQUIREMENTS	OTHER INFORMATIONAL REQUIREMENTS	
8.1	Information for the user		
	a) adequate instructions for assembly, maintenance and safe use and description of the classification limitations, if appropriate.	Adequate laser safety related informaiton and instructions are provided in product manual.	Р
	b) additional warning for Class 1M and 2M		N/A
	c) laser beam parameters for radiation above the AEL of Class 1		
	Wavelength:	455±5nm	Р
	Beam divergence:		N/A
	Pulse pattern (pulse duration, repetition rate,)	Pulse duration=1ms, frequency=1KHz	Р
	Maximum power or energy output: :	Adequate laser safety related informaiton and instructions are provided in product manual.	Р
	d) safety instruction for embedded laser products and other incorporated laser products.		Р

Page 16 of 18 Report No.: CN21C					
	IEC 60825-1				
Clause	Requirement + Test	Result - Remark	Verdict		
	e) MPE and NOHD for Class 3B and 4 laser products; For collimated beam Class 1M and 2M lasers the extended NOHD (ENOHD).	Built-in equipment, shall be evaluated in end product.	N/A		
	f) information for the selection of eye protection.		Р		
	g) reproduction of all required labels and warnings.		Р		
	h) location of laser apertures		Р		
	i) list of controls, adjustments of procedures for operation and maintenance - and warning statement.		Р		
	j) information (compatibility requirements) about laser energy source if not incorporated.		N/A		
	k) additional warning for Class 1, 1M, 2, 2M, and 3R regarding skin or corneal burns.	Class 4 laser	N/A		
	I) Information for Class 1C products (e.g. warning that repeated application may pose a risk).		N/A		
8.2	Purchasing and service information	Provided in the laser generator manual	Р		
	a) safety classification of each laser product stated in all descriptive material (e.g. brochures).	Provided in the laser generator manual	Р		
	b) adequate instructions for servicing available:	Provided in the laser generator	Р		
	 warnings and precautions regarding exposure of laser emission above Class 1 	manual			
	maintenance schedule				
	 list of controls and procedures that could increase accessible emissions 				
	description of displaceable parts				
	protective procedures for service personnel				
	 reproduction of labels and hazard warnings 				

9	ADDITIONAL REQUIREMENTS FOR SPECIFIC LASER PRODUCTS		
9.1	Applicable other parts of the standard series IEC 60825		
	IEC 60825-2 (Safety of optical communication systems)		N/A
	IEC 60825-4 (Laser guards)		N/A
	IEC 60825-12 (Safety of free space optical communication systems used for transmission of information)		N/A



	Page 17 of 18	Report No.: CN	21C87T 00		
	IEC 60825-1				
Clause	Requirement + Test	Result - Remark	Verdict		
9.2	Medical laser products: Class 3B and Class 4 medical laser products comply with IEC 60601-2-22		N/A		
9.3	Laser processing machines: Comply with IEC/ISO 11553 series.		N/A		
9.4	Electric toys: Comply with IEC 62115		N/A		
9.5	Consumer electronic products: Comply with IEC 60950 (IT-equipment) or IEC 60065 (AV equipment)		N/A		

Page 18 of 18

Report No.: CN21C87T 001

Table A TAB	BLE: Critical com	ponents inform	nation		
Object / part No.	Manufacturer/ trademark	Type / model	Technical data	Standard	Mark(s) of conformity ¹⁾
Laser module For model: A5 10W	Shenzhen AtomStack Technologies Co., Ltd.	L10	Input: DC12V, Current: max. 3A, Power: 400mW, wavelength: 450-460nm, Class 4 (declared by manufacturer)	IEC 60825- 1:2014 EN 60825- 1:2014	TUV R report no.: CN21KLGR 001
Laser module For model: A5 Pro 40W	Shenzhen AtomStack Technologies Co., Ltd.	L20	Input: DC12V, Current: max. 3A, Power: 5W, wavelength: 450-460nm, Class 4	IEC 60825- 1:2014 EN 60825- 1:2014	TUV R report no.: CN21KLGR 001
Laser module For model: A5 30W	Shenzhen AtomStack Technologies Co., Ltd.	L30	Input: DC12V, Current: max. 3A, Power: 5W, wavelength: 450-460nm, Class 4	IEC 60825- 1:2014 EN 60825- 1:2014	TUV R report no.: CN21KLGR 001
Laser module For model: A5 40W	Shenzhen AtomStack Technologies Co., Ltd.	L40 (with red plastic cover)	Input: DC12V, Current: max. 3A, Power: 5W, wavelength: 450-460nm, Class 4	IEC 60825- 1:2014 EN 60825- 1:2014	TUV R report no.: CN21KLGR 001
Laser module For model: A5 20W	Shenzhen AtomStack Technologies Co., Ltd.	L40 (with green plastic cover)	Input: DC12V, Current: max. 3A, Power: 5W, wavelength: 450-460nm, Class 4	IEC 60825- 1:2014 EN 60825- 1:2014	TUV R report no.: CN21KLGR 001
Laser module For model: A5 50W	Shenzhen AtomStack Technologies Co., Ltd.	L50	Input: DC12V, Current: max. 3A, Power: 9W, wavelength: 450-460nm, Class 4	IEC 60825- 1:2014 EN 60825- 1:2014	TUV R report no.: CN21KLGR 001
Laser module For model: A7 30W	Shenzhen AtomStack Technologies Co., Ltd.	M30	Input: DC12V, Current: max. 3A, Power: 5W, wavelength: 450-460nm, Class 4	IEC 60825- 1:2014 EN 60825- 1:2014	TUV R report no.: CN21KLGR 001
Laser module For model: A7 40W	Shenzhen AtomStack Technologies Co., Ltd.	M40	Input: DC12V, Current: max. 3A, Power: 5W, wavelength: 450-460nm, Class 4	IEC 60825- 1:2014 EN 60825- 1:2014	TUV R report no.: CN21KLGR 001

Table 1: List of test equipment used

Equipment No.	Measurement / testing	Model	Range used	Calibration due date



Attachment 1 Report No.: CN21C87T 001

IEC60825_1E ATTACHMENT				
Clause	Requirement + Test		Result - Remark	Verdict

ATTACHMENT TO TEST REPORT IEC 60825-1, Ed. 3 (2014) CANADIAN NATIONAL DIFFERENCES

Safety of laser products

- Part 1: Equipment classification and requirements

Attachment Form No. CA_ND_IEC60825_1F

Attachment Originator..... CSA Group

Master Attachment Date 2019-03-08

Copyright © 2019 IEC System for Conformity Testing and Certification of Electrical Equipment (IECEE), Geneva, Switzerland. All rights reserved.

	National Differences		_
	Canadian deviations: Replace all references to "IEC 60825-1" with: "CAN/CSA E60825-1"	Replaced	Р
1	Scope and object In the eighth paragraph, replace "IEC 62115" with: "CSA C22.2 No. 149" Add the following paragraph at the end of the clause: This Standard covers the above-noted products that are intended to be installed or used in accordance with CSA C22.1, Canadian Electrical Code, Part I.		Р
2	Normative references Where reference is made to CSA Group publications, such reference shall be considered to refer to the latest edition and all amendments published to that edition. This Standard refers to the following publications, and the years shown indicate the latest editions available at the time of printing:	Considered	Р
	CSA Group C22.1-15 Canadian Electrical Code, Pa CAN/CSA-C22.2 No. 0-10 (R2015) General requirer Code, Part II	ments — Canadian Electrical	_
	C22.2 No. 0.8-12 Safety functions incorporating electronic technology		
	C22.2 No. 149-72 (R2013) Electrically operated toys C22.2 No. 173-M1983 (R2014) Transformers for toy and hobby use		
	The following National Standards of Canada, published by CSA Group, are adoptions of IEC Standards. The requirements of these CSA Group Standards shall take precedence over the International Standards on which they are based; any reference within CAN/CSA-E60825-1 to the International Standards shall be replaced by a reference to the equivalent Canadian Standard.	and hobby use	N/A



Page 2 of 3

Attachment 1 Report No.: CN21C87T 001

	IEC60825_1E ATTACHM	IENT	
Clause	Requirement + Test	Result - Remark	Verdict
	Any reference to International Standards that are adopted as National Standards of Canada subsequent to the publication of CAN/CSA-E60825-1 shall be replaced by the relevant National Standard of Canada.		
	CAN/CSA-C22.2 No. 60065:03 (R2013) Audio, vide apparatus — Safety requirements	o and similar electronic	_
	CAN/CSA-C22.2 No. 60079-0:11 Explosive atmospl General requirements	heres — Part 0: Equipment —	
	CAN/CSA-C22.2 No. 60601-2 series of Standards N Part 2: Particular requirements	Medical electrical equipment —	
	CAN/CSA-C22.2 No. 60601-2-22:08 (R2014) Medic 2-22: Particular requirements for basic safety and excosmetic, therapeutic and diagnostic laser equipments	ssential performance of surgical,	
	CAN/CSA-C22.2 No. 60950-1:07 (R2012) Information Safety — Part 1: General requirements	on technology equipment —	
	CAN/CSA-C22.2 No. 61010-1:12 Safety requirement measurement, control, and laboratory use — Part 1:	nts for electrical equipment for : General requirements	
	CAN/CSA-C22.2 No. 62368-1:14 Audio/video, inforr technology equipment — Part 1: Safety requirement		
	CAN/CSA-C22.2 No. 62471:12 Photobiological safe	ety of lamps and lamp systems	
	CAN/CSA-E60335-2 series of Standards Safety of F Appliances — Part 2	Household and Similar Electrical	
4.1A	General requirements Products covered by the scope of this Standard are also subject to the requirements of CAN/CSA-C22.2 No. 0.		Р
5.1	Tests In the second and third paragraphs, replace "IEC 61508" with: "CSA C22.2 No. 0.8"	Replaced	Р
5.3	Determination of the class of the laser product In the second paragraph of Item b), replace the last sentence with the following: The laser product can be assigned to Class 1C only if it also complies with a set of safety requirements for Class 1C laser products that can be found in an applicable Canadian CSA C22.2 vertical Standard.		N/A
6.3.1	In the fourth paragraph, replace "IEC product safety standard" with: "Canadian product safety standard"	Replaced	Р
6.12	Safeguard for Class 1C products In the second paragraph, replace "IEC 61508" with: "CSA C22.2 No. 0.8"	Class 4 laser	N/A
7.1	General	Should be evaluated in end product.	N/A



Page 3 of 3

Attachment 1 Report No.: CN21C87T 001

IEC60825_1E ATTACHMENT				
Clause	Requirement + Test		Result - Remark	Verdict

	Add the following paragraph: In Canada, all warning and caution texts shall be listed in English and French.		
9.4	Electric toys Replace "IEC 62115" with: "CSA C22.2 No. 149 or CSA C22.2 No. 173"		N/A
9.5	Consumer electronic products Add the following at the end of the clause: or to CAN/CSA-C22.2 No. 62368-1.		N/A
C.2.6	Class 3R Replace the note with the following: NOTE Compared to ocular MPE values as well as AEL values for Class 1, 1M, 2, 2M and 3R specified in the second edition of IEC 60825-1, the respective values in the third edition of IEC 60825-1 were decreased for some single-pulsed point sources, but increased for most repetitively pulsed sources, and also increased for most pulsed extended sources; reduction factors (safety margins) in these values were changed correspondingly. Consequently, some pulsed products that were classified as Class 3R under IEC Edition 2 are Class 2 under IEC Edition 3, and some pulsed products that were classified as Class 3B under IEC Edition 2 are Class 3R under IEC Edition 3. For the latter, there is less practical experience available regarding the risk for injury as it exists for CW sources with collimated beams with powers up to 5 mW being used for many years as alignment lasers.	Class 4 laser	N/A
C.2.9	Note on nomenclature Replace the last sentence of the second paragraph with the following: The "B" for Class 3B has historical origins, as in a previous version of this Standard (CAN/CSA-E60825-1:03), a Class 3A existed, which had a similar meaning to what is now Class 1M and Class 2M.	Class 4 laser	N/A

----- END REPORT -----



Report No.: CN21C87T 001

Page 1 of 27

Product: Laser Engraver Module



Figure 1. Overall view of models A7 30W, A7 40W




Figure 2. Overall view of models A7 30W, A7 40W

TÜVRheinland®

Page 2 of 27 Report No.: CN21C87T 001

<u>Product:</u> Laser Engraver Module



Figure 3. Laser Label of model A7 40W



Figure 4. Laser Label of model A7 30W

TÜVRheinland®

Page 3 of 27 Report No.: CN21C87T 001

<u>Product:</u> Laser Engraver Module




Figure 5. Laser aperture of model A7 40W




Figure 6. Laser aperture of model A7 30W

TÜVRheinland®

Page 4 of 27 Report No.: CN21C87T 001

<u>Product:</u> Laser Engraver Module




Figure 7. Laser aperture marking of model A7 40W




Figure 8. Laser aperture marking of model A7 30W



Page 5 of 27 Report No.: CN21C87T 001

<u>Product:</u> Laser Engraver Module



Figure 9. Label of models A7 40W, A7 30W



Figure 10. Overall view of model A5 10W



Page 6 of 27 Report No.: CN21C87T 001

<u>Product:</u> Laser Engraver Module




Figure 11. Overall view of model A5 10W




Figure 12. Overall view of model A5 10W

TÜVRheinland®

Page 7 of 27 Report No.: CN21C87T 001

Product: Laser Engraver Module



Figure 13. Laser label of model A5 10W




Figure 14. Laser aperture marking of model A5 10W



Page 8 of 27 Report No.: CN21C87T 001

<u>Product:</u> Laser Engraver Module




Figure 15. Laser aperture of model A5 10W



Figure 16. Label of model A5 10W



Page 9 of 27 Report No.: CN21C87T 001

<u>Product:</u> Laser Engraver Module




Figure 17. Overall view of model A5 50W




Figure 18. Overall view of model A5 50W



Page 10 of 27 Report No.: CN21C87T 001

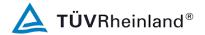
<u>Product:</u> Laser Engraver Module



Figure 19. Overall view of model A5 50W



Figure 20. Laser label of model A5 50W



Page 11 of 27 Report No.: CN21C87T 001

<u>Product:</u> Laser Engraver Module




Figure 21. Laser aperture marking of model A5 50W




Figure 22. Laser aperture of model A5 50W



Page 12 of 27 Report No.: CN21C87T 001

<u>Product:</u> Laser Engraver Module



Figure 23. Label of model A5 50W




Figure 24. Overall view of model A5 Pro 40W



Page 13 of 27 Report No.: CN21C87T 001

<u>Product:</u> Laser Engraver Module




Figure 25. Overall view of model A5 Pro 40W



Figure 26. Overall view of model A5 Pro 40W



Page 14 of 27 Report No.: CN21C87T 001

<u>Product:</u> Laser Engraver Module



Figure 27. Laser label of model A5 Pro 40W




Figure 28. Laser aperture marking of model A5 Pro 40W



Page 15 of 27 Report No.: CN21C87T 001

<u>Product:</u> Laser Engraver Module




Figure 29. Laser aperture of model A5 Pro 40W



Figure 30. Label of model A5 Pro 40W



Report No.: CN21C87T 001

Page 16 of 27

<u>Product:</u> Laser Engraver Module




Figure 31. Overall view of model A5 30W




Figure 32. Overall view of model A5 30W

TÜVRheinland®

Page 17 of 27 Report No.: CN21C87T 001

<u>Product:</u> Laser Engraver Module



Figure 33. Overall view of model A5 30W



Figure 34. Laser label of model A5 30W



Page 18 of 27 Report No.: CN21C87T 001

<u>Product:</u> Laser Engraver Module




Figure 35. Laser aperture of model A5 30W





Figure 36. Laser aperture marking of model A5 30W



Page 19 of 27 Report No.: CN21C87T 001

<u>Product:</u> Laser Engraver Module



Figure 37. Label of model A5 30W



Figure 38. Overall view of model A5 40W



Page 20 of 27 Report No.: CN21C87T 001

<u>Product:</u> Laser Engraver Module




Figure 39. Overall view of model A5 40W




Figure 40. Overall view of model A5 40W

TÜVRheinland®

Page 21 of 27 Report No.: CN21C87T 001

<u>Product:</u> Laser Engraver Module



Figure 41. Laser label of model A5 40W




Figure 42. Laser aperture marking of model A5 40W



Page 22 of 27 Report No.: CN21C87T 001

<u>Product:</u> Laser Engraver Module




Figure 43. Laser aperture of model A5 40W



Figure 44. Label of model A5 40W



Page 23 of 27 Report No.: CN21C87T 001

<u>Product:</u> Laser Engraver Module



Figure 45. Overall view of model A5 20W




Figure 46. Overall view of model A5 20W



Page 24 of 27 Report No.: CN21C87T 001

<u>Product:</u> Laser Engraver Module



Figure 47. Overall view of model A5 20W



Figure 48. Laser label of model A5 20W



Page 25 of 27 Report No.: CN21C87T 001

<u>Product:</u> Laser Engraver Module




Figure 49. Laser aperture marking of model A5 20W




Figure 50. Laser aperture of model A5 20W



Page 26 of 27 Report No.: CN21C87T 001

Product: Laser Engraver Module



Figure 51. Label of model A5 20W



Figure 52. Accessory



Page 27 of 27 Report No.: CN21C87T 001

<u>Product:</u> Laser Engraver Module



Figure 53. Rating label of AC adapter