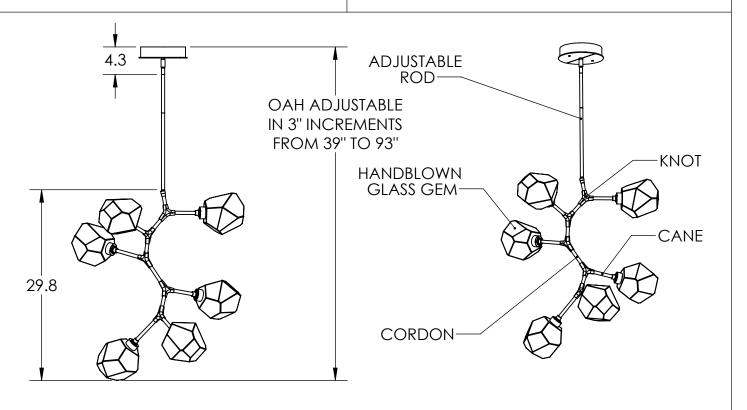
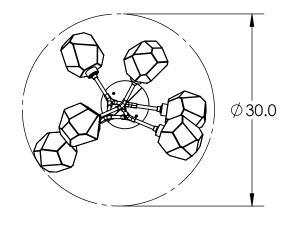
HAMMERTONSTUDIO[®]

SPECIFICATION DRAWING

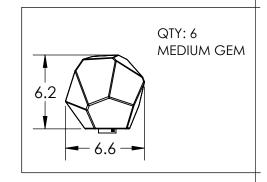
Collection: GEM Product #: CHB0039-VA





DIMENSIONS OF THE FIXTURE MAY VARY BASED ON POSITION OF KNOTS

Canopy Mounting Detail



All dimensions are shown in inches unless otherwise stated. Visit <u>hammertonstudio.com</u> for product options.

10/4/2019 (A)

| Mounting Packet: T | Weight(lbs.): 27 | Electri | cal Type: | LED | CC | T: 2700 K |
|---|------------------|---------------------------------------|-----------|--------------------|--------|--------------|
| UL Location: DRY | | Elec. (| Qty: 6 | Wattage: | : 16 \ | Voltage: 120 |
| Finish: SEE WEB SITE FOR OPTIONS | | Source | e Lumens: | :Ambient: | 1080 | Down: |
| Top Diffuser: CLOSED GLASS | | Dimmable: Forward/Reverse Phase To 1% | | | | |
| Bottom Diffuser: CLOSED GLASS | | | 93+ | Power Factor: >0.9 | | |
| All fixtures created by Hammerton are handcrafted by artisans. Dimensions may yary up to 7/8" | | | | | | |

All fixtures created by Hammerton are handcrafted by artisans. Dimensions may vary up to 7/8".

© Copyright 2019. All rights in design, detail or invention of this drawing are reserved as the property of Hammerton. Any imitation or adaptation without written consent is strictly prohibited.

Hammerton Inc. 217 Wright Brothers Dr. Salt Lake City, UT 84116 (801)973-8095

