

customerservice@arnsberg.com

www.arnsberg.com

ASSEMBLY INSTRUCTIONS

Benjamin Franklin

527480101/02

Technical Data

Power: 2. 5 W

Operating Voltage: DC 3.7 V

• Luminous flux 200LM

LED PHILIP 3014 / 22 PCS

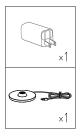
Lithium Battery: 18650/2200 MAH*2

Charge: 6-8 hrsWork time: 10 hrs

Class: II

Safety type: IP54

Parts Included





CSA / UL Safety Requirements

CSA/UL requires that these IMPORTANT SAFETY INSTRUCTION be listed:



Care Instructions

Arnsberg suggests using only a micro fiber cleaning cloth to clean this fixture. If required, a slightly damp cleaning cloth may be used to spot clean. Do not use common household cleaners on this fixture, as the final finish may be damaged as a result. Enjoy your new Arnsberg fixture.



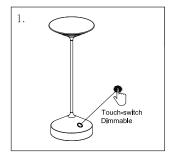
www.arnsberg.com

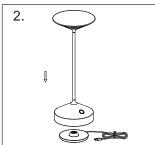
ASSEMBLY INSTRUCTIONS

Benjamin Franklin

527480101/02

Assembly:





This lamp is equipped with safety overcharge protection.

Operating

- 1. Before the first use, please lift the silicone protective cover to charge the lamp.
- 2. Charge for 6 hours until the indicator light is green.
- 3. Tap button to turn on/off
- 4. Press and hold button to dim light gradually.
- 5. When the lamp's battery is low, the lamp will turn off.
- 6. Place lamp on charging base for re charge.