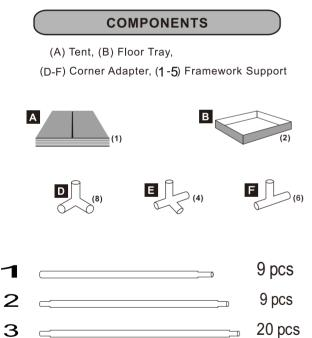
ASSEMBLY GUIDE



Assembly Instructions

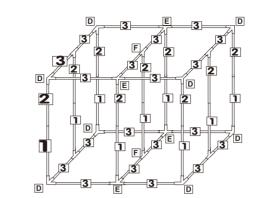
For Tent Size : 240x240x200-230cm 295x295x200-230cm



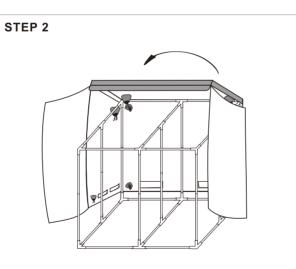
4 pcs

4 pcs

STEP 1



Assemble frame as above show .



Unzip all zippers of the tent cover all the way. Gently pull up the top of tent shell on the frame make sure all corners are squarely in place. Having a helper makes this process easier.

STEP 3

Pull the bottom of tent shell to cover the base of tent frame propertly. Put all hanging bars on the top of frame.

