
veradek — outdoor

outdoor kitchen series counter square instructions





parts and components





Piece

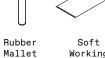


4-Way Connector Piece

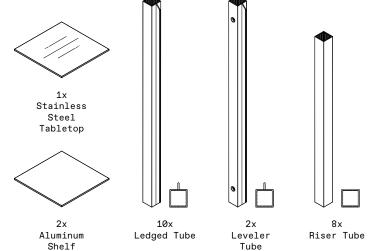
Not Included Leveling Feet

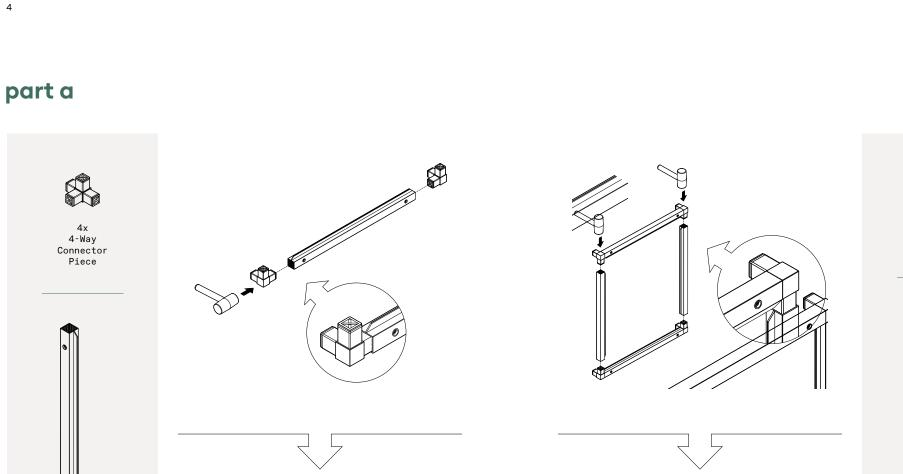
J

4x



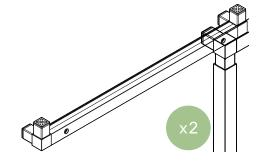
Working Surface

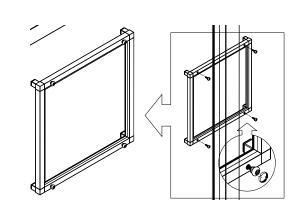






2x Leveler Tube





4x Leveling Feet

٩

5

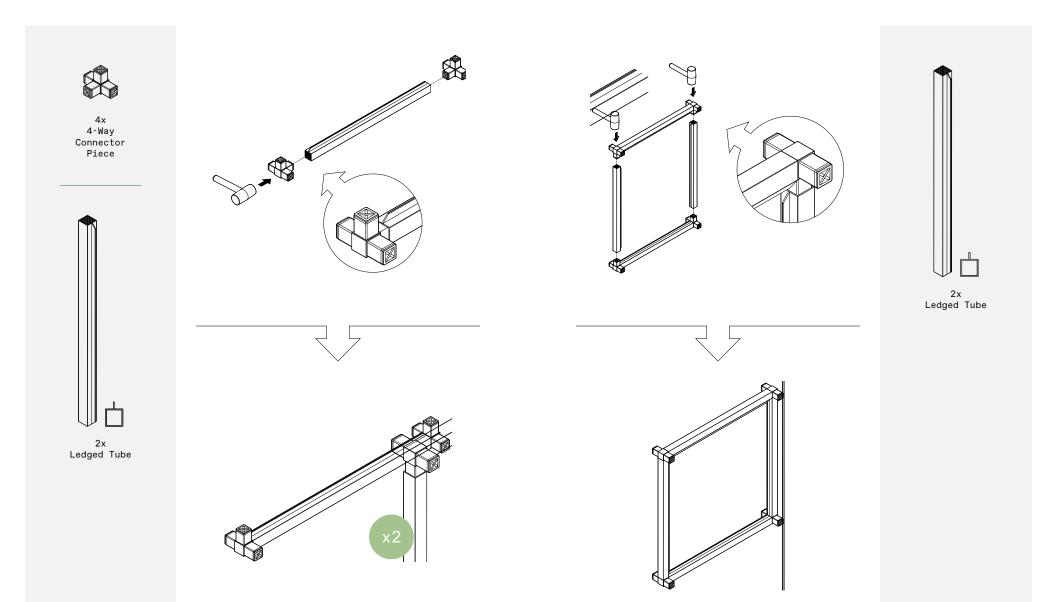
part b



2x Ledged Tube

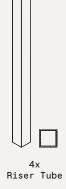
part c

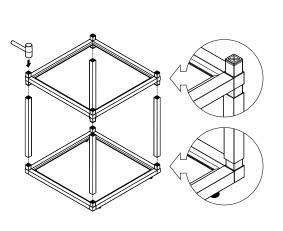


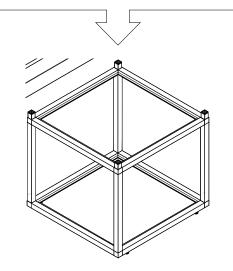


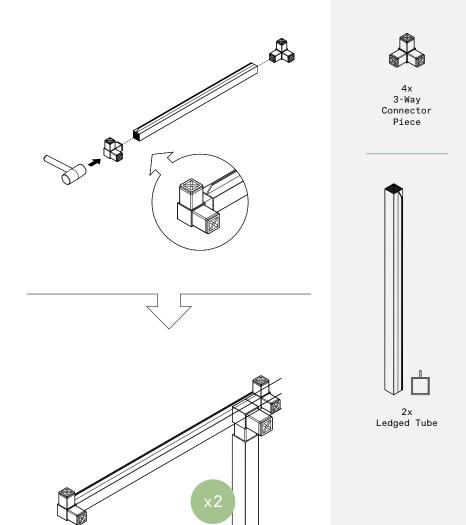
part e







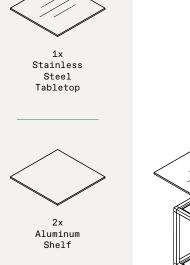


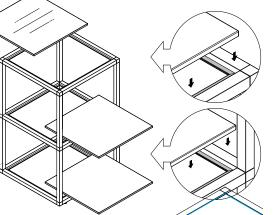


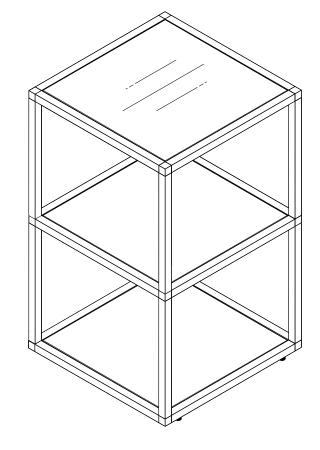
4x Riser Tube 2x Ledged Tube

part i









assemble.

<u>arrange.</u> transform.





your living space extended.

about the outdoor kitchen series

The outdoors are meant to be enjoyed, and that's why we created the Outdoor Kitchen Series! All Outdoor Kitchen Series products are

modular by design to fit together seamlessly and keep entertaining simple, easy, and worry-free. Made from sturdy, durable aluminum food-grade stainless steel countertops, and held together with our quick connecting corner joints that make assembly a breeze. As with all Veradek Outdoor products, the Outdoor Kitchen Series is weather resistant to stand the test of time. Long gone are the days of shuffling through the screen door with platters in hand; it's time to start the party outdoors!

01 Bar Cart - 02 Counter Square - 03 Counter Sink -04 Grill Cabinet - 05 Counter Long



V

0

<u>meet you</u> <u>outside.</u>

veradek — outdoor