block series railing planter instructions







parts and components



4x

Slider

Bolt



4x

Cap

Nut



4x

Screw



4x Hex Nut







Phillips Screwdriver



Soft Working Surface

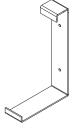


Leveling Bar

1x Planter



2x Railing Bracket



2x Planter Bracket

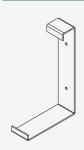


Sliding Bracket

part a



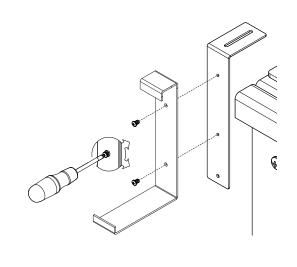
4x Screw

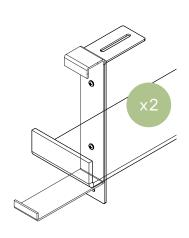


2x Planter Bracket

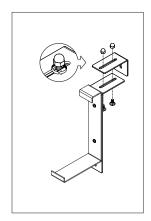


2x Railing Bracket





part b



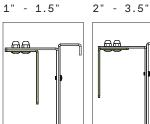




The mounting bracket can be configured in a small, medium, or large orientation to be mounted on railings 1" to 5.5" wide.

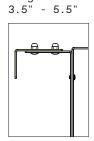
Please mount brackets based on your specific mounting needs.

Medium



Small





Large



4x Cap Nut

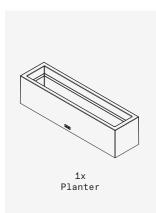


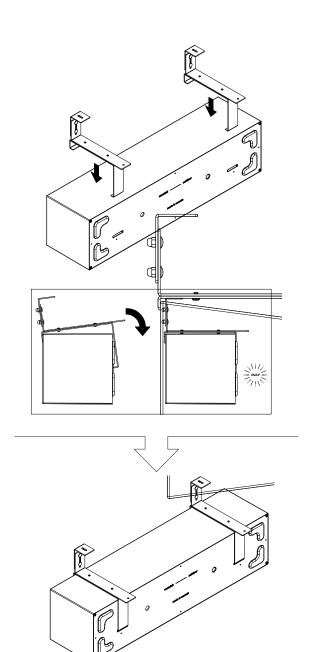
4x Slider Bolt



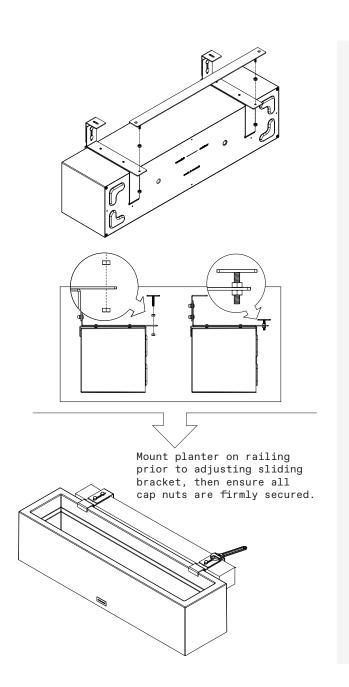
2x Sliding Bracket

part c






part d



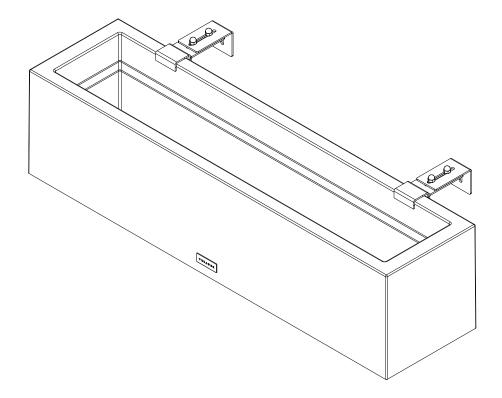


4x Hex Nut



1x Leveling Bar

completed



assemble. arrange. transform.

your living space extended.





about the block series

Block Series planters are not only artfully designed but are also built with quality that you can see and feel.

Constructed from durable polypropylene, all Block Series planters are fully insulated and protected with a strong finish. Block Series planters are crack-proof and are designed to be left outdoors year-round in both commercial and residential settings. Pair your Block Series planter with our Drip Trays to prevent water runoff or even bring your planters indoors!

meet you outside.