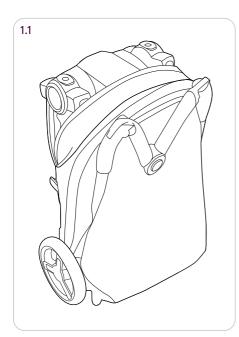
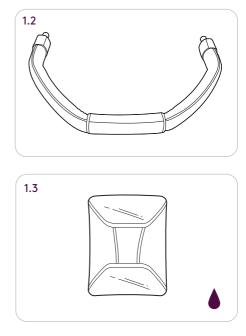


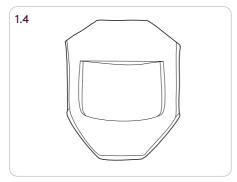
# Jet

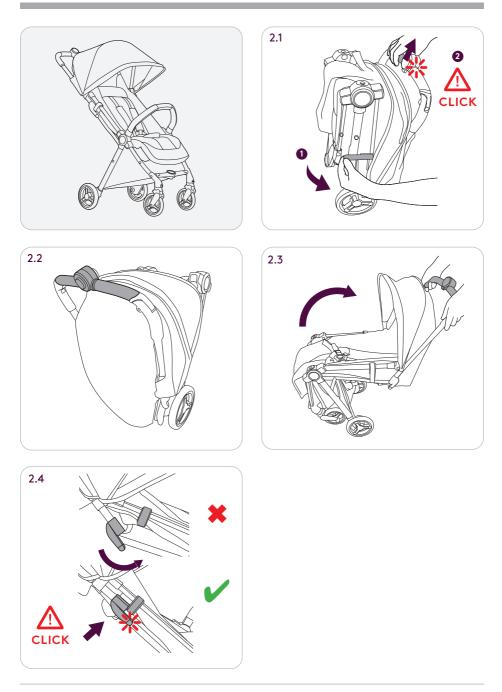
Silver Cross

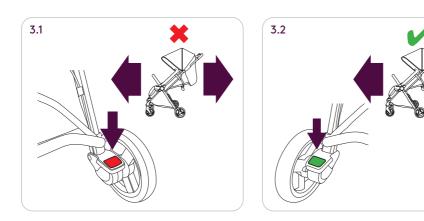
#### **IMPORTANT** – READ THE INSTRUCTIONS CAREFULLY BEFORE USE AND KEEP FOR FUTURE REFERENCE



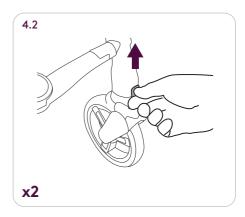


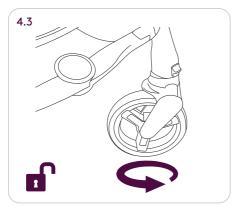


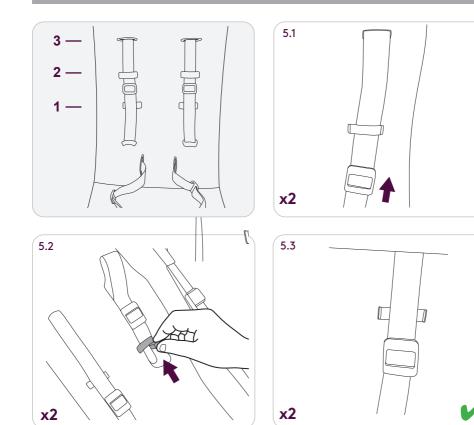


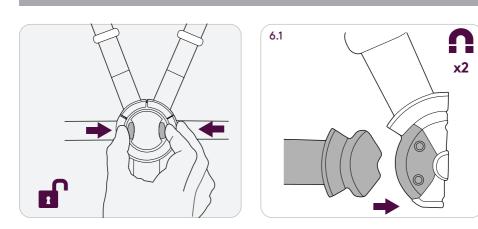


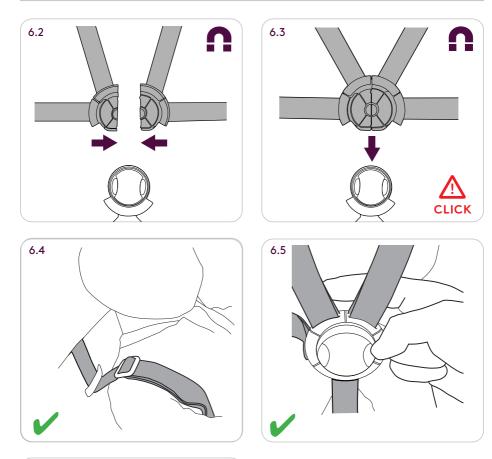


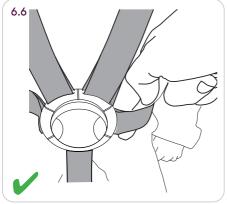






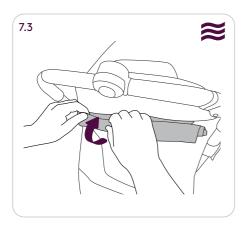


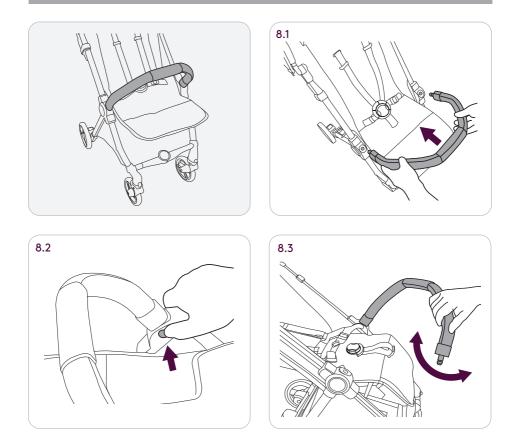


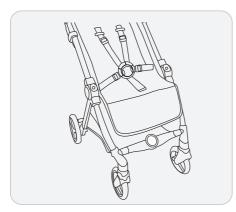


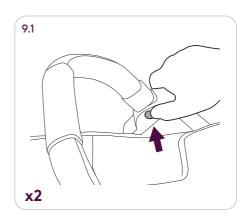


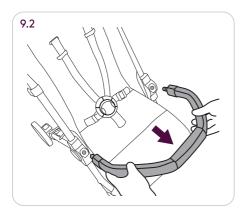


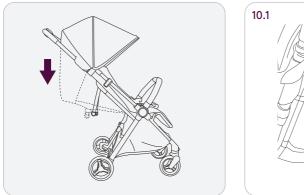


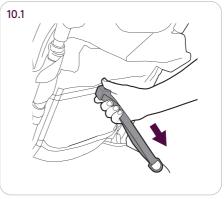




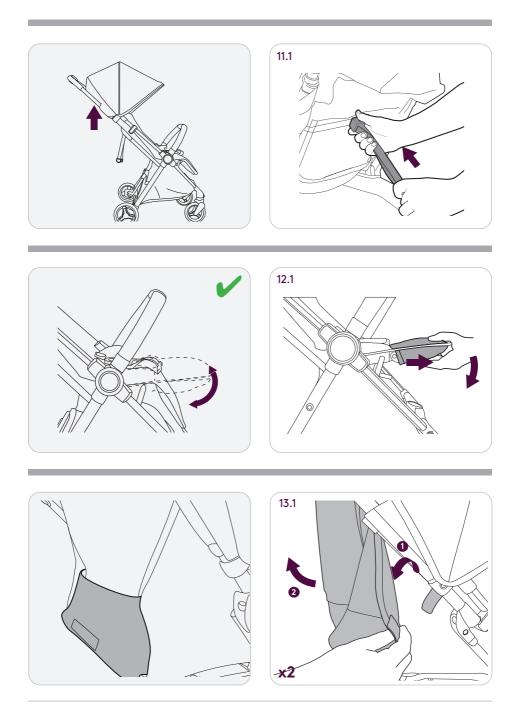


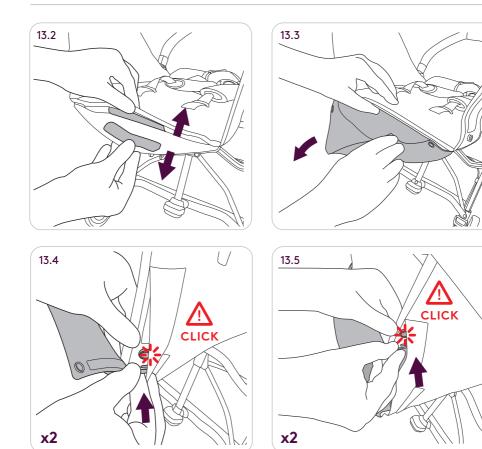


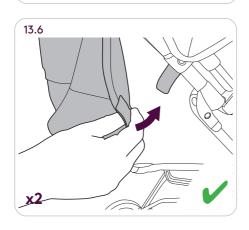


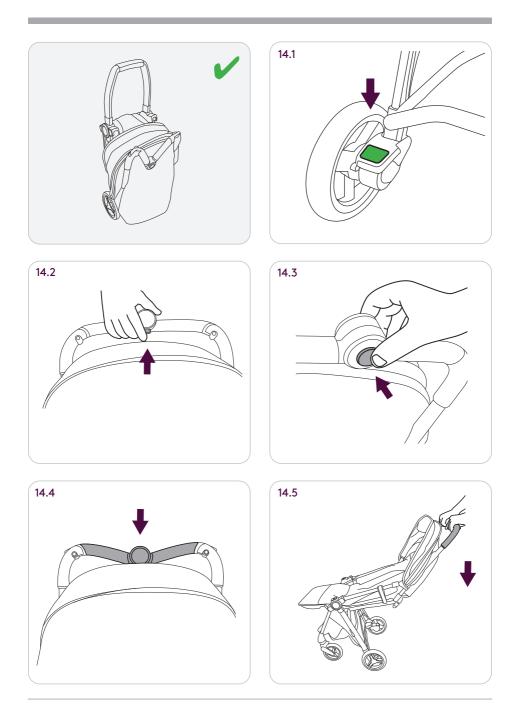


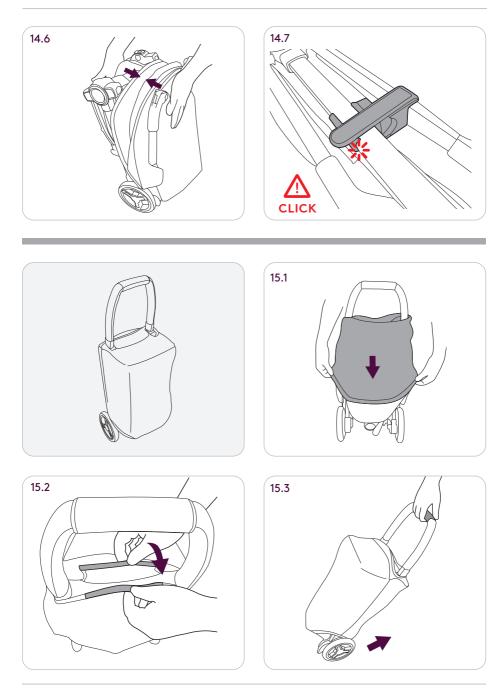
silvercrossbaby.com











#### These instructions are important.

Read these instructions before use and keep them for future reference. Your child's safety may be affected if you do not follow these instructions.

Your Jet stroller is a high quality Silver Cross product. It meets current safety standards and care and regular light maintenance will ensure its long service.

Check stroller for wear and tear including locking devices, brakes and lubricate moving parts regularly.

This stroller is suitable from birth up to 15kg.

If somebody unfamiliar is using your Jet stroller, always ensure that they read these instructions carefully so that they understand how the product works best.

The Jet stroller is designed and tested to be used with a range of car seats. For a list of compatible car seats, please visit our website: **silvercross.com.au** 

#### Safety Notes

The Jet stroller is a high quality Silver Cross product.

It complies with AS/NZS 2088:2013 and with correct use and maintenance will give good service. If, however, you should have any problems with the pushchair, please contact your Silver Cross retailer who will take appropriate action.

A tether strap has been provided.

# 

USE THIS STRAP TO STOP THE PRAM/STROLLER ROLLING AWAY

#### 

CARE SHOULD BE TAKEN IF THE PRAM/STROLLER IS USED ON STAIRS OR ESCALATORS

# 

DO NOT USE THE STROLLER SEAT WITH ANY OTHER PRAM/ STROLLER

#### 

READ ALL INSTRUCTIONS BEFORE USE.

### 

THE SAFETY OF YOUR CHILD IS YOUR RESPONSIBILITY.

#### 

ALWAYS APPLY THE PARKING BRAKE WHEN YOU ARE STANDING STILL.

### 

ALWAYS APPLY THE PARKING BRAKE WHEN PLACING AND REMOVING THE CHILD.

#### 

BEFORE MAKING ANY ADJUSTMENTS TO THE CHASSIS, ENSURE THE PARKING BRAKE IS ENGAGED.

THE BUMPER BAR MUST BE SECURELY CONNECTED AT BOTH SIDES AT ALL TIMES WHEN IN USE. THE SAFETY OF YOUR CHILD IS YOUR RESPONSIBILITY.

### 

ENSURE ALL LOCKING DEVICES ARE ENGAGED BEFORE USE.

# 

DO NOT LIFT THE STROLLER VIA THE BUMPER BAR WHILST A CHILD IS IN PLACE. THE BUMPER BAR IS NOT A CARRY HANDLE.

### 

ALWAYS USE THE CROTCH STRAP IN COMBINATION WITH THE WAIST STRAP.

#### 

WINTER/SUMMER CLOTHING CAN MAKE A DIFFERENCE TO THE SIZE OF YOUR CHILD.

# 

USE THIS HARNESS AT ALL TIMES.

#### **WARNING** NEVER LEAVE THE HARNESS BUCKLED WHEN NOT FITTED TO A CHILD IN THE PRAM/STROLLER BECAUSE THE HARNESS CAN FORM LOOPS WHICH MAY POSE A STRANGULATION HAZARD.

# 

BEFORE YOU USE THE STROLLER THE HARNESS MUST BE ADJUSTED TO SUIT THE SIZE OF YOUR CHILD. ALWAYS USE THE HARNESS.

# 

THE HANDLE AND THE BOTTOM SHOULD BE INSPECTED REGULARLY FOR SIGNS OF DAMAGE AND WEAR.

# 

DUE CARE SHOULD BE TAKEN WHEN FOLDING AND UNFOLDING THE FRAME. PLEASE ENSURE FOLDING MECHANISMS ARE KEPT CLEAR TO AVOID POSSIBLE FINGER ENTRAPMENTS OR INJURIES TO PARTS OF THE BODY.

# 

TO AVOID POSSIBLE INJURY OR DAMAGE, ALWAYS ENSURE THE FOLD LOCK HAS BEEN ENGAGED BEFORE LIFTING AND CARRYING THE FRAME.

CARRY THE FOLDED FRAME USING THE BUMPER BAR.

# 

TO AVOID INJURY OR DEATH ALWAYS APPLY THE BRAKES WHENEVER THE PRAM/ STROLLER IS STATIONARY.

- DO NOT LEAVE CHILDREN UNATTENDED
- SECURE THE CHILD IN HARNESS AT ALL TIMES
- DO NOT CARRY EXTRA CHILDREN OR BAGS ON THIS PRAM/STROLLER
- MAKE SURE CHILDREN ARE CLEAR OF ANY MOVING PARTS IF YOU ADJUST THE PRAM/ STROLLER

NEVER LEAVE YOUR CHILD UNATTENDED.

#### 

ENSURE THAT ALL THE LOCKING DEVICES ARE ENGAGED BEFORE USE.

# 

TO AVOID INJURY, ENSURE THAT YOUR CHILD IS KEPT AWAY WHEN FOLDING AND UNFOLDING THIS PRODUCT.

### 

DO NOT LET YOUR CHILD PLAY WITH THIS PRODUCT.

### 

ALWAYS USE THE RESTRAINT SYSTEM.

### 

DO NOT CARRY MORE THAN ONE CHILD IN THIS STROLLER.

# 

THIS PRODUCT IS NOT SUITABLE FOR RUNNING OR SKATING.

# 

BE AWARE OF THE RISK OF OPEN FIRES, GAS FIRES ETC. IN THE NEAR VICINITY OF THE STROLLER.

# 

THIS VEHICLE IS DESIGNED FOR USE ON FLAT OR GENTLY SLOPING SURFACES AND MAY BE **UNSTABLE ON HIGHER SLOPING** SURFACES, USER SHOULD BE AWARE OF THE POSSIBILITY OF THE VEHICLE TIPPING OVER. ANY LOAD ATTACHED TO THE HANDLE AND/OR BACKREST AND/OR SIDES OF THE VEHICLE WILL AFFECT THE STABILITY OF THE VEHICLE. A CHILDS SAFETY IS YOUR RESPONSIBILITY. ANY LOAD ATTACHED TO THE HANDLE AND/OR BACKREST AND/OR SIDES OF THE VEHICLE WILL AFFECT STABILITY OF THE **VEHICLE. A BABY'S SAFETY IS** YOUR RESPONSIBILITY.

# 

ONLY REPLACEMENT PARTS AND ACCESSORIES APPROVED BY SILVER CROSS SHOULD BE USED.

MAXIMUM CAPACITY FOR BASKET: 1KG.

#### Care and maintenance

Chassis - Always check your stroller for signs of wear. Regularly lubricate all moving parts. Check for freedom of movement of all locking devices. Polish metal work with a clean, dry cloth.

Dirt and dust within moving mechanisms may be rinsed away with clean water. Do not soak or submerge.

Fabric items - Please refer to the washcare instructions on each individual item's washcare label.

Seat Unit - To clean, sponge area with warm soapy water. Rinse well with clean water to avoid staining. Allow to dry naturally, away from direct heat and strong sunlight.

Never machine wash, tumble dry, iron or bleach any of the fabric items or seat unit. A certain degree of fading may occur over time through everyday use.

Please read these instructions carefully before using your new Silver Cross product and keep for future reference.

NOTES



Premium Brands Pty Ltd, 10 Capital Court, Braeside Victoria 3195, Australia