
Family Size Potato Chip Quilt





Family Size Potato Chip Quilt

Materials:



1 Vegas strip set (20 - 6 1/2" x WOF strips)

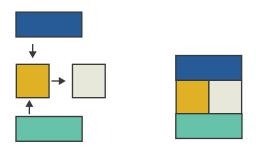
Cut each strip into (3) 61/2" x 12 1/2" strips for a total of 60.

Binding: 1/2 yard Backing: 3 3/4 yard

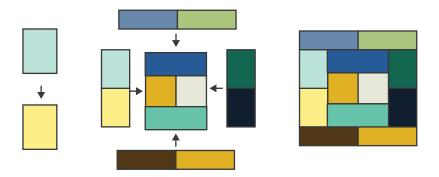
Sewing Instructions:

For this quilt you will begin in the center and build outwards, adding strips to frame each round.

Begin with 2 strips and sew them together lengthwise. Take 2 more strips and add them to the top and bottom of this block unit.



Sew 4 sets of 2 strips together along the short ends, to frame around the current unit.



Continue adding strips together to fit around the unit according to the diagram.

5 l		52		53		54		55	
41	33		34		35		36		46
	25	l	9 2		0	2	29		40
42	47	13	9		10		10	49	17
	00	12	5 3		3	7	16	20	47
43	26			١,		′	j	30	10
		14		1	2		17	01	48
44	27		6	4		8		31	40
	00	15	11		12		18	20	49
45	28	22		23		24		32	
	37		38		39		40		50
56		57		58		59		60	