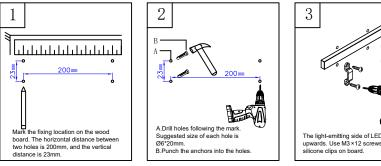


LED Strip Installation Instructions

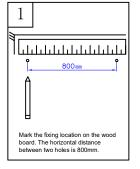
Please read the instructions carefully before installation.

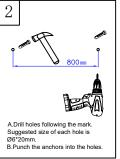
Silicone Clip Installation



The light-emitting side of LED strip faces upwards. Use M3 ×12 screws to fix the

Square Aluminum Channel Installation

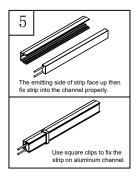







Drill each ø3.5mm hole in the middle of the channel accordingly.







Wiring Instruction:

