

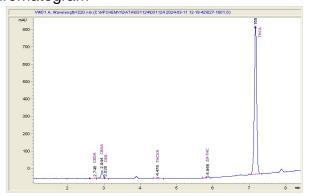
Sample 596-031124-087

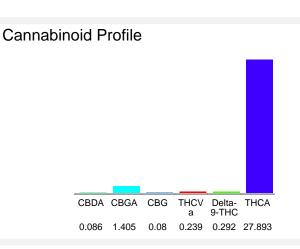
Gushmintz

Sample Submitted: 03-11-2024; Report Date: 03-12-2024

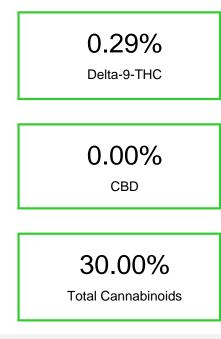
Gushmintz

Chromatogram





Cannabinoid Profile by HPLC



Cannabinoid % wt mg/g CBDA 0.086 0.86 CBGA 1.405 14.05 CBG 0.08 0.8 THCVa 2.39 0.239 Delta-9-THC 0.292 2.92 THCA 27.89 278.93 **Total Cannabinoids** 30.00 300.0 247.54 **Calculated Total THC** 24.75 **Calculated CBD Yield** 0.75 0.08 Calculated Total THC = Delta-9-THC + 0.877 * THCA Calculated Maximum CBD Yield = CBD + 0.877 * CBDA

Marin Analytics, LLC 250 Bel Marin Keys Blvd, Suite D4 Novato, CA 94949

833-321-TEST / info@marinanalytics.com

Mike Clemmons Lab Manager

This sample has been tested by Marin Analytics, LLC using valid testing methodologies and a quality system. Values reported relate only to the sample tested. Marin Analytics, LLC makes no claims as to the efficacy, safety, or other risks associated with any detected or non-detected levels of any compounds reported herein. This Certificate shall not be reproduced except in full without the written approval of Marin Analytics, LLC. Copyright 2023 Marin Analytics, LLC All Rights Reserved.