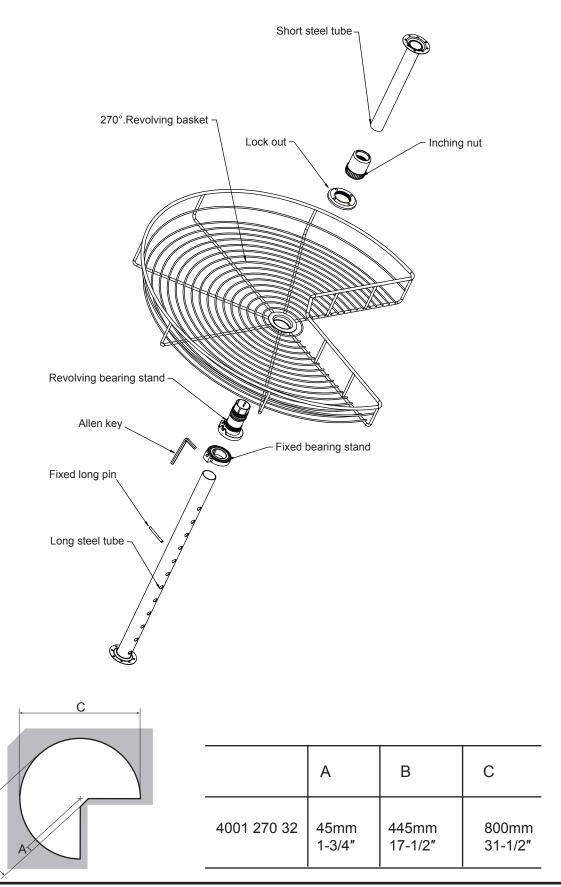
4001 270 32 Base Corner Lazy Susan INSTALLATION GUIDE

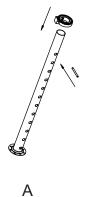
В

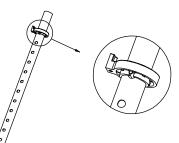
DOWELL



4001 270 32 Base Corner Lazy Susan INSTALLATION GUIDE

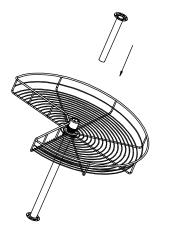
DOWELL

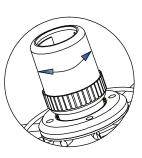




А

Fit in according to the sequence of the A, insert long pin into the hole of long steel tube to fix bearing stand position.

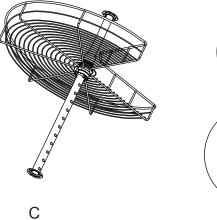




В

Put basket on it, then plug into short steel tube, lock it and tight with inching nut.

В





С

You can use an Allen key to adjust screw to make rotation strength and play a role of balance.