




Porsche Macan Slider installation

- -6x Small L bolts (cut 2 1" off)
- -2x M12 nutserts large
- -2x M12x30 Hex bolts
- -2x M12 washers
- Remove both left and right underbody plastic covers. You will not reuse these.
- Installation hardware pack you will see Special L bolts along with paper circles. You will install the paper over the stud to keep the L bolt from falling into the frame.















Insert the L bolt into the pockets of the front and rear.



Front seen with the large nutsert installed. Also, L-bolt installed on the right side.












Nutsert tool not included but can be purchased on our website to make installation simple. Otherwise, it is a M12 nutsert tool.













Install serrated nuts on the L bolts with the slider in place.








Once L-Bolts are inserted and the nutsert is installed. You can install the sliders. The nutsert will receive the 1 M12 bolt and other spots will get the Flanged serrated nuts.









IF YOU HAVE ANY QUESTIONS, COMMENTS, OR CONCERNS RELATED TO YOUR PRODUCT
PLEASE CONTACT US!