

## **SPINDLE BED - WITHOUT SLATS**

CODE	DESCRIPTION	
51251	OAK SPINDLE BED - WITHOUT SLATS 90/200/97	



# Ethnicraft

# 51251 OAK SPINDLE BED - WITHOUT SLATS ASSEMBLY INSTRUCTIONS FOR BED INSTALLATION



#### **NOTE**



- CAREFULLY OPEN THE CARTON,
- REMOVE CONTENTS AND LAY OUT ON CARPET OR THE PACKAGING CARTON BOX OR OTHER PROTECTIVE SURFACE TO AVOID DAMAGE.
- CHECK PACKAGE CONTENTS TO ASSURE ALL THE NECESSARY HARDWARE AND PARTS ARE RECEIVED UNDAMAGED.
- DO NOT USE DAMAGE OR DEFECTIVE PARTS/HARDWARE.
- CONTACT ETHNICRAFT FOR ANY MISSING PART AND /OR HARDWARE.



- READ THE ASSEMBLY INSTRUCTION BEFORE INSTALLATION AND CAREFULLY FOLLOW THE INSTRUCTION GIVEN.
- SEEK THE ADVICE OF A PROFESSIONAL IF YOU ARE NOT FAMILIAR WITH THESE INSTALLATIONS OR HAVE ANY DOUBTS ABOUT THE SAFETY OF THIS INSTALLATION.

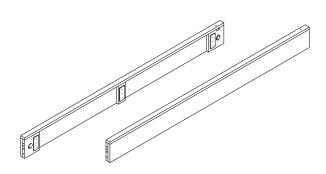


IT IS ADVISABLE TO DO THIS ASSEMBLY WITH MINIMUM OF 2 PERSONS.



### (C) FOOTBOARD 1piece

CODE	DESCRIPTION		
P4950	FOOTBOARD		



#### D SIDE RAIL 1set (left & right)

CODE	DESCRIPTION
P4827	SIDERAIL

#### **PARTS TO ASSEMBLE**



(A) HEADBOARD 1piece

CODE	DESCRIPTION	
P4949	HEADBOARD	



B BED HEAD 1piece

CODE	DESCRIPTION		
P4948	BED HEAD		



### 51251 OAK SPINDLE BED - WITHOUT SLATS ASSEMBLY INSTRUCTIONS FOR BED INSTALLATION



#### **HARDWARE ENCLOSED**

H3002	H2146	H2145	H0836	H2017
HALFMOON HARDWARE	NUT	SCREW	SCREW	JCBC SCREW
SET	M8	M6x70	M6x50	M6x6
(4set)	(4pcs)	(2pcs)	(2pcs)	(6pcs)
H0829	H0696	H2016	H0611	H0638
LONG NUT	WASHER	L BRACKET	DOWEL	DOWEL
M6	М6		Ø12x40 mm	Ø10x30 mm
(2pcs)	(2pcs)	(6pcs)	(12pcs)	(5pcs)

#### **TOOL ENCLOSED**



**TOOL** (Not included in packaged)



#### **SYMBOLS**





NUMBER OF PERSONS NEEDED



USE HAND



USE WRENCH TO TIGHTEN

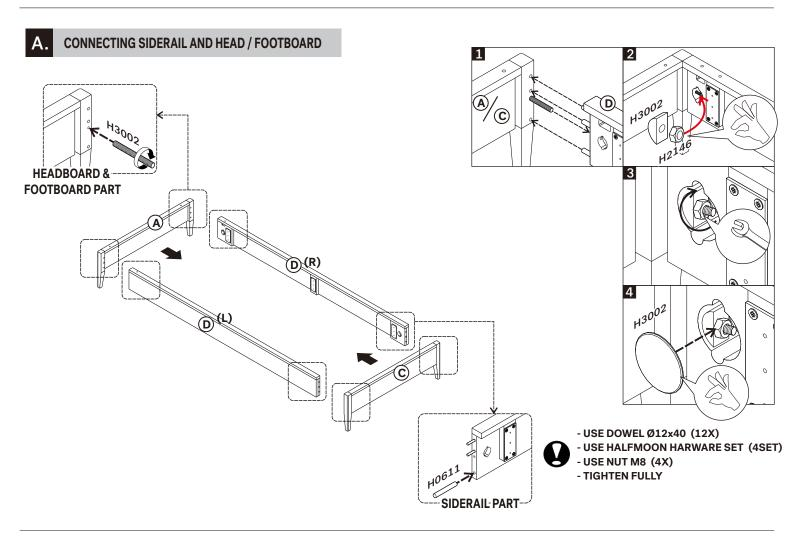


USE L KEY TO TIGHTEN

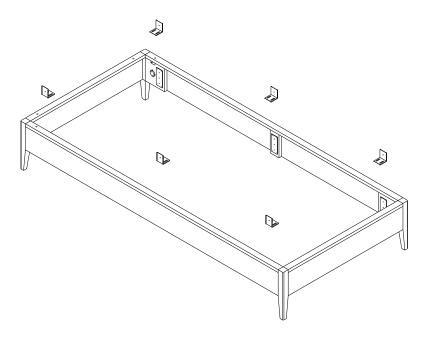
# Ethnicraft

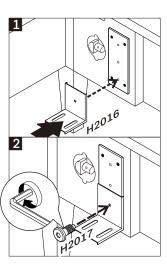
### 51251 OAK SPINDLE BED - WITHOUT SLATS ASSEMBLY INSTRUCTIONS FOR BED INSTALLATION





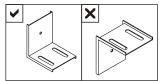
## B. INSTALLING L BRACKET







- USE L BRACKET (6X)
  - USE JCBC SCREW M6x6 (6X)
  - TIGHTEN FULLY ALL SCREWS

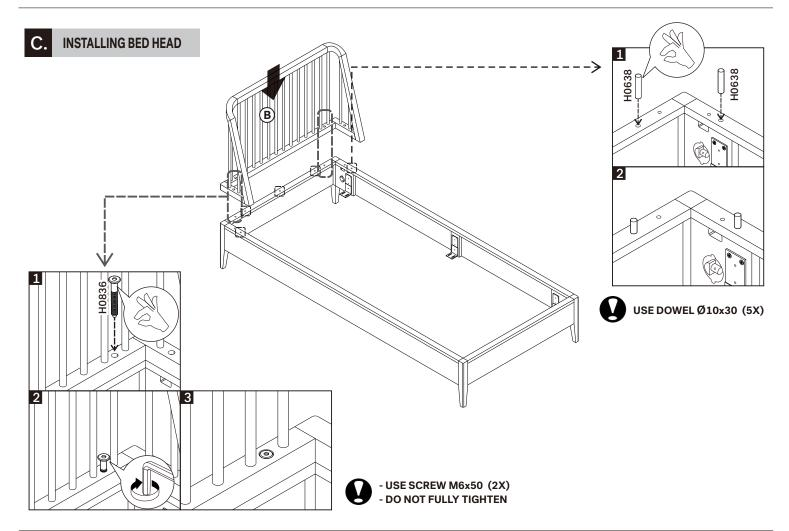




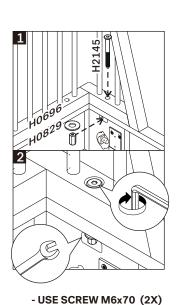
# Ethnicraft

# 51251 OAK SPINDLE BED - WITHOUT SLATS ASSEMBLY INSTRUCTIONS FOR BED INSTALLATION











- USE WASHER M6 (2X)
- USE LONG NUT M6 (2X)
- DO NOT FULLY TIGHTEN

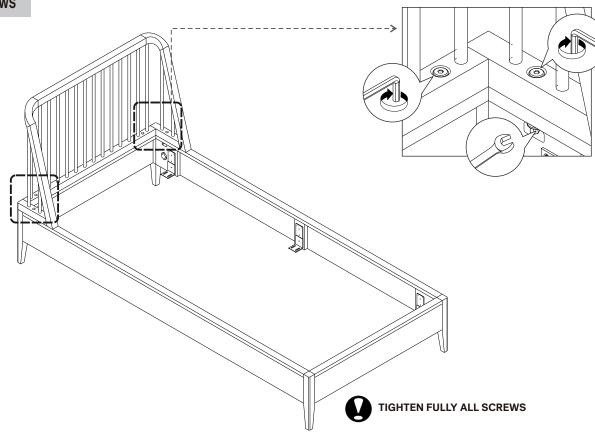


51251 OAK SPINDLE BED - WITHOUT SLATS ASSEMBLY INSTRUCTIONS FOR BED INSTALLATION



D.

**RE-TIGHTEN THE SCREWS** 





FINISH

