Ethnicraft

50015 - 50021 OAK TORSION DINING TABLE - SQUARE ASSEMBLY INSTRUCTION FOR TABLE INSTALLATION

HARDWARE ENCLOSED



JCBC SCREW M8x50 (3X)



JCBC SCREW M8x16 (9X)



METAL PLAT (SMALL) (1X)



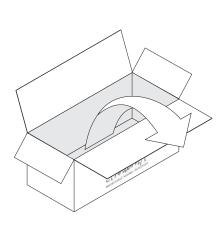
METAL PLATE (LARGE) (1X)



RUBBER PAD (6X)

TOOL



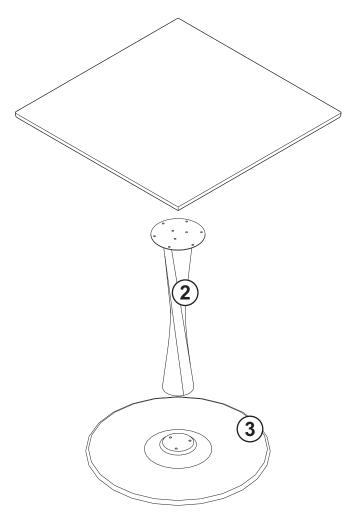


IN YOUR PACKAGE:

ASSEMBLY INSTRUCTION HARDWARES (AS LISTED ABOVE)

PARTS TO BE INSTALLED 1. TABLE TOP 1 pc 2. CENTER LEG 1 pc

3. LEG BASE 1pc



SYMBOLS



DIRECTION

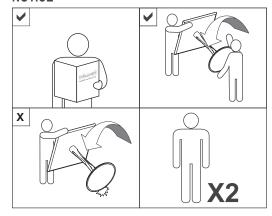


NUMBER OF PERSONS NEEDED



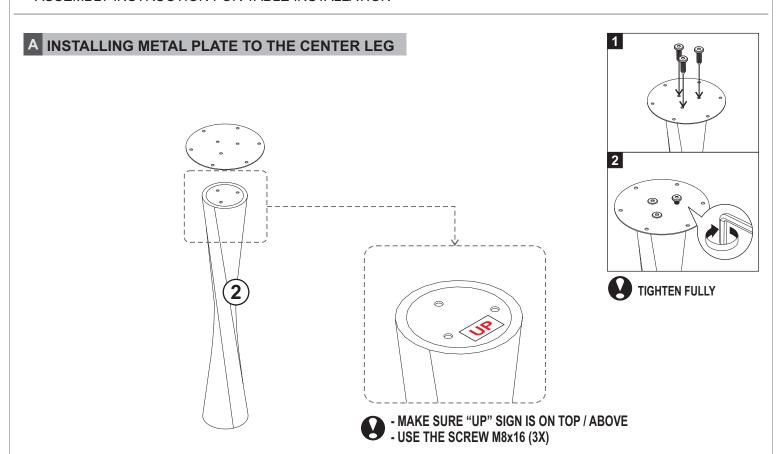
USE L KEY TO TIGHTEN

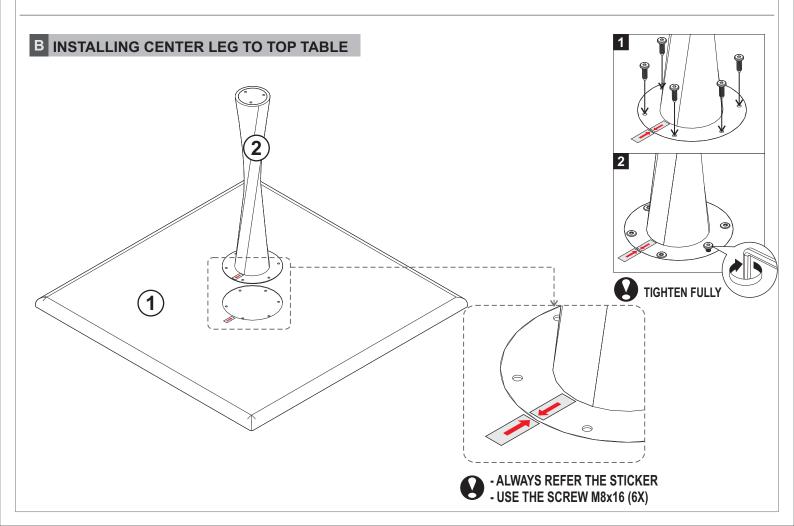
NOTICE



Ethnicraft

50015 - 50021 OAK TORSION DINING TABLE - SQUARE ASSEMBLY INSTRUCTION FOR TABLE INSTALLATION





Ethnicraft

50015 - 50021 OAK TORSION DINING TABLE - SQUARE ASSEMBLY INSTRUCTION FOR TABLE INSTALLATION

