

Tinkering Paws

BOARD GAME INSERTS




Click here for a

VIDEO

instruction

Bloodborne



Contents

- 1. 20 Miniature Boxes
- 2. 10 Card Boxes with 56 card dividers
- 3. 1 Token Box




Miniature Box #1:

- Loran Silverbeasts
- Church Giants
- Lost Childs of Antiquity

Miniature Box #2:

(this box is slightly bigger than Miniature Box #3)

- Huntsman's Minions
- Giant Lost Childs
- Large Huntsmen



Miniature Boxes #3 & #4


Miniature Box #3:

(this box is slightly smaller than Miniature Box #2)

- Kidnappers
- Mergo's Chief Attendants
- Mad Ones

Miniature Box #4:

- Snake Balls
- Gardens of Eyes




Miniature Boxes #5 & #6

Miniature Box #5:

- 5a. Hunting Dogs (one side looking up, other side looking down)
- 5b. Maneater Boars
- 5c. Father Gascoigne (Transf.), Martyr Logarius & Yharnam
- 5d. Gehrman & Father Gascoigne
- 5e. Queen Annalise & Beast-possessed Soul

Miniature Box #6:

- Church Servants
- Rabid Dogs
- Hunter Mobs
- Executioners



Miniature Box #7:

- Cramped Caskets
- Scholars


Miniature Box #8:

- Labyrinth Rats
- Scourge Beasts



Miniature Box #9

- Rom's Children
- Bloodlicker
- Nightmare Apostles
- Merciless Watchers



Miniature Boxes #10, #11 & #12

Miniature Box #10 – from left to right:

Brainsuckers, Snake Parasites, Winter Lanterns & Vileblood Knights

Miniature Box #11 – from left to right:

Mergo's Attendants, Castle Spirits, Bell Ringers, Scorpions, Cains Servants & Witches of Hemwick (in the slots on the back wall)

Miniature Box #12 – from left to right:

Grave Women, Keepers of the Old Lords, Beast Patients (male), Beast Patients (female), Small Celestial Emissary & Dolls



Miniature Boxes #13, #14 & #15

Miniature Box #13:

Hunters

Miniature Box #14:

Enemy Hunters

Miniature Box #15:

- Chests
- Lamps




Miniature Box #16


- Pthumerian Descendant
- Undead Giant
- Moon Presence
- Vicar Amelia



The remaining Miniature Boxes are placed within the Base Game Box. See the following pages on how the miniatures are stored in those boxes.



- 1. Shadows of Yharnam
- 2. Large Nightmare Apostle
- 3. Rom, the Vacuous Spider
- 4. The One Reborn



- 1. Blood-Starved Beast
- 2. Mergo's Wet Nurse
- 3. Ebrietas
- 4. Cleric Beast



- 1. Fluorescent Flower
- 2. Watchdog
- 3. Fluorescent Flower



Token Box

The Token Box stores all the tokens of the game. Place the tokens as shown.



Card Boxes

There is one card box for big cards, five for medium cards and four for small cards (which can be stacked on top of each other).

Depending on what expansions you own and if/which card sleeves you use, you will need different combinations of the available card boxes.



Take the Base Game Box and place Miniature Box #15 in the top left corner. Place a stack of map tiles next to it – it should have the same height as the box #15.



Place the remaining map tiles in a second stack.



Place Miniature Box #16 in the gap and the oversized map tile on top.



Place the Token Box in the lower left corner and the stack of big square map tiles in the lower right corner.



Place two even stacks of Trick Weapon Dashboards and on top of the map tiles.











Distribute the remaining components and rule books evenly on top.



Proceed with the Chalice Dungeon Box (or a box with a similar size); it will hold Miniature Boxes #1 - #9. Start with boxes #3, #7 & #8.



... and proceed with the remaining ones.



The Forsaken Cainhurst Castle Box (or a box with a similar size) will store the remaining Miniature Boxes and all Card Boxes.

Place Miniature Boxes #11 and #12 on the left side and #13 and #14 next to them.



Place Miniature Box #10 in the game box and the two bottom Card Boxes for small cards next to it.



Place both top Card Boxes for small cards on top of the other Card Boxes.



Add the Card Box for big cards and the smallest Card Box for medium cards to the box.



Add the remaining Card Boxes to the box.

For questions or feedback visit www.TinkeringPaws.de

Or write an email to info@tinkeringpaws.de